Conservation of Galliformes in the Greater Himalaya: is there a need for a higher-quality evidence-base?

Garima Gupta1, Matthew Grainger2, Jonathon C. Dunn3, Roy Sanderson1 and Philip J.K. McGowan1\*§

1School of Natural and Environmental Sciences, Agriculture Building, King's Road, Newcastle upon Tyne NE1 7RU

2Norwegian Institute for Nature Research, Trondheim, Sør-Trøndelag, Norway

3Institute of Neuroscience, Henry Wellcome Building, The Medical School, Framlington Place, Newcastle University,

Newcastle upon Tyne, NE2 4HH

\*Senior author

§Corresponding author. Email: philip.mcgowan@newcastle.ac.uk

1. Abstract

Globally biodiversity is at a heightened risk of extinction and we are losing species faster than any other time. It is important

to understand the threats that drive a species towards extinction in order to address those drivers. In this paper, we assess our

knowledge of the threats faced by 24 Himalayan Galliformes species by undertaking a review to identify threats reported in

the published literature and the supporting evidence that the threat is having an impact on the species population. Only 24

papers were deemed suitable to be included in the study. We found that biological resource use and agriculture and aquaculture

are the predominant threats to the Galliformes in the Greater Himalaya but the evidence available in the studies is quite poor

as only one paper quantified the impact on species. This study shows that major gaps exist in our understanding of threats to

species, and it is imperative to fill those gaps if we want to prevent species from going extinct.

Keywords: Conservation, Extinction, Galliformes, Himalaya, Literature Review, Pheasants, Threats

2. Introduction

There is increased political realisation of the societal impacts of deteriorating biodiversity (Griggs et al., 2013; IPBES 2019).

This is encapsulated in a variety of multilateral environmental agreements (MEAs), most notably the Convention of Biological

Diversity (CBD), and in the UN Sustainable Development Goals, and national policies and strategies. The two main factors

behind species extinction are continual growth in both human population and increase in per capita consumption (Pimm et al.,

2014; Guerry et al., 2015). These give rise to a variety of pressures that have direct consequences for species and the scale of

these pressures is increasingly understood.

1

Gupta, Garima; Grainger, Matthew; Dunn, Jonathon C.; Sanderson, Roy; McGowan, Philip J. K.. Conservation of Galliformes in the Greater Himalaya: is there a need for a higher-quality evidence-base?. Bird conservation international 2022 10.1017/S0959270921000514 cc-by-nc-nd

General patterns in the intensity and distribution of these pressures can be drawn from the IUCN Red List of Threatened Species. One of the most significant anthropogenic pressures is agricultural activity, with 62% (5407) of those species that have been assessed as threatened or near threatened affected by crop farming, livestock farming, timber plantation, and/or aquaculture (Maxwell *et al.*, 2016). Overexploitation of species for consumption by humans has been long considered to be a significant threat to many species (Fa *et al.*, 2003; Milner-Gulland & Bennett, 2003; Vié *et al.*, 2009; Wittemyer *et al.*, 2014). Some species may also be overexploited for non-subsistence purposes, such as trade or recreation and there are many high profiles cases, for example tigers (*Panthera tigris*), which are Endangered, and are hunted illegally because of the high commercial demand for its skin and bones. Often species are threatened by more than one threat, with the combined effects of overexploitation and agricultural activity having the greatest impacts on the biodiversity (Mace *et al.*, 2000; Peres, 2001). Together they are responsible for affecting 75% of all the species that have gone extinct since AD 1500 (Maxwell *et al.*, 2016).

Pressures on biodiversity may increase or decrease over time, and this may be over the short or long-term, and new pressures may emerge. As pressures change, the specific threats that they produce and negative impacts that they have on species, and indeed other elements of biodiversity, will also change. Therefore, to identify the most appropriate conservation measures in a given place and time, whether policy, legislation, management, or some other intervention, we do need to know that the conservation action will have a beneficial impact on species.

Aichi Biodiversity Target 12 states that 'by 2020, the extinction of known threatened species has been prevented and their conservation status, particularly of those most in decline, has been improved and sustained' (CBD, 2010). To reach this target we need to go beyond simply understanding species extinction risks, and knowledge of pressures and their scale, and move towards detailed understanding of how to mitigate threats so that species can recover. In other words, we need to deepen our assessments of pressure and the conservation status of species so that we know which threats have a documented impact on species' populations and where, so that, when they are reduced, they can result in population increases. In this paper, we explore what we know about threats to a group of 24 bird species, the Galliformes of the Himalaya.

Galliformes are important ecologically, economically, and culturally in the Himalaya and are one of the most threatened bird orders (McGowan & Fuller, 2006; Sathyakumar & Sivakumar, 2007) and yet, no study specifically examines all threats facing an entire taxonomic group within the Himalaya. Most studies to date have focussed on only a few species, and we need to be clear about the impact of a reported threat on the population of a species. To make optimal use of limited conservation resources, we need to know with as much certainty as possible what the threats are, where they occur, and whether there are any patterns in the type and spatio-temporal distribution of threats for Himalayan Galliformes. Given that are often limited it is important to balance the requirements for research into potential threats with those conservation actions that can be readily implemented. Information from multiple sources can then be integrated as part of a targeted response. A major challenge is that in general it is difficult to formally quantify the impact of a specific threat, for example as a result of ethical reasons, or simply because standard techniques available in other life sciences, such as randomised control trials, are not possible. This results in a greater reliance on subjective judgement that is widespread in the literature (e.g. Naeem Awan *et al.* (2014)).

There is a need to understand what is really known, rather than assumed, about the impacts of threats on species for which there is little extant information on their ecology, behaviour, or life-history. Where there is no firm information on how threats are affecting species and what is needed to address the threats, we need to structure our predictions logically and transparently (e.g. Grainger *et al.* (2018)). An objective approach must be taken to increase our understanding of threats to Galliformes where the quality of published evidence that a threat results in population decline is variable

In this paper, we seek to understand our knowledge of the threats facing Himalayan Galliformes. We do this by undertaking a literature search to identify the threats reported in the literature and the evidence supporting them.

#### 3. Methods

## 3.1 Assessing published knowledge of threats to Himalayan Galliformes

## 3.1.1 Search engine and search terms

Searches were undertaken on the Web of Science core collection and Google Scholar for research articles that included potential threats to Galliformes in the Himalaya. Search terms were selected to increase the possibility of obtaining relevant articles on all potential threats. The main aim of the literature search was to glean information on possible factors thought to cause declines in Galliformes in the Himalayan region, and what empirical evidence existed for these factors actually causing declines in species' populations. The term "Galliformes" tends to be used in keywords of papers, if not in the paper themselves, to describe the taxonomic group to which each species belongs.

Web of Science was searched for terms "TS = ((galliform\* OR pheasant OR partridge OR quail) AND threat\*)", "TS =((galliform\* OR pheasant OR partridge OR quail) AND Himalaya\*)" and "TS =((galliform\* OR pheasant OR partridge OR quail) AND Himalaya\* AND threat\*)" and "TS =((galliform\* OR pheasant OR partridge OR quail) AND Himalaya\* AND conserv\*)" and "TS =((galliform\* OR pheasant OR partridge OR quail) AND conserv\*)". Google Scholar was also searched for "threats to Galliformes in the Himalaya". Articles from "Proceedings of the 3<sup>rd</sup> International Galliformes Symposium, 2004" (Fuller and Browne, 2005), which was a CD-ROM and so the articles not easily indexed, were also screened.

Papers from Environmental Sciences/Ecology fields were searched for inclusion in the study since there was an overlap of research articles in other fields. These fields have been identified in the Web of Science database, but Google Scholar does not provide these fields to narrow down the search results. Searches were made across all years and the language search criterion was set to include papers in English. Even without using this language filter, we did not find any papers in the local languages of these five Himalayan countries and we are confident that we did not omit any relevant scientific research published in non-English journals.

### 3.1.2 Criteria for inclusion in study

All papers were screened based on titles and abstracts. The primary inclusion criteria were a) studies should only focus on Himalayan Galliformes species; b) papers should only be primary literature i.e. no reviews, unpublished reports, or action plans; c) studies should be within Himalayan region in India, Pakistan, China, Nepal and Bhutan. Articles that dealt with other species and were outside the Himalayan region were discarded.

## 3.2 Quality of threat reporting, and definitions used in classification of quality of documentation of threats

Papers included in the study were assigned to one of four categories according to the evidence that the paper provided for each threat that it reported. In theory it would have been better to have assigned different categories to each within a single paper to reflect the quality of evidence, but in practice there was insufficient information available to do this, hence the need to categories all species within a paper to the same threat level. The four categories were:

- a) Unsubstantiated Assertion: A study was categorised as 'unsubstantiated assertion' when a threat was reported as a probable factor in driving a species towards population decline but the threat had not been documented in the study site.
- **b)** Threat Documented: A study was allocated to this category when a threat had been documented but there was no evidence to show that the threat was causing a decline in species' numbers.
- c) Impact Inferred: A paper was categorised as 'impact inferred' if it showed that a threat did exist and then suggested that the threat has had an impact on a Galliformes species but did not provide evidence to show what that impact was in the paper.
- **d) Impact Documented**: A study was classified as 'impact documented' when there was direct evidence to show that the population had declined due to a reported threat.

To avoid any biases in categorising papers, two authors reviewed all papers separately and classified them to one of the four categories. 24 papers were reviewed by three authors. We assessed the proportion of agreement by calculating Cohen's Kappa with Psych package (Revelle 2019) in R version 3.6.1.

## 3.3 Threats reported to Himalayan Galliformes in published literature and their classification

Threats reported in research papers included in the study were identified and then classified based on Level 1 categories of the International Union for Conservation of Nature-Conservation Measures Partnerships unified Classification of Direct Threats (IUCN CMP, 2019) (see Supplementary Table 1). The Level 1 categories in the IUCN threat classification are: Biological Resource Use, Agriculture and Aquaculture, Natural System Modifications, Residential, Transportation and Service Corridors, Human Intrusion and Disturbance, Pollution and Others. The papers found during the literature survey were nearly all published before the Classification of Direct Threats was adopted and so they did not report threats using the terminology of the Level 1 categories of IUCN threat classification. The way that the papers reported each threat to a species made it straightforward to classify the threats in one of the Level 1 categories. See Supplementary Table 2 for the list of papers, and assignments, used in this research.

#### 4. Results

1

2

4.1 Assessing published knowledge of three	eats to Himalavan Galliformes
--	-------------------------------

- 3 The total number of papers identified by searching the Web of Science for "TS = ((galliform\* OR pheasant OR partridge OR
- 4 quail) AND threat\*)" were 181 results. Similarly "TS = ((galliform\* OR pheasant OR partridge OR quail) AND Himalaya\*)"
- 5 and "TS =((galliform\* OR pheasant OR partridge OR quail) AND Himalaya\* AND threat\*)" and "TS =((galliform\* OR
- 6 pheasant OR partridge OR quail) AND Himalaya\* AND conserv\*)" and "TS =((galliform\* OR pheasant OR partridge OR
- quail) AND conserv\*)" returned 36, nine, 22, and 620 results respectively. Google Scholar returned 667 results when the term
- 8 "threats to Galliformes in the Himalaya" was used. Duplicate papers that were returned from different database searches were
- 9 eliminated. Another two papers were included from "Proceedings of the 3rd International Galliformes Symposium 2004"
- 10 (Fuller and Browne, 2005). (See Figure 1 for detail).
- 11 The searches returned a total of 1,535 unique references of which only 22 (1.4%) met the inclusion criteria and were
- 12 consequently included in the study. Approximately 97% (1,491) references were excluded as they did not fit the inclusion
- 13 criteria and were, for example based on lab-based genetic and molecular studies, which has no relevance to the current study.
- Rest 22 references (1.6%) were found duplicate and hence were discarded from the study.

# 15 4.2 Quality of threat reported

- 16 Papers were assessed for the quality of threat reporting and of the 24 studies identified, only one paper quantified the effect of
- 17 hunting on the population of the Himalayan Galliformes (see Figure 2). Sixteen papers (64%) included in the study reported
- 18 threats based on unsubstantiated assertion. The number of papers classified under threat documented and impact inferred are
- four and three respectively. There was a high agreement between all reviewers in classifying the papers (Cohen's Kappa =
- 20 0.83, 95% CI 0.63-0.83).

21

### 4.3 Threats reported to the Himalayan Galliformes

- 22 Eleven papers reported more than one threat to the Galliformes in the Greater Himalaya, which meant that there were 35
- reported threats in 24 papers (see Figure 3).
- Sixteen papers reported Biological Resource Use as a potential threat to Himalayan Galliformes (see Figure 3). Of these 16
- 25 papers, only one paper documented Biological Resource Use as an impact, whilst most of them were unsubstantiated
- 26 assertions. Agriculture and Aquaculture was reported in 13 papers, out of which one was classified under threat inferred and
- 27 rest all were unsubstantiated assertions. Development activities such as hydroelectric dams categorised under Natural System
- Modification were also reported as a threat to the Himalayan Galliformes.

## 29 5. Discussion

Effective conservation decision-making is challenging because our knowledge of the natural world is imperfect and the impact of our actions upon it are uncertain (Bolam et al., 2018). It is not easy to predict the impact of conservation actions on each species, and also a challenge to determine where and how to act to ensure maximum long-term conservation benefits (e.g. Grainger et al. (2018)). In this study, 'only' 24 papers from a total of 1,535 were found that reported threats to the Galliformes of the Greater Himalayan region. Sixteen papers had a threat reported but provided no firm evidence that it was operating in the area studied and only one paper had firm, documented evidence that a threat was having an impact on a population. Biological Resource Use and Agriculture & Aquaculture were reported as main pressures on Himalayan Galliformes. Despite being a highly threatened group of birds with 25% of the 308 Galliformes species threatened with extinction (McGowan, 2002; Grainger et al., 2018), the group remains understudied. This incomplete knowledge is reflected by only 24 papers documenting impacts of threats on a Galliformes species that are causing population declines. This suggests that there is a need for both field studies in the region to study human pressures on the species, and a change in the way studies examine and report threats and their impact on species. Galliformes, being an important source of protein, hunting, which is classified under Biological Resource Use (see Supplementary Table 1), was found to be the predominant threat reported with 16 papers stated hunting as a threat to Galliformes in the Greater Himalaya. Even though hunting and poaching is prohibited in many countries, many species are still hunted for their body parts and meat. Many tropical areas suffer from hunting that can have profound impacts on biodiversity, which can then have negative cascading effects on wider food webs and ecosystems (Milner-Gulland & Bennett, 2003; Bennett et al., 2007; Wright et al., 2007). Since hunting of wildlife is illegal in many countries, this might be one of the reasons behind lack of evidence on hunting in the Himalayan area. People might not be open about the prevalence of hunting in the region, as they might be afraid of being caught and penalised for their actions. Although, wildlife in Asia has been undergoing rapid declines in geographic range and population, there are relatively few studies that have documented the actual impact of hunting as a problem for a species (O'Brien et al., 2003; Steinmetz et al., 2006; Corlett, 2007). Thus, there is often not enough evidence to determine the significance of hunting in the decline of individual species. Of the 16 papers that reported hunting as a threat to the Galliformes in the Greater Himalaya, four papers had threat properly documented (see supplementary material Table 2). whilst others were based on unsubstantiated assertions. Other threats include habitat loss due to deforestation activities mainly for agriculture such as jhum cultivation (slash and burn). Thirteen papers reported Agriculture and Aquaculture, which includes threats from farming and ranching as a result of agricultural expansion (see Supplementary Table 1) as the second biggest threat to the Galliformes. Since the Greater Himalaya has the most extensive areas of glaciers and permafrost globally and is the source of nine large rivers, it is called 'the water tower of Asia' (Xu et al., 2009; Xu & Grumbine, 2014). This makes the Himalaya a potential source for production of hydroelectric energy resulting in deforestation and submergence of a huge area, with subsequent loss of species habitat.

30

31

32

33

34

35

36

37

38

39

40

41

42

43

44

45

46

47

48

49

50

51

52

53

54

55

56

57

58

59

There is therefore a need to understand threats to biodiversity, identify regions where risks occur and to quantify the rates of change in those threats, in order to ensure that conservation actions are appropriately targeted and be most effective to achieve long-term environmental goals (Geldmann *et al.*, 2015). We can achieve this by focusing research on threats in areas with high biodiversity and high human pressures whilst ensuring that the research is designed and reported to a high standard. But sometimes it is difficult to design a study that demonstrates that any threat has resulted in decline of a species and often there are multiple interacting threats in an area, which makes it difficult to identify which threat has been affecting the species' population most, in that scenario those threats need to be reported with a caveat that there is no strong evidence available to support their argument. In conclusion, this study has identified major gaps exists in our knowledge on the threats to species that can lead to extinction. It is imperative to fill these gaps if we want to halt the extinction of species and improve the status of the declining threatened species.

## Recommendations

- The way a threat is reported in any study needs to be supported by empirical evidence. Reporting studies only when a threat has been identified in the area and if the documented threat results in decline of a species population, will enable us to take conservation actions accordingly. Studies with lack of evidence., needs to be addressed with caution.
- Designing studies to directly assess threats rather than infer them from circumstantial evidence is important. This will be difficult, but there is a pressing need to design better observational studies (and pseudo-experimental designs), and better social-ecological studies to assess this directly. Studies on population parameters are needed, for example survival could be monitored through telemetry. We can use integrated population models that use data on populations, survival and reproduction and combine these to reconstruct population dynamics these simulations can then lead to inference about the influence of poaching on population persistence over time.
- Studies on specific species could be coordinated so that key components of the population parameters are assessed by different researchers and then combined into a single integrated population model. For example, IUCN Species Survival Commission Galliformes Specialist Group (<a href="https://www.iucn.org/commissions/ssc-groups/birds/galliforme">https://www.iucn.org/commissions/ssc-groups/birds/galliforme</a>) can coordinate this for the Himalayan Galliformes.

- **Author contributions:** Study design and data collection: GG, MG, JCD, PJKM; data analysis: all authors; and writing and revision: all authors.
- **Acknowledgements** This research received no specific grant from any funding agency, or commercial or not-for-profit sectors.
- 91 Conflicts of interest: None.

92 Ethical standards: This research abided by the Bird Conservation International guidelines on ethical standards. 93 References 94 Bennett, E.L., Blencowe, E., Brandon, K., Brown, D., Burn, R.W., Cowlishaw, G. et al. (2007) Hunting for consensus: 95 reconciling bushmeat harvest, conservation, and development policy in West and Central Africa. Conservation Biology, 21, 96 884-887. 97 98 Bennett, E. L. & Robinson, J. G. (2000). Hunting of wildlife in tropical forests: Implications for biodiversity and forest peoples. 99 Washington D.C: International Bank for Reconstruction/The World Bank. 100 101 Bolam, F.C., Grainger, M.J., Mengersen, K.L., Stewart, G.B., Sutherland, W.J., Runge, M.C. et al. (2018) Using the Value of 102 Information to improve conservation decision making. Biological Reviews, 94, 629-647. 103 104 CBD (Convention On Biological Diversity) (2010). COP 10 Decision X/2 Strategic Plan for Biodiversity 2011-2020. 105 Convention Biological Diversity Conference of the Parties Decision. on 106 https://www.cbd.int/decision/cop/?id=12268 [accessed September 2019]. 107 108 Corlett, R.T. (2007) The impact of hunting on the mammalian fauna of tropical Asian forests. Biotropica, 39, 292-303. 109 110 Fa, J.E., Currie, D. & Meeuwig, J. (2003) Bushmeat and food security in the Congo Basin: linkages between wildlife and 111 people's future. Environmental Conservation, 30, 71-78. 112 113 Fuller, R.A. & Browne, S.J. (2005) Galliformes 2004. Proceedings of the 3rd International Galliformes Symposium, World 114 Pheasant Association, Fordingbridge, UK. 115 Geldmann, J., Coad, L., Barnes, M., Craigie, I.D., Hockings, M., Knights, K. et al. (2015) Changes in protected area 116 117 management effectiveness over time: A global analysis. Biological Conservation, 191, 692-699. 118 119 Grainger, M.J., Garson, P.J., Browne, S.J., McGowan, P.J. & Savini, T. (2018) Conservation status of Phasianidae in Southeast 120 Asia. Biological Conservation, 220, 60-66. 121 122 Griggs, D., Stafford-Smith, M., Gaffney, O., Rockström, J., Öhman, M.C., Shyamsundar, P. et al. (2013) Policy: Sustainable 123 development goals for people and planet. Nature, 495, 305. 124

125	Guerry, A.D., Polasky, S., Lubchenco, J., Chaplin-Kramer, R., Daily, G.C., Griffin, R. et al. (2015) Natural capital and
126	ecosystem services informing decisions: From promise to practice. Proceedings of the National Academy of Sciences, 112,
127	7348-7355.
128	
129	IPBES (2019): Global assessment report on biodiversity and ecosystem services of the Intergovernmental Science-Policy
130	Platform on Biodiversity and Ecosystem Services. E. S. Brondizio, J. Settele, S. Díaz, and H. T. Ngo (editors). IPBES
131	secretariat, Bonn, Germany.
132	
133	IUCN (2019) The IUCN Red List of Threatened Species, Version 2019-1. https://www.iucnredlist.org [accessed October 2019].
134	
135	IUCN-CMP (The International Union for Conservation of Nature and The Conservation Measures Partnership) (2019) IUCN
136	- CMP Unified Classification of Direct Threats, version 3.2. [Online]. https://www.iucnredlist.org/resources/threat-
137	classification-scheme [accessed October 2019].
138	
139	Liberati, A., Altman, D., Tetzlaff, J., Mulrow, C., Gøtzsche, P., Ioannidis, J. et al. (2009) The PRISMA statement for reporting
140	systematic and meta-analyses of studies that evaluate interventions: explanation and elaboration. <i>PLoS Medicine</i> , 6,1-28.
141	Mace, G.M., Balmford, A., Boitani, L., Cowlishaw, G., Dobson, A., Faith, D. et al. (2000) It's time to work together and stop
142	duplicating conservation efforts. Nature, 405, 393.
143	
144	Maxwell, S.L., Fuller, R.A., Brooks, T.M. & Watson, J.E. (2016) Biodiversity: The ravages of guns, nets and bulldozers.
145	Nature News, 536,143.
146	
147	McGowan, P. (2002) The conservation implications of the hunting of Galliformes and the collection of their eggs. Links
148	between biodiversity conservation, livelihood and food security: the sustainable use of wild species for meat. Gland,
149	Switzerland and Cambridge, UK: IUCN, 85-93.
150	
151	McGowan, P. & Fuller, R. (2006) S11-1 Is the current protected area system adequate to support viable populations of forest
152	Galliformes in eastern Asia? Acta Zoologica Sinica, 52, 196-198.
153	
154	Milner-Gulland, E.J. & Bennett, E.L. (2003) Wild meat: the bigger picture. Trends in Ecology & Evolution, 18, 351-357.
155	
156	Naeem Awan, M., Ali, H., & Charles Lee, D. (2014). Population survey and conservation assessment of the globally threatened
157	cheer pheasant (Catreus wallichi) in Jhelum Valley, Azad Kashmir, Pakistan. Dong wu xue yan jiu = Zoological
158	research, 35(4), 338–345.

159	
160	O'Brien, T.G., Kinnaird, M.F. & Wibisono, H.T. (2003) Crouching tigers, hidden prey: Sumatran tiger and prey populations
161	in a tropical forest landscape. Animal Conservation, 6, 131-139.
162	
163	Peres, C.A. (2001) Synergistic effects of subsistence hunting and habitat fragmentation on Amazonian forest vertebrates.
164	Conservation Biology, 15,1490-1505.
165	
166	Pimm, S.L., Jenkins, C.N., Abell, R., Brooks, T.M., Gittleman, J.L., Joppa, L.N. et al. 2014 The biodiversity of species and
167	their rates of extinction, distribution, and protection. Science, 344, 1246752.
168	
169	Revelle, W. (2019) psych: Procedures for Personality and Psychological Research, Northwestern University, Evanston,
170	Illinois, USA, https://CRAN.R project.org/package=psych Version = 1.9.12.
171	Sathyakumar, S. & Kaul, R. (2007) Pheasants. Galliformes of India. ENVIS Bulletin: Wildlife and Protected Areas, 10, 41.
172	
173	Steinmetz, R., Chutipong, W. & Seuaturien, N. (2006) Collaborating to conserve large mammals in Southeast Asia.
174	Conservation Biology, 20,1391-1401.
175	
176	Vié, JC., Hilton-Taylor, C. & Stuart, S.N. (2009) Wildlife in a changing world: an analysis of the 2008 IUCN Red List of
177	threatened species. IUCN, Lynx Edicions, Gland, Switzerland.
178	
179	Wittemyer, G., Northrup, J.M., Blanc, J., Douglas-Hamilton, I., Omondi, P. & Burnham, K.P. (2014) Illegal killing for ivory
180	drives global decline in African elephants. Proceedings of the National Academy of Sciences, 111, 13117-13121.
181	
182	Wright, S.J., Stoner, K.E., Beckman, N., Corlett, R.T., Dirzo, R., Muller-Landau, H.C. et al. (2007) The plight of large animals
183	in tropical forests and the consequences for plant regeneration. <i>Biotropica</i> , 39, 289-291.
184	
185	Xu, J. & Grumbine, R.E. (2014) Building ecosystem resilience for climate change adaptation in the Asian highlands. Wiley
186	Interdisciplinary Reviews: Climate Change, 5, 709-718.
187	
188	Xu, J., Grumbine, R.E., Shrestha, A., Eriksson, M., Yang, X., Wang, Y.U.N. et al. (2009) The melting Himalayas: cascading
189	effects of climate change on water, biodiversity, and livelihoods. <i>Conservation Biology</i> , 23, 520-530.

# 190 Figures




Figure 1: PRISMA flow diagram of literature search, based on Liberati et al. (2009).

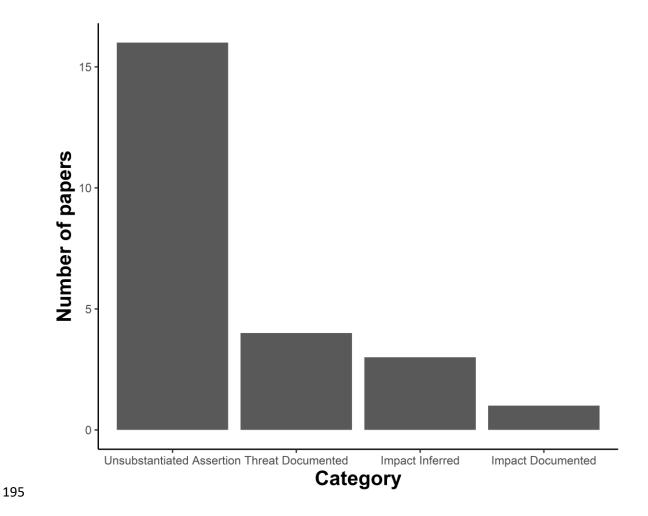


Figure 2. Nature of the evidence reporting threats to 24 Galliforms in the Greater Himalaya in 24 studies in the peer reviewed literature.

196

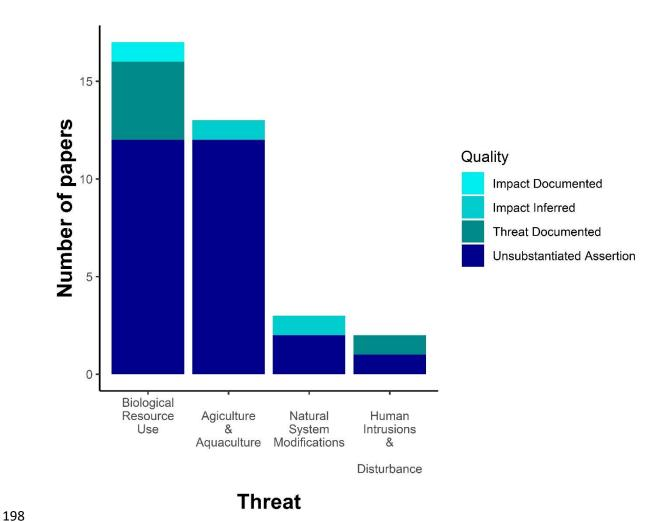


Figure 3. Different types of threats reported in research papers included in the study and the quality of documentation of threats.