# 1 Attitudes towards returning wolves (Canis lupus) in Germany: Exposure,

# 2 information sources and trust matter.

- 3
- Ugo Arbieu<sup>a\*</sup>, Marion Mehring<sup>a,b</sup>, Nils Bunnefeld<sup>c</sup>, Petra Kaczensky<sup>d,e</sup>, Ilka Reinhardt<sup>f,g</sup>,
  Hermann Ansorge<sup>h,i</sup>, Katrin Böhning-Gaese<sup>a,g</sup>, Jenny A. Glikman<sup>j</sup>, Gesa Kluth<sup>f</sup>, Carsten
  Nowak<sup>k</sup>, Thomas Müller<sup>a,g</sup>

7

- <sup>8</sup> <sup>a</sup>Senckenberg Biodiversity and Climate Research Centre, Senckenberganlage 25, 60325, Frankfurt am Main, Germany.
- 9 <sup>b</sup>Institute for Social-Ecological Research, Hamburger Allee 45, 60486 Frankfurt am Main, Germany.
- 10 <sup>c</sup>Biological and Environmental Sciences, Faculty of Natural Sciences, University of Stirling, Stirling, FK9 4LA, UK.
- <sup>11</sup> <sup>d</sup>Norwegian Institute for Nature Research, PO Box 5685 Torgard, NO-7485 Trondheim, Norway.
- 12 <sup>e</sup>Research Institute of Wildlife Ecology, University of Veterinary Medicine, Savoyenstrasse 1, 1160 Vienna, Austria.
- 13 <sup>f</sup>Lupus Institute for Wolf Monitoring and Research, Dorfaue 9, 02979 Spreewitz, Germany.
- 14 <sup>g</sup>Department of Biological Sciences, Goethe University, Max-von-Laue-Strasse 9, 60438 Frankfurt am Main, Germany.
- 15 <sup>h</sup>Senckenberg Museum of Natural History Görlitz, 02826 Görlitz, Germany.
- 16 <sup>i</sup>International Institute Zittau, Technische Universität Dresden, Markt 23, 02763 Zittau, Germany.
- 17 <sup>j</sup>Community Engagement, San Diego Zoo Institute for Conservation Research, San Diego, United States of America.
- 18 <sup>k</sup>Senckenberg Research Institute and Natural History Museum Frankfurt, Clamecystraße 12, 63571 Gelnhausen, Germany.
- 19
- 20 \* corresponding author: <u>ugo.arbieu@senckenberg.de</u>

### 22 ABSTRACT

23 Understanding how exposure and information affect public attitudes towards returning large 24 carnivores in Europe is critical for human-carnivore coexistence, especially for developing 25 efficient and de-escalating communication strategies. The ongoing recolonization of wolves 26 (Canis lupus) in Germany provides a unique opportunity to test the role of different 27 information sources and trust on people's attitudes towards wolves. We conducted a phone 28 survey (n=1250) and compared country-wide attitudes towards wolves with attitudes in a 29 specific region where wolves initially recolonized and have been present since 2000. In 30 particular, we investigate the relationship between information sources, trust and people's 31 attitudes while accounting for factors like knowledge, exposure and socio-cultural 32 determinants of respondents. We found significant differences in attitudes and knowledge about wolves as well as in the use and frequency of information sources between the two 33 34 population samples. Higher knowledge, information from books and films, science-based information, and higher trust in information sources related positively with positive attitudes 35 36 towards wolves. Comparatively, information from press or TV news was associated with 37 more negative attitudes. Providing science-based information to the public and building trust 38 in information is likely to be one measure, among others, to dampen extreme attitudes and 39 improve people's appreciation of costs and benefits of human-carnivore coexistence. 40 Management of conflictual situations emerging from large carnivore recolonization in Europe 41 and beyond should consider incorporating assessments of people's use of and trust in 42 information in addition to existing tools to pave new ways for constructive human-carnivore 43 coexistence.

## 44 **KEYWORDS**:

45 Attitudes, Human-wildlife coexistence, Large carnivores, Media, Science communication,

46 Social survey.

47

#### 48 INTRODUCTION

49 Large carnivores are currently recolonizing parts of their former ranges in Europe, benefiting from stronger protection (Trouwborst 2010) and effective policy (Linnell et al. 2001; 50 51 Chapron et al. 2014; Mech 2017). The lack of remote areas where large carnivores could 52 thrive without human interactions in European human-dominated landscapes results in 53 carnivores and people sharing the same landscapes (Chapron et al. 2014; Mech 2017). 54 Coexistence between carnivores and humans can be challenging because of perceived or real 55 threats carnivores pose to human property or safety (Johansson & Frank 2016; Eklund et al. 56 2017). Thus, investigating people's attitudes towards large carnivores is necessary for 57 human-carnivore coexistence. Attitudes are composed of cognitive (i.e. personal beliefs, 58 opinions, values) and affective components (i.e. emotional states or traits) that can be 59 influenced by a variety of different factors (Glikman et al. 2012; Bruskotter & Wilson, 2013). 60 The extent to which people are exposed to and informed about carnivores can affect both 61 cognitive and affective components of people's attitudes and the potential for human-62 carnivore coexistence. Attitudes can ultimately translate into specific behaviour such as 63 supportive, tolerant or intolerant behaviours (Bruskotter et al. 2013). For instance, people 64 exposed to increasing carnivore populations (Majić et al. 2011) or living in closer proximity 65 to carnivores (Karlsson & Sjöström 2007) tend to have lower acceptance for these species. 66 Novel exposures to carnivores during their recolonization can result in higher damages to unprotected livestock, in higher competition with hunters for game species and trigger high 67 68 levels of uncertainty and fear, often receiving higher media attention and polarizing the 69 discussion (Bisi et al. 2007; Fernández-Gil et al. 2016). However, these novel exposures and 70 the underlying variations in people's experience and information sources have rarely been 71 studied in combination. With expanding carnivore populations in Europe, it is crucial to 72 investigate factors simultaneously influencing attitudes towards carnivores (Huber et al. 73 2009; Majić & Bath 2010; Carter & Linnell 2016).

The currently recolonizing wolf (*Canis lupus*) population in Germany offers a unique opportunity to expand understanding of the role of information sources and trust on attitudes towards recolonizing carnivores in human-dominated landscapes. Recolonization started in 2000 (Reinhardt et al. 2013) with a first reproduction event by a pair of wolves originating from Poland (Hindrikson et al. 2017). Only 17 years later, the presence of 60 packs has been confirmed in 7 Federal States throughout Germany (www.dbb-wolf.de). This rapid recolonization, also seen in other European countries like Sweden, France or Switzerland

81 (Chapron et al. 2014) creates a very dynamic human-carnivore system, where people living in 82 different regions experience varying levels of direct and indirect exposure to carnivore 83 populations and varying levels and sources of information. This situation provides a unique 84 setting to assess factors affecting societal acceptance within one country and newly colonized 85 areas (Behr et al. 2017). We focus here on the individual level as a means to assess societal 86 acceptance towards carnivores. Involving the broader public is a necessary first step to 87 develop a democratic and legitimate pathway towards coexistence with recolonizing 88 carnivores (López-Bao et al. 2017a, Redpath et al. 2017, Young et al. 2016b).

89 During recolonization, exposure to wolves, defined here as the extent to which one is 90 exposed to and has experience with wolves (Kansky & Knight 2014), can be characterized as 91 direct or indirect. As a direct consequence of their return, people may be more likely to 92 observe, encounter the animal or experience depredations (Eriksson et al. 2014). An indirect 93 consequence of their return is the change in the socio-cultural context: experiences lived by 94 one's relatives or increased media coverage (Houston et al. 2010; Fernández-Gil et al. 2016) 95 potentially affect people's perceived threat from carnivores. While direct exposures (i.e. 96 distance to carnivores) and knowledge are known to affect attitudes towards carnivores 97 (Glikman et al. 2012; Piédallu et al. 2016), to our knowledge, no study has assessed the 98 importance of different types of exposures, of information sources and the trust people have 99 in these information on attitudes towards recolonizing carnivores in a single framework.

100 Access to and trust in information is rarely addressed in attitude studies, although 101 information influences public opinion, beliefs and attitudes in multiple ways and in relation 102 to a wide range of topics (Happer et al. 2013; Young et al. 2016a). For example, a 103 communication experiment showed that acceptance of black bears in the United States 104 increased with exposure to positive framing of bear presence (Slagle et al. 2013). Information 105 can be conveyed by different media such as press or TV news, traditional or online media, 106 magazines or by different actors such as one's relatives, NGOs or zoos. People receive 107 information differently and their trust in an information source depends on the context 108 (Flanagin & Metzger 2000; Hesse et al. 2005). For instance, a phone survey in Milwaukee 109 showed that science media were more trusted than information from press or TV news 110 (Brewer & Ley 2013). Social media can spread accurate or misleading information very 111 quickly in times of crisis (Castillo et al. 2011; Westerman et al. 2014) and information 112 content can have important effects in the context of coexistence with carnivores (Fernández-113 Gil et al. 2016; Johansson et al. 2016). Communication and trust are fundamental for

decision-making in conservation (Addison et al. 2013) and the time is ripe for expanding
knowledge on how people's access to information and people's trust in different sources is
related to their attitudes towards carnivores.

117 We conducted a phone survey to investigate attitudes towards recolonizing wolves in Germany, and in a specific rural region with the longest coexistence with wolves in. This 118 119 specific region has experienced wolf presence and media coverage the longest and had 7 wolf 120 packs and one territorial pair at the time of the study (monitoring year 2015/2016, DBBW 121 2017). This region also hosts an independent wolf information centre dedicated to the 122 diffusion of wolf-related information to the public (http://www.wolf-sachsen.de/de/). In this 123 context, we expected to find notable differences in exposure to wolves and in use and access 124 to information between people from across Germany and those from the wolf region. Our 125 main objective was to understand how the combination of exposure, knowledge, information 126 sources and trust could influence attitudes towards recolonizing carnivores, while controlling 127 for socio-demographic factors (Kansky & Knight 2014; Dressel et al. 2015).

#### 128 METHODS

## 129 - Survey design

130 The survey targeted two population samples: one representative sample of the overall 131 German population (n=1,000, "Germany" hereafter) and one representative sample of the 132 specific region with the longest coexistence with wolves (n=250, Görlitz region in Saxony; 133 "wolf region" hereafter). The questionnaire included 51 questions divided into 5 sections, 134 designed to be comparable with previous attitude studies (Kansky & Knight 2014; Dressel et al. 2015) and to address the knowledge gaps we identified. These sections represent 135 136 respondents' i) knowledge on wolves (Section A), ii) information sources on wolves (Section 137 B), iii) exposure and experience with wolves (Section C), iv) attitudes towards wolves 138 (Section D) and v) socio-demographic characteristics (Section E) (Methods S1). The phone 139 survey addressed adults in both population samples.

# 140 - Factors potentially explaining attitudes towards wolves

We treated answers to questions of Sections A-B-C-E as potential predictors of attitudes (Table 1). We calculated the distance to the nearest wolf territory in ArcGIS (v. 10.3.1) as the distance between the respondents' place of residence (given by respondent's postal code) and the nearest wolf territory (monitoring year 2015/2016, DBBW 2017). We transformed the three questions related to personal exposure with wolves into binary categorical variables (have seen wolves in captivity or not – C1 –, outside Germany –C2 –, within Germany – C3)
to have sufficient sample size in each category for the multiple regression analysis (Table 1).
We defined three types of exposure, namely exposure as i) living in the wolf region, ii) the
distance to the nearest wolf territory, and iii) personal and relatives' experiences with wolves.

To understand respondents' use of information in the two different contexts of this study (whole Germany vs. wolf region), we performed Chi-squared tests of independence for level of information (question B1), source of information (question B2) and frequency of information (question B5), with the underlying assumption that a rejection of the null hypothesis would mean that the use and frequency of information is different in the two contexts.

We assessed collinearity among categorical predictors using the Cramer's V index of correlation (function "assocstats", package "vcd"), which is based on Chi-square tests for categorical data with more than 2 levels. Collinearity was not an issue among categorical variables (correlation values < 0.50, Table S1). We assessed collinearity among numeric variables using Pearson's coefficient (function "cor", package "stats") and collinearity was not an issue either (coefficients < 0.50, Table S2).

## 162 - Principal Component Analysis and response variable

To evaluate the internal consistency of the 17 answers relating to respondents' attitudes towards wolves (Section D except D4, related to distance), we calculated Cronbach's alpha (package "psych") (Behr et al. 2017, Zeller & Carmines 1980). The reliability was excellent (0.93), and we performed a Principal Component Analysis (PCA) to summarize the information on attitudes into principal components explaining most of the variance in the data and which are used as response variables in multiple linear regressions models (Piédallu et al. 2016; Behr et al. 2017).

# 170 - Multiple linear regression models

First, we specified a single model pooling all data to check for differences in respondents' attitudes between the wolf region and Germany. The model included all predictor variables in Table 1. We adopted a stepwise procedure for model selection (backward selection based on Akaike Information Criterion) because we postulated that each answer in the questionnaire could explain attitudes towards wolves. We detected significant differences in respondents' attitudes between the wolf region and Germany (Table 2); we therefore used two models to understand the determinants of attitudes in each population sample. We used the same model

- 178 selection procedure described above for the two separate models. All analyses were
- 179 performed using R and dedicated packages (v.3.3.2, R core Team 2016).

# 180 **RESULTS**

## 181 - Respondents' characteristics in the two population samples

We excluded 404 incomplete questionnaires and kept 846 questionnaires for analysis (176 in the wolf region and 670 in Germany, respectively) (see details in Methods S2). Respondents from the wolf region lived 10 times closer to regions of permanent wolf presence than the average across Germany (14 km away vs 138 km away respectively; t-test, p < 0.001).

186 Knowledge of wolves was significantly higher in the wolf region than in Germany (average

187 knowledge score of 4.3 vs 3.4 respectively; t-test, p < 0.001). Respondents' socio-

188 demographic characteristics are described in Table 3.

# 189 - Information on wolves in the two population samples

190 The main information source on wolves was the press or TV news (54.5% and 66.9% in wolf 191 region and Germany, respectively). Yet, respondents used different information sources in Germany and in the wolf region (Chi-squared test,  $\chi^2 = 95.57$ , p < 0.01), where in the latter 192 respondents mentioned the wolf information centre as an important source of information 193 (20.5%) (Fig. 1a). We also found significant differences in the self-reported level of 194 information ( $\gamma^2 = 86.34$ , p < 0.01) and the frequency of information ( $\gamma^2 = 63.15$ , p < 0.01), 195 196 both being higher in the wolf region than in Germany (Fig. 1b, c). We did not detect any 197 notable difference in respondents' trust in the different information sources (Fig. 1a).

#### 198 - Attitudes towards wolves in Germany

199 The variation in attitudes towards wolves could be described along two PCA components. 200 The first component (Fig. 2) was interpreted as "tolerance towards wolves" and described a 201 continuum of attitudes from negative feelings such as fear (questions D11 & D12) to positive 202 attitudes such as the respondents' opinion about wolves in general and in Germany in 203 particular (question D1 & D2); higher scores indicate more tolerance. The second component 204 was related to respondents' "desired population trend" as it was primarily associated with this 205 question (question D6) and the question on means of control in the survey (question D14) 206 (Fig. S1); higher scores indicate a wish for more wolves in Germany. Tolerance towards 207 wolves explained 52.9% of the variation across all answers on attitudes, while desired population trend explained 6.2% of the variation only. We thus kept only the tolerance 208 209 variable for further analysis.

- 210 In the regression model combining data from the wolf region and Germany, exposure as "distance to the next wolf territory" did not affect attitudes (excluded from model), 211 212 whereas exposure as "negative experiences" (e.g. a relative losing an animal after a wolf 213 attack) negatively affected attitudes (model coefficient  $\beta = -1.59$ , Table 2). More importantly, 214 exposure as "living in the wolf region" had an effect on attitudes: respondents from the wolf 215 region had more neutral attitudes towards wolves than in Germany, where attitudes were 216 mainly positive (Fig. 2, Table 2,  $\beta = -1.14$ ). Knowledge scores ( $\beta = 0.23$ ), information 217 provided in books and films or diffused on social networks, and trust in information sources 218  $(\beta = 0.25)$  had positive effects on attitudes towards wolves (Table 2).
- 219 Drivers of attitudes towards wolves in the two population samples

220 Direct individual exposure to wolves had a limited effect on attitudes and was not the most 221 important factor, as it did not have any effect in either of the two distinct models of attitudes 222 (excluded from both models), except wolves seen outside Germany in the German model ( $\beta$ 223 = 0.52). Exposure as distance to the next wolf territory was not significant in the wolf region model, although its effect on attitudes was the strongest ( $\beta = -3.18$ , p=0.17, Table 4) and 224 225 excluded from the Germany model. Negative experiences with wolf attacks (question C5) had a relatively strong negative effect on attitudes in both models ( $\beta = -1.34$  and  $\beta = -1.48$  in 226 227 wolf region and Germany respectively, Fig. 3). Interestingly, the factor "source of 228 information" was always on of the five most important factors affecting attitudes towards 229 wolves in the models selected by the AIC.

- In the wolf region model, attitudes were significantly related to information sources: respondents obtaining information from books and films ( $\beta = 1.86$ ) or from the wolf information centre ( $\beta = 1.23$ ) showed more positive attitudes towards wolves in comparison to press or TV news (Fig. 3, Table 4). Respondents with higher trust in information sources
- had more positive attitudes towards wolves ( $\beta = 0.97$ , Fig. 3).
- In the Germany model, people with higher knowledge about wolves ( $\beta = 0.25$ ), feeling well informed ( $\beta = 0.19$ ) and getting information from books and films ( $\beta = 0.66$ , Fig. 3, Table 4) were more tolerant towards wolves.
- 238

## 239 **DISCUSSION**

- 240 Respondents to the phone survey showed overall positive attitudes towards wolves
- 241 recolonizing Germany (Fig. 2). However, we found significant differences in attitudes,

knowledge, use and frequency of information between respondents from the wolf region and
those from across Germany. In particular, respondents' sources of information and trust in
these information sources were important factors affecting attitudes towards wolves.

## 245 - Longer indirect exposure leads to neutral attitudes

246 Our survey highlights the predominance of positive attitudes towards recolonizing wolves 247 in central Europe. This result is consistent with previous findings in Germany (Kaczensky 248 2006) and elsewhere in Europe, like Italy (Glikman et al. 2012) and Croatia (Majić & Bath 249 2010). We found that the attitudes towards wolves become more neutral in rural landscapes 250 with an increased duration of coexistence, a common trend in Europe (Dressel et al. 2015). 251 The finding that neutral, rather than negative attitudes dominate in the wolf-affected rural 252 population 17 years after wolf recolonization is particularly interesting for human-carnivore 253 coexistence. While overly negative or positive attitudes might reflect debate polarization and 254 human-human conflicts (Redpath et al. 2013; Jacobsen & Linnell 2016), neutral attitudes 255 might hint at a better understanding of carnivore ecology (Majić & Bath 2010) or a successful 256 process of building trust and conflict mitigation adapted over time (Young et al. 2016a).

257 Overall, our results show that a minority of people in Germany have direct experiences with wolves (10.9% of respondents claimed to have seen wolves in the wild in 258 259 Germany). Direct exposures (i.e. wolf observations or distance to wolves) did not have a 260 strong influence in our models. Attitudes towards carnivores are thus more likely to reflect 261 indirect rather than direct exposure to carnivores (Karlsson & Sjöström 2007). In our study, 262 respondents knowing someone who suffered from wolf depredation (i.e. indirect exposure) 263 tended to be less tolerant towards wolves (Fig. 3). Hence, indirect exposures and social 264 contexts play an important role in explaining risk perception and attitudes (Dickman 2010). 265 Our results thus concur with previous findings claiming that human-carnivore relationships 266 are dynamic and context-specific (Karlsson & Sjöström 2007; Piédallu et al. 2016), owing 267 among other factors to rural-urban differences, local history, trust and culture (Lescureux & Linnell 2013; Piédallu et al. 2016). 268

# 269 - Information sources shape attitudes towards carnivores

The socio-cultural contexts around human-carnivore coexistence can be diverse and defined by a wide range of political, cultural or economic factors (Lescureux & Linnell 2013), and one specific factor at stake is the access to and frequency of information. It is critical to understand the role of information because information on carnivores are often negatively 274 framed (Jürgens & Hackett 2017), which has been demonstrated to have greater influence on 275 people's attitudes than positive information in psychological, social and political studies 276 (Soroka 2006). Knowing which information sources are associated with attitudes is a 277 necessary preliminary step to understand the complexity of information reception and 278 processing (Metzger & Flanagin 2013). Our study is the first to quantify the role of 279 information sources in combination to other drivers of attitudes in the context of ongoing 280 carnivore recolonization in Europe. Few studies have assessed the importance of information 281 in shaping attitudes towards carnivores (Houston et al. 2010, Johansson et al. 2017), although 282 media coverage is thought to be an important component of human-carnivore coexistence 283 (Fernández-Gil et al. 2016). Recent publications in Europe and Northern America have 284 demonstrated that media coverage of wolf can drastically vary depending on management 285 (Killion et al. 2018) or local vs. national scales (Chandelier et al. 2018). Carnivores 286 recolonizing new areas are subject to higher attention from the media (Houston et al. 2010), 287 which can have strong impacts on public perception of carnivores.

288 We investigated the effects of different sources of information on attitudes, namely 289 press or TV news, books and films, social networks, discussions with relatives, NGOs, zoos 290 and wolf information centre. The analysis of the specific information conveyed by these 291 different sources was outside the scope of this study, but our results clearly hint at an 292 influence of information sources on attitudes, and further work is required to investigate the 293 impacts of specific sources and their content on people's emotions and beliefs. Beliefs are 294 expected to play an important role in determining people's attitudes and behaviour (Doll & 295 Ajzen,1992) and understanding how positive or negative beliefs are formed could be critical 296 in the context of human-wildlife interactions (Apps et al. 2015) and human-carnivore 297 coexistence in particular. One hypothesis is that one's beliefs is influenced by knowledge 298 (Guy et al. 2014) and that beliefs could therefore be directly or indirectly influenced by the 299 type of information provided by different media sources, over a certain period of time. In this 300 regard, our results show that people obtaining information from books and films were more 301 tolerant towards wolves than people getting their knowledge on wolves primarily from press 302 or TV news (Fig. 3). It may be that these respondents are less subject to peaks of publications 303 in the news following wolf return; alternatively, people with positive attitudes towards 304 wolves may be more prone to reading books and watching films reporting on carnivores, but 305 our survey cannot tease these effects apart.

306 Our results show that in the wolf region, respondents had higher knowledge, felt 307 better and more frequently informed, and used the wolf information centre as an important 308 information provider. Besides, respondents obtaining information from the wolf information 309 centre were more tolerant towards wolves (Fig. 3). The credibility and reliability of 310 information is particularly important in crisis periods (Westerman et al. 2014) and we 311 contend that such reliable information provider is fundamental in the context of carnivore 312 recolonization that are subject to higher media coverage (Fernández-Gil et al. 2016). More 313 generally, these findings have a broad resonance in contexts of human-carnivore coexistence 314 worldwide, and the establishment of information centres distributing independent (i.e. not 315 belonging to interest groups), science-based and reliable information on carnivore biology, 316 status and management in a regular and timely manner should be viewed as an effective tool, 317 among others like e.g. conflict prevention, damage compensation or participatory decision-318 making to facilitate human-carnivore coexistence in Europe and beyond.

- 319
- 320

### - Public trust in information sources improves tolerance towards carnivores

321 Trust in information sources was an important component of attitudes towards wolves (Table 322 2, Table 4). Evidence-based information is necessary for accurate decision-making in 323 conservation (Pullin et al. 2004; Sutherland et al. 2004; Cook et al. 2010) and is fundamental 324 for maintaining people's trust towards the information provided to them. Building trust 325 among stakeholders has proven a key element in resolving conservation conflicts (Young et 326 al. 2016a), successfully implementing damage compensation programs (López-Bao et al. 327 2017b) and reducing fear towards carnivores (Johansson et al. 2017). Our study confirms that 328 people who felt well informed and trusted their sources of information tended to be more 329 tolerant towards wolves.

330 Altogether, our findings highlight the importance of indirect exposure to carnivores 331 for people's attitudes, in the form of information sources that people decide to trust or not. 332 Our approach linking information, people's trust in information sources and their attitudes 333 could be extremely useful in contexts involving other carnivore species like bear (Ursus 334 arctos), lynx (Lynx lynx), and wolverine (Gulo gulo) in Europe or puma (Puma concolor), 335 leopard (Panthera pardus), lion (Panthera leo) or dingo (Canis dingo) elsewhere. In 336 particular, we recommend that managers in charge of carnivore management and education actively engage with media and other information providers to increase the quality and 337

338 reliability of information on large carnivore issues. For example, trans-disciplinary 339 engagement in the form of workshops has proven successful in addressing human-leopard 340 conflicts around the Sanjay Gandhi National Park in Mumbai (India) for example (Hathaway 341 et al. 2017). Clear objectives could be 1) to appoint local carnivore experts, designated by 342 legitimate authorities to engage with the media and verify the accuracy of information 343 pertaining to large carnivore-related facts; 2) to implement fast and adaptive information 344 release to counter the quick spread of disinformation from e.g. social media; 3) to encourage 345 information providers to include more diverse opinions to avoid so-called "one-sided" information and balance the prevalence of costs and benefits of carnivores. Thus, 346 347 management programs with the objective to develop human-carnivore coexistence should focus on building trust among different stakeholders, including society as a whole. In this 348 349 respect, one important step is to ensure the delivery of trusted science-based information on 350 costs and benefits of large carnivore conservation.

351

#### 352 **REFERENCES**

- Addison, P.F.E., Rumpff, L., Sana Bau, S., Carey, J.M., Chee, Y.E., Jarrad, F.C., Mcbride,
  M.F. & Burgman, M.A. (2013). Practical solutions for making models indispensable in
- 355 conservation decision-making. Divers. Distrib., 19, 490–502.
- Apps, K., Dimmock, K. & Lloyd, D. (2015). Scuba divers and the Greynurse Shark: Beliefs,
  knowledge, and behavior. Hum. Dimens. of Wildl., 20, 425–439.
- Behr, D.M., Ozgul, A. & Cozzi, G. (2017). Combining human acceptance and habitat
  suitability in a unified socio-ecological suitability model: a case study of the wolf in
  Switzerland. J. Appl. Ecol.
- Bisi, J., Kurki, S., Svensberg, M. & Liukkonen, T. (2007). Human dimensions of wolf (Canis
  lupus) conflicts in Finland. Eur. J. Wildl. Res., 53, 304–314.
- Brewer, P.R. & Ley, B.L. (2013). Whose science do you believe? Explaining trust in sources
  of scientific information about the environment. Sci. Commun., 35, 115–137.
- Bruskotter, J.T. & Wilson, R.S. (2013). Determining where the wild things will be: Using
  psychological theory to find tolerance for large carnivores. Conserv. Lett., 7, 158–165.
- 367 Carter, N.H. & Linnell, J.D.C. (2016). Co-adaptation is key to coexisting with large
  368 carnivores. Trends Ecol. Evol., 31, 575–578.
- Castillo, C., Mendoza, M. & Poblete, B. (2011). Information credibility on twitter. In: Proc.
  20th Int. Conf. on World Wide Web. ACM, New York, 675–684.
- 371 Chandelier, M., Steuckardt, A., Mathevet, R., Diwersy, S. & Gimenez, O. (2018). Content
  372 analysis of newspaper coverage of wolf recolonization in France using structural topic
  373 modeling. Biol. Conserv., 220, 254–261.
- 374 Chapron, G., Kaczensky, P., Linnell, J.D.C., Arx, M. von, Huber, D., Andrén, H., López-
- Bao, J.V., Adamec, M., Álvares, F., Anders, O., Balčiauskas, L., Balys, V., Bedő, P.,
- Bego, F., Blanco, J.C., Breitenmoser, U., Brøseth, H., Bufka, L., Bunikyte, R., Ciucci, P.,
- 377 Dutsov, A., Engleder, T., Fuxjäger, C., Groff, C., Holmala, K., Hoxha, B., Iliopoulos, Y.,
- 378 Ionescu, O., Jeremić, J., Jerina, K., Kluth, G., Knauer, F., Kojola, I., Kos, I., Krofel, M.,
- 379 Kubala, J., Kunovac, S., Kusak, J., Kutal, M., Liberg, O., Majić, A., Männil, P., Manz,
- 380 R., Marboutin, E., Marucco, F., Melovski, D., Mersini, K., Mertzanis, Y., Mysłajek,
- 381 R.W., Nowak, S., Odden, J., Ozolins, J., Palomero, G., Paunović, M., Persson, J.,
- 382 Potočnik, H., Quenette, P.-Y., Rauer, G., Reinhardt, I., Rigg, R., Ryser, A., Salvatori, V.,

- 383 Skrbinšek, T., Stojanov, A., Swenson, J.E., Szemethy, L., Trajçe, A., Tsingarska-Sedefcheva, E., Váňa, M., Veeroja, R., Wabakken, P., Wölfl, M., Wölfl, S., 384 385 Zimmermann, F., Zlatanova, D. & Boitani, L. (2014). Recovery of large carnivores in 386 Europe's modern human-dominated landscapes. Science, 346, 1517–1519. 387 Cook, C.N., Hockings, M. & Carter, R.B. (2010). Conservation in the dark? The information 388 used to support management decisions. Front. Ecol. Environ., 8, 181–186. 389 DBBW, Dokumentations- und Beratungsstelle des Bundes zum Thema Wolf (2017). Wölfe 390 in Deutschland. Statusbericht 2015/16. 28 pp. https://www.dbb-wolf.de/mehr/literatur-391 download/statusberichte 392 Dickman, A.J. (2010). Complexities of conflict: The importance of considering social factors 393 for effectively resolving human-wildlife conflict. Anim. Conserv., 13, 458–466. 394 Doll, J., Ajzen, I., 1992. Accessibility and stability of predictors in the theory of planned 395 behavior. J. Pers. Soc. Psychol. 63, 754-765. 396 Dressel, S., Sandström, C. & Ericsson, G. (2015). A meta-analysis of studies on attitudes 397 toward bears and wolves across Europe 1976-2012. Conserv. Biol., 29, 565-574. 398 Eklund, A., López-Bao, J.V., Tourani, M., Chapron, G. & Frank, J. (2017). Limited evidence 399 on the effectiveness of interventions to reduce livestock predation by large carnivores. 400 Sci. Rep., 7, 2097.
- 401 Eriksson, M., Sandström, C. & Ericsson, G. (2014). Direct experience and attitude change
  402 towards bears and wolves. Wildlife Biol., 21, 131–137.
- 403 Fernández-Gil, A., Naves, J., Ordiz, A., Quevedo, M., Revilla, E. & Delibes, M. (2016).
- 404 Conflict misleads large carnivore management and conservation: Brown bears and
  405 wolves in Spain. PLoS One, 11, e0151541.
- Flanagin, A.J. & Metzger, M.J. (2000). Perceptions of internet information credibility.
  Journal. Mass Commun. Q., 77, 515–540.
- Glikman, J.A., Vaske, J.J., Bath, A.J., Ciucci, P. & Boitani, L. (2012). Residents' support for
  wolf and bear conservation: the moderating influence of knowledge. Eur. J. Wildl. Res.,
  58, 295–302.
- 411 Guy, S., Kashima, Y., Walker, I., O'Neill, S. (2014). Investigating the effects of knowledge
- 412 and ideology on climate change beliefs. Eur. J. Soc. Psychol., 44, 421–429.

- 413 Hathaway, R.S., Bryant, S.E.M., Draheim, M.M., Vinod, P., Limaye, S. & Athreya, V.
- 414 (2017). From fear to understanding: Changes in media representations of leopard
- 415 incidences after media awareness workshops in Mumbai, India. Journal of Urban
  416 Ecology, 3, jux009.
- Happer, C., Philo, G. & Philo, G. (2013). The role of the media in the construction of public
  belief and social change. J. Soc. Polit. Psychol., 1, 321–336.
- 419 Hesse, B.W., Nelson, D.E., Kreps, G.L., Croyle, R.T., Arora, N.K., Rimer, B.K. &
- 420 Viswanath, K. (2005). Trust and sources of health information. Arch. Intern. Med., 165,
  421 2618–2624.
- 422 Hindrikson, M., Remm, J., Pilot, M., Godinho, R., Stronen, A.V., Baltrūnaité, L.,
- 423 Czarnomska, S.D., Leonard, J.A., Randi, E., Nowak, C., Åkesson, M., López-Bao, J.V.,
- 424 Álvares, F., Llaneza, L., Echegaray, J., Vilà, C., Ozolins, J., Rungis, D., Aspi, J., Paule,
- 425 L., Skrbinšek, T. & Saarma, U. (2017). Wolf population genetics in Europe: a
- 426 systematic review, meta-analysis and suggestions for conservation and management.
  427 Biol. Rev., 92, 1601–1629.
- Houston, M., Bruskotter, J. & Fan, D. (2010). Attitudes toward wolves in the United States
  and Canada: A content analysis of the print news media, 1999-2008. Hum. Dimens.
  Wildl., 15, 389–403.
- 431 Huber, D., Kusak, J., Majić-Skrbinšek, A., Majnarić, D. & Sindičić, M. (2009). A
- 432 multidimensional approach to managing the European brown bear in Croatia. Ursus, 19,
  433 22–32.
- Jacobsen, K.S. & Linnell, J.D.C. (2016). Perceptions of environmental justice and the
   conflict surrounding large carnivore management in Norway Implications for conflict
- 436 management. Biol. Conserv., 203, 197–206.
- Johansson, M., Ferreira, I.A., Støen, O.-G., Frank, J. & Flykt, A. (2016). Targeting human
  fear of large carnivores Many ideas but few known effects. Biol. Conserv., 201, 261–
  269.
- Johansson, M. & Frank, J. (2016). The impact of access to an ultrasonic scaring device on
  human fear of wolves. Wildlife Biol., 22, 29–36.

- Johansson, M., Frank, J., Støen, O.-G. & Flykt, A. (2017). An evaluation of information
  meetings as a tool for addressing fear of large carnivores. Soc. Nat. Resour., 30, 281–
  298.
- Jürgens, U.M. & Hackett, P.M.W. (2017). The big bad wolf: The formation of a stereotype.
  Ecopsychology, 9, 33–43.
- Kaczensky, P., Jerina, K., Jonozovič, M., Krofel, M., Skrbinšek, T., Rauer, G., Kos, I. &
  Gutleb, B. (2011). Illegal killings may hamper brown bear recovery in the Eastern Alps.
  Ursus, 22, 37–46.
- Kansky, R. & Knight, A.T. (2014). Key factors driving attitudes towards large mammals in
  conflict with humans. Biol. Conserv., 179, 93–105.
- 452 Karlsson, J. & Sjöström, M. (2007). Human attitudes towards wolves, a matter of distance.

453 Biol. Conserv., 137, 610–616.

- Killion, A., Melvin, T., Lindquist, E. & Carter, N.H. (2018). Tracking half-century of media
  reporting on gray wolves. Cons. Biol.
- 456 Lescureux, N. & Linnell, D.J.C. (2013). The effect of rapid social changes during post457 communist transition on perceptions of the human wolf relationships in Macedonia and
  458 Key et al. Destruction Destruction and the human wolf relationships in Macedonia and
- 458 Kyrgyzstan. Pastor. Res. Policy Pract., 3.
- Linnell, J., Swenson, J.E. & Andersen, R. (2001). Predators and people: conservation of large
  carnivores is possible at high human densities if management policy is favourable. Anim.
  Conserv., 4, 345–349.
- 462 López-Bao, J.V., Chapron, G. & Treves, A. (2017a). The Achilles heel of participatory
  463 conservation. Biol. Conserv., 212, 139–143.
- López-Bao, J. V, Frank, J., Svensson, L., Åkesson, M. & Langefors, Å. (2017b). Building
  public trust in compensation programs through accuracy assessments of damage
  verification protocols. Biol. Conserv., 213, 36–41.
- 467 Majić, A. & Bath, A.J. (2010). Changes in attitudes toward wolves in Croatia. Biol. Conserv.,
  468 143, 255–260.
- 469 Majić, A., Marino Taussig de Bodonia, A., Huber, duro & Bunnefeld, N. (2011). Dynamics
- 470 of public attitudes toward bears and the role of bear hunting in Croatia. Biol. Conserv.,
- 471 144, 3018–3027.

- 472 Mech, L.D. (2017). Where can wolves live and how can we live with them? Biol. Conserv.,
  473 210, 310–317.
- 474 Metzger, M.J. & Flanagin, A.J. (2013). Credibility and trust of information in online
  475 environments: The use of cognitive heuristics. J. Pragmat., 59, 210–220.
- 476 Piédallu, B., Quenette, P.Y., Mounet, C., Lescureux, N., Borelli-Massines, M., Dubarry, E.,
- 477 Camarra, J.J. & Gimenez, O. (2016). Spatial variation in public attitudes towards brown
  478 bears in the French Pyrénées. Biol. Conserv., 197, 90–97.
- 479 Pullin, A.S., Knight, T.M., Stone, D.A. & Charman, K. (2004). Do conservation managers
  480 use scientific evidence to support their decision-making? Biol. Conserv., 119, 245–252.
- 481 Redpath, S.M., Young, J., Evely, A., Adams, W.M., Sutherland, W.J., Whitehouse, A., Amar,
- 482 A., Lambert, R.A., Linnell, J.D.C., Watt, A. & Gutiérrez R.J. (2013). Understanding and
  483 managing conservation conflicts. Trends Ecol. Evol., 28, 100–109.
- Redpath, S.M., Linnell, J.D.C., Festa-Bianchet, M., Boitani, L., Bunnefeld, N., Dickman, A.,
  Gutiérrez, R.J., Irvine, R.J., Johansson, M., Majíc, A., McMahon, B.J., Pooley, S.,
- 486 Sandström, C., Sjölander-Lindqvist, A., Skogen, K., Swenson, J.E., Trouwborst, A.,
- 487 Young, J. & Milner-Gulland, E.J. (2017). Don't forget to look down collaborative

488 approaches to predator conservation. Biol. Rev., 92, 2157–2163.

- Reinhardt, I., Kluth, G., Nowak, S. & Mysłajek, R.W. (2013). A review of wolf management
  in Poland and Germany with recommendations for future transboundary collaboration.
  BfN-Skripten, 356, 1–115.
- 492 Slagle, K., Zajac, R., Bruskotter, J., Wilson, R. & Prange, S. (2013). Building tolerance for
  493 bears: A communications experiment. J. Wildl. Manage., 77, 863–869.
- 494 Soroka, S.N. (2006). Good news and bad news: Asymmetric responses to economic
  495 information. J. Polit., 68, 372–385.
- 496 Sutherland, W.J., Pullin, A.S., Dolman, P.M. & Knight, T.M. (2004). The need for evidence497 based conservation. TRENDS Ecol. Evol., 19, 305–308.
- 498 Trouwborst, A. (2010). Managing the carnivore comeback: International and EU species
- 499 protection law and the return of lynx, wolf and bear to Western Europe. J. Environ. Law,
- 500 22, 347–372.

- Westerman, D., Spence, P.R. & Van Der Heide, B. (2014). Social media as information
  source: Recency of updates and credibility of information. J. Comput. Commun., 19,
  171–183.
- Young, J.C., Searle, K., Butler, A., Simmons, P., Watt, A.D. & Jordan, A. (2016a). The role
  of trust in the resolution of conservation conflicts. Biol. Conserv., 195, 196–202.
- 506 Young, J.C., Thompson D.B.A., Moore, P., MacGugan, A., Watt, A. & Redpath, S.M.
- 507 (2016b). A conflict management tool for conservation agencies. J. Appl. Ecol., 53, 705–
  508 711.
- 509 Zeller, R. & Carmines, E. (1980). Measurement in social sciences: the link between theory
- 510 and data. Cambridge University Press, Chelsea, United Kingdom.
- 511

- 512 **Table 1.** Description of the variables used as potential predictors of respondents' attitudes
- 513 towards wolves in Germany, which correspond to answers on knowledge (Section A),
- 514 sources of information (Section B), exposure and experience with wolves (Section C) and
- 515 socio-demographic factors (Section E) in the questionnaire (see Supporting Information,
- 516 Methods S1).

Predictor variables	Description			
Knowledge score	<b>Numeric;</b> Aggregation of correct answers to 6 questions on "wolves in Germany":			
	- Wolves are back since 10-20 years			
	- There are 200-500 individuals wolves (Monitoring year 2015/2016)			
	<ul> <li>50 km or less accuracy in the distance between place of residence and nearest wolf pack</li> </ul>			
	<ul> <li>wolves recolonization is a natural process</li> </ul>			
	<ul> <li>wolves feed mainly on big game species</li> </ul>			
	- less than 20 persons killed since 1950			
B1 – Feels well informed on wolves	Numeric; Likert scale from 1 to 5			
B2 – Origin of knowledge	<b>Categorical;</b> Press or TV news (reference level); books & films; social networks; family & friends; NGO; zoo; regional wolf information office			
B3 – Most frequent source of info	<b>Categorical;</b> Press or TV news (reference level); books & films; social networks; family & friends; NGO; zoo; regional wolf information office			
B4 – Trust in the information sources	Numeric; Likert scale from 1 to 5			
B5 – Frequency of information	<b>Numeric;</b> Count from 1=never to 6=once a day			
C1 – Seen a wolf in captivity	<b>Binary;</b> 1=no; 2= yes			
C2 – Seen a wolf outside Germany	<b>Binary;</b> 1=no; 2= yes			
C3 – Seen a wolf within Germany	<b>Binary;</b> 1=no; 2= yes			

C4 – Lost an animal	<b>Binary;</b> 1=no; 2= yes		
C5 – Relative lost an animal	<b>Binary;</b> 1=no; 2= yes		
Pop_sample – which population sample respondents belong to	<b>Binary;</b> 1= Germany; 2=wolf region		
Dist_Wolf – distance to the nearest wolf territory	<b>Numeric;</b> Variable scaled (centred and standardized)		
E1 – Age categories	<b>Numeric;</b> Count from 1=18-29 years old to 5=more than 60 years old		
E2 – Gender	<b>Binary;</b> 1=male; 2=female		
E3 – Highest level of education	<b>Numerical;</b> Count from 1=still in high school to 11=University		
E4 – Time spent in nature	<b>Numerical;</b> Count from 1=never to 5=hours a day		
E5 – Wolves have the right to live in Germany	Numeric; Likert scale from 1 to 5		
E6 – Humans shape the environment to fit their needs	Numeric; Likert scale from 1 to 5		
E7 – Important to protect nature	Numeric; Likert scale from 1 to 5		
E8 – Hunter	<b>Binary;</b> 1=no; 2=yes		
E9 – Livestock owner	Binary; 1=no; 2=yes		
E10 – Dog owner	Binary; 1=no; 2=yes		
BLAND_Name – Name of the Federal State	Categorical; 16 German Federal states		
Pop_size – Local population size	Numeric; 1=less than 2.000 inhabitants; 2=2000-5000; 3=5000-20,000; 4=20,000- 50,000; 5=50,000-100,000; 6=100,000- 500,000;7=more than 500,000 inhabitants.		

519 **Table 2.** Results of a multiple linear regression of attitudes towards wolves in Germany

520 against predictors associated with exposure and experience with wolves, knowledge about

- 521 wolves, information sources and socio-demographic characteristics, after a stepwise model
- 522 selection (model combines both German and wolf region population samples). Coeff = model
- 523 estimate; se=standard error. Pop\_sample is a factor with German population sample as a
- 524 reference and wolf region population sample for comparison.

	Combi	Combined population samples			
		$(R^2-adj. = 0.31)$			
Variable	coeff (se)	t-value	e p-value		
Pop_sample	-1.14 (0.25)	-4.47	< 0.001***		
C5-lost animal	-1.59 (0.35)	-4.56	< 0.001***		
Knowledge score	0.23 (0.07)	3.14	< 0.01**		
B1-feel informed	0.15 (0.09)	1.80	0.07		
B2-information source					
- Books & films	0.92 (0.25)	3.62	< 0.001***		
- Social networks	1.06 (0.40)	2.66	< 0.01**		
B4-trust in information	0.25 (0.10)	2.55	0.01*		
E1-Age	-0.38 (0.07)	-5.32	< 0.001***		
E2-Gender	-0.98 (0.18)	-5.55	< 0.001***		
E5-animal rights	1.42 (0.21)	) 6.79 < 0.001***			
E6-exploit environment	-0.64 (0.08)	-7.86	< 0.001***		
E7-importance of protecting	0.62 (0.18)	3.48	< 0.001***		
E8-hunter	-1.72 (0.66)	-2.59	< 0.01**		
E9-livestock owner	-0.46 (0.31)	-1.48	0.14		
Pop_size	0.11 (0.06)	1.91	0.06		

525

- 527 **Table 3.** Socio-demographic characteristics of respondents from the wolf region (n=176) and
- 528 Germany (n=670) population samples. Age, Highest education level and Local population
- 529 size are averages for each population sample; Gender, Hunter and Livestock owner are
- 530 expressed as proportions of the population sample.
- 531

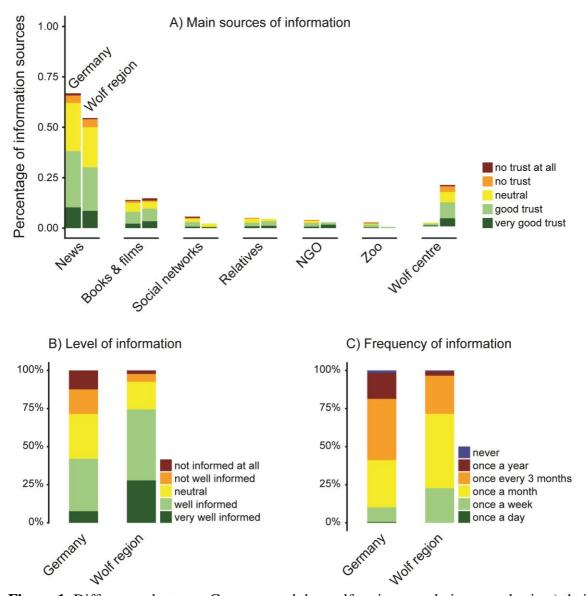
Socio-demographic characteristics	Germany	Wolf region		
Age	51.4	55.6		
Gender ratio -	40.1 / 50.0	44.0 / 55.1		
%Male / %Female	49.1 / 50.9	44.9 / 55.1		
Highest education level	6.9	7.1		
	Corresponds to "Abitur", diploma after 13 years of education	Corresponds to "Abitur", diploma after 13 years of education		
Local population size	5.5	4.2		
	Corresponds to 50.000 to 100.000 people	Corresponds to 20.000 to 50.000 people		
Hunter (% of population)	2.2	0.0		
Livestock owner (% of population)	7.5	15.3		

532

- 533 **Table 4.** Results of two multiple linear regression models (for German population and wolf
- region population) of attitudes towards wolves in Germany against predictors associated with
- 535 exposure and experience with wolves, knowledge about wolves, information sources, and
- 536 socio-demographic characteristics, after stepwise model selections. Coeff = model estimate;
- 537 se=standard error; X=variable not retained by the model selection procedure.

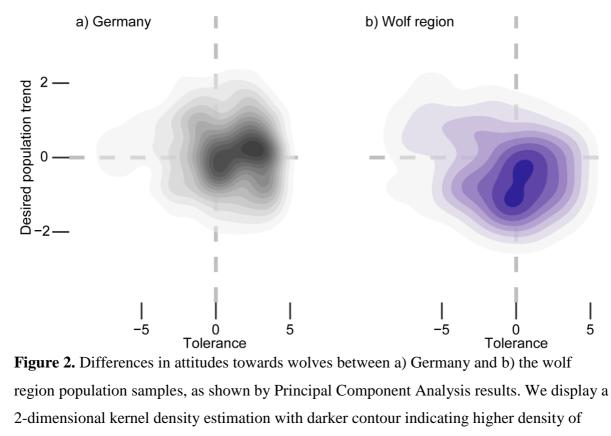
	Germany ( $\mathbb{R}^2$ -adj. = 0.29)			Wolf region ( $R^2$ -adj. = 0.35)		
	coeff (se)	t-value	p-value	coeff (se)	t-value	p-value
Distance to wolves	Х	Х	Х	-3.18 (2.28)	-1.39	0.17
C2-seen wolves out	0.52 (0.33)	1.59	0.11	Х	Х	Х
C5-lost animal	-1.48 (0.50)	-2.97	< 0.01**	-1.34 (0.52)	-2.58	0.01*
Knowledge score	0.25 (0.08)	3.05	< 0.01**	Х	Х	Х
B1-feel informed	0.19 (0.09)	2.19	0.03*	Х	Х	Х
B2-information source						
- Books & films	0.66 (0.28)	2.34	0.02*	1.86 (0.60)	3.10	< 0.01**
- Wolf information centre	_	-	-	1.23 (0.53)	2.35	0.02*
B4-trust in information	X	X	X	0.97 (0.22)	4.39	< 0.001***
E1-Age	-0.43 (0.08)	-5.58	< 0.001***	Х	Х	Х
E2-Gender	-0.79 (0.19)	-4.07	< 0.001***	-1.33 (0.42)	-3.20	< 0.01**
E3-Education	Х	Х	Х	-0.23 (0.08)	-2.68	< 0.01**
E4-time in nature	-0.24 (0.13)	-1.80	0.07	Х	Х	Х
E5-protect nature	1.43 (0.23)	6.31	< 0.001***	1.20 (0.51)	2.36	0.02*
E6-exploit environment	-0.62 (0.09)	-6.99	< 0.001***	-0.81 (0.20)	-4.07	< 0.001***
E7-importance of						
protecting nature	0.63 (0.19)	3.24	< 0.01**	Х	Х	Х
E8-hunter	-1.74 (0.66)	-2.63	< 0.01**	Х	Х	Х
E9-livestock owner	-0.65 (0.38)	-1.72	0.09	Х	Х	Х
E10-dog owner	0.42 (0.23)	1.80	0.07	Х	Х	Х
Pop_size	0.16 (0.08)	2.03	0.04*	Х	Х	Х

### 539 **FIGURES**



540 Figure 1. Differences between Germany and the wolf region population samples in a) their 541 main sources of information on wolves and their trust in these sources, b) their self-reported 542 level of information on wolves, and c) the frequency at which they receive information on 543 wolves. We found significant differences in respondents' use and frequency of information 544 between Germany and the wolf region (see Results).

545



- respondents in each plot. X-axis represents a gradient of tolerance towards wolves in
- 552 Germany with higher values reflecting higher tolerance (52.9% of the variation in answers
- related to attitudes). Y-axis represents respondents' opinions concerning their desired wolf
- 554 population trend with positive values indicating a wish for more wolves in Germany (6.2% of
- the variation). Distributions along X-axis were unimodal (dip test, p = 0.88 in German

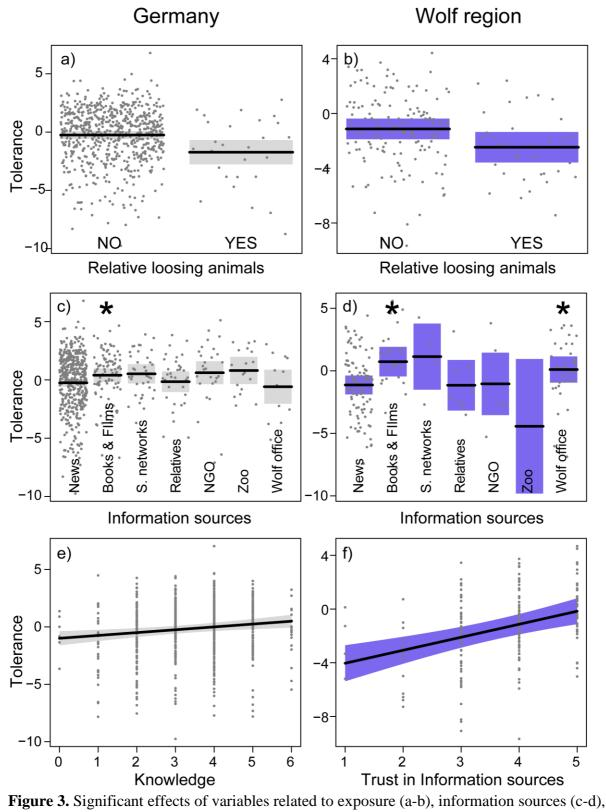
sample, p = 0.97 in wolf region sample).

557

547 548

549

550



559 Knowledge Trust in Information sources
560 Figure 3. Significant effects of variables related to exposure (a-b), information sources (c-d),
561 knowledge (e) and trust in information sources (f) on tolerance towards recolonizing wolves
562 in Germany (left panels) and the wolf region (right panels). Graphs show partial residuals and
563 mean effects with confidence intervals from multiple linear regressions.