





Citation: Gebremedhin B, Flagstad Ø, Bekele A, Chala D, Bakkestuen V, Boessenkool S, et al. (2016) DNA Metabarcoding Reveals Diet Overlap between the Endangered Walia Ibex and Domestic Goats - Implications for Conservation. PLoS ONE 11(7): e0159133. doi:10.1371/journal.pone.0159133

Editor: Marco Apollonio, University of Sassari, ITALY

Received: November 4, 2015
Accepted: June 28, 2016
Published: July 14, 2016

Copyright: © 2016 Gebremedhin et al. This is an open access article distributed under the terms of the Creative Commons Attribution License, which permits unrestricted use, distribution, and reproduction in any medium, provided the original author and source are

Data Availability Statement: Sequence data associated with this publication has been deposited in the Dryad Digital Repository: http://doi.org/ doi:10. 5061/dryad.45kf5. This data includes: a fasta file of the taxonomic reference library version 2.0; the filtered sequences of the diet items with their taxonomic identity as inferred by the program ecoTag.

Funding: The laboratory analyses were funded by the Research Council of Norway [http://www.forskningsradet.no], grant no. 191627/V40 to CB, the Center for Ecology and Evolutionary Synthesis (CEES, [http://www.mn.uio.no/cees/]) at the University of Oslo, the Mohamed Bin Zyad Species

RESEARCH ARTICLE

DNA Metabarcoding Reveals Diet Overlap between the Endangered Walia Ibex and Domestic Goats - Implications for Conservation

Berihun Gebremedhin¹, Øystein Flagstad², Afework Bekele³, Desalegn Chala⁴, Vegar Bakkestuen^{2,4}, Sanne Boessenkool^{1,4}, Magnus Popp⁴, Galina Gussarova⁴, Audun Schrøder-Nielsen⁴, Sileshi Nemomissa⁵, Christian Brochmann⁴, Nils Chr. Stenseth¹, Laura S. Epp^{4,6}*

1 Centre for Ecological and Evolutionary Synthesis (CEES), Department of Biosciences, University of Oslo, Oslo, Norway, 2 Norwegian Institute of Nature Research, Sluppen, Trondheim, Norway, 3 Department of Zoological Science, Addis Ababa University, Addis Ababa, Ethiopia, 4 Natural History Museum, University of Oslo, Oslo, Norway, 5 Department of Plant Biology and Biodiversity Management, Addis Ababa University, Addis Ababa, Ethiopia, 6 Alfred Wegener Institute, Helmholtz Centre for Polar and Marine Research, Periglacial Research, Potsdam, Germany

* laura.saskia.epp@gmail.com

Abstract

Human population expansion and associated degradation of the habitat of many wildlife species cause loss of biodiversity and species extinctions. The small Simen Mountains National Park in Ethiopia is one of the last strongholds for the preservation of a number of afro-alpine mammals, plants and birds, and it is home to the rare endemic Walia ibex, Capra walie. The narrow distribution range of this species as well as potential competition for resources with livestock, especially with domestic goat, Capra hircus, may compromise its future survival. Based on a curated afro-alpine taxonomic reference library constructed for plant taxon identification, we investigated the diet of the Walia ibex and addressed the dietary overlap with domestic goat using DNA metabarcoding of faecal samples. Faeces of both species were collected from different localities in the National Park. We show that both species are browsers, with forbs, shrubs and trees comprising the largest proportion of their diet, supplemented by grasses. There was a considerable overlap in dietary preferences. Several of the preferred diet items of the Walia ibex (Alchemilla sp., Hypericum revolutum, Erica arborea and Rumex sp.) were also among the most preferred diet items of the domestic goat. These results indicate that there is potential for competition between the two species, especially during the dry season, when resources are limited. Our findings, in combination with the expected increase in domestic herbivores, suggest that management plans should consider the potential threat posed by domestic goats to ensure future survival of the endangered Walia ibex.



Conservation Foundation Fund [http://www.speciesconservation.org], Project ID. 11052467, and the Norwegian Programme for Development, Research and Higher Education (NUFU, [http://siu.no/eng/Programme-information/Development-cooperation/NUFU]; project 2007/10058 to SN and CB). Field work and sample collection was funded by the Conservation des Espèces et des Populations Animals [http://www.cepa-association.org], CEPA. The funders had no role in study design, data collection and analysis, decision to publish, or preparation of the manuscript.

Competing Interests: The authors have declared that no competing interests exist.

Introduction

Human population expansion throughout the world causes significant loss of biodiversity, including species extinctions [1]. One of the important factors that may threaten the survival of endangered species is competition for resources between livestock and wildlife. Several studies on the interactions between livestock and native wildlife species have demonstrated a negative impact on the native population. In the cold deserts of the trans-Himalayas, domestic sheep and goats impose resource limitations for the Himalayan ibex (*Capra sibirica*), leading to an exclusion of the native ungulate from its optimal habitat [2]. The Iberian ibex (*Capra pyrenaica*) was also displaced to suboptimal habitats in the presence of extensive goat livestock in central Spain [3]. In the Italian Alps, the Alpine chamois (*Rupicapra rupicapra*) has moved upslope into an entirely novel altitudinal range in the presence of domestic sheep, with an almost 50% decrease in the availability of suitable foraging habitat as a consequence [4]. The presence of domestic goats (*Capra hircus*) in particular can have devastating effects on the plant community, as has been shown on several Pacific islands where consumption and trampling of native plants has sometimes led to transformation of the entire ecosystem structure [5, 6].

Tropical mountain ecosystems are biodiversity hotspots with significant risks associated with land use, land cover change and global warming [7]. The Ethiopian mountains are one of these hotspots, and they are home to several unique large mammal species, such as the Walia ibex (Capra walie) and the Ethiopian wolf (Canis simensis). Their numbers have been reduced due to habitat loss and fragmentation of suitable habitats. With the increase of the human population and an intensification of agriculture [8, 9], this degradation of the highland ecosystem will potentially lead to further population fragmentation and local extinction [10]. The Simen Mountains National Park in Ethiopia (Fig 1) is one of the last strongholds for the preservation of a diversity of afro-alpine mammals, plants and birds. Given its small size, the park is highly vulnerable to increased modification by anthropogenic activities and has been listed as a World Heritage Site in Danger [11]. Over the years, the area of cultivated land has increased and hence the availability of natural alpine vegetation has been reduced [11]. Moreover, the abundance and distribution of livestock has increased, resulting in a substantial proportion of eroded and heavily overgrazed grasslands in the National Park [12, 13]. Settlement, development of infrastructure and semi-urbanization of rural areas in the Simen mountains have also intensified [13] and environmental degradation has resulted in population declines of several flagship species.

The Walia ibex is a rare endangered species endemic to the Simen Mountains National Park and has a very narrow distribution range (Fig 1, see also [14]). It inhabits plateaus, gorges and escarpments ranging from 2700 to 4430 m in altitude. The species occurs as a single, small population with very low genetic diversity [15]. In 1994 the population size was estimated as low as 150 [11], and the species was subsequently classified as critically endangered in 1996 [16]. Concerted conservation efforts have led to an apparent increase in population size to almost 750 individuals [17], and the species status has been upgraded to endangered [16]. Land use in the native region of the Walia ibex is characterized by mixed crop-livestock farming [13], with goats and sheep among the most common livestock. The impact of overgrazing has previously been documented in the Simen mountains [12], where livestock may forage year-round in areas as high as 4250 m. In 2007 it was estimated that about 77 000 small ruminants were found in villages and settlements within and around the national park, of which 23% are goats [18]. This means that large numbers of domestic goat graze freely within and around the Simen Mountains National Park, and during the dry season 95.3% of the protected area has been documented to be affected by goats, compared to 42.2% during the rainy season [19].



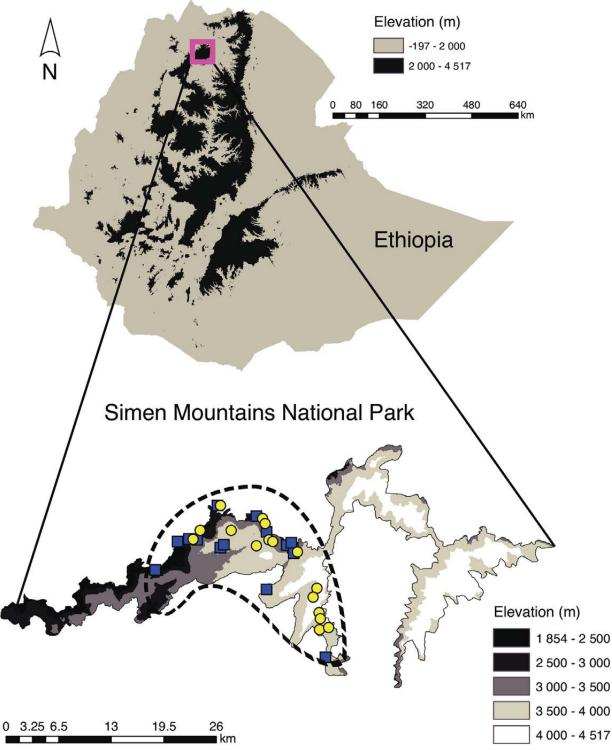


Fig 1. Map of Ethiopia and the Simen Mountains National Park. Collection sites of the individual samples are shown (yellow circles: Walia ibex; blue squares: domestic goat). The dashed line indicates the main habitat range of the Walia ibex.



Given the small distribution range of the Walia ibex in its restricted mountain ecosystem, the presence of a large number of domestic goats may pose a serious threat that can directly affect the survival of the population. Apart from resource competition between the two species, potential threats include hybridization [20] and transmission of parasites [21], but an actual assessment of the threats is lacking to date. Currently, there is no thorough understanding of the diet of the Walia ibex, and no assessment has been made of the level of dietary overlap between the Walia ibex and its most likely competitor, the domestic goat. The few studies conducted to date on the diet of the Walia ibex have relied on direct observation of foraging [14, 22], and have not been conclusive. Such observational studies are difficult and time consuming, especially for species living in poorly accessible areas, and require considerable training of the observer to be able to identify food items [23].

In recent years, DNA metabarcoding, an approach that combines PCR amplification of a standardized, short marker for species identification with next generation sequencing technology, has been applied as a novel tool in diet studies [24], both using gut contents [25, 26] and faecal samples [25]. DNA metabarcoding has proven useful for small and medium-sized mammals [25, 27–30] as well as for larger herbivores [31, 32]. In this study, we investigated the diet of the Walia ibex living in the Simen Mountains National Park using DNA metabarcoding to identify food plants from faeces, and compared it to data retrieved for the domestic goat. Taxonomic assignment of the DNA sequences retrieved from faeces was achieved using a new, extended version of a curated afro-alpine taxonomic reference library (version 2.0, see [33] for version 1.0) constructed by sequencing DNA from taxonomically verified specimens of most afro-alpine plant species (S1 Table). Specifically, we assessed the diet overlap between the two herbivore species and evaluated the results in a conservation context.

Methods

Study area and sample collection

The study was conducted in the Simen Mountains National Park in northern Ethiopia (Fig 1). The park is the only natural UNESCO World Heritage Site in Ethiopia, covering an area of 412 km². Most of the park is mountainous, with elevations ranging from 1900 to 4543 m, and it hosts a range of alpine and subalpine habitats and species. The three main vegetation belts described for afro-alpine ecosystems and surroundings in tropical Africa—the montane forest belt, the transitional ericaceous belt, and the uppermost afro-alpine belt—are typical features of the park [34]. The rainfall pattern in the Simen Mountains is characterized by a single rainy season with high amounts of rainfall occurring between June and September and an annual average rainfall of 1467 mm. December to April constitute the main dry months of the year, although dryness may extend to May. The mean annual temperature is 12°C [35], ranging between -2°C and +18°C, and snow occurs occasionally at altitudes over 3800 m.a.s.l. [36]. Weather conditions at the time of sampling were typical for the area and time of year. Wild and domestic ungulates occur in the national park, with Walia ibex (Capra walie), klipspringer (Oreotragus oreotragus), common bushbuck (Tragelaphus scriptus) and grey duiker (Sylvicapra grimmia) as characteristic wild herbivore mammals [22]. Agriculture is the dominant land use system, and domestic animals—most commonly sheep and goats, but also cattle, horses, mules and donkeys—are present. A recent dry season census (2012) suggests that their numbers have reached about 300 000 head [37].

For our collection of faecal samples, we focused on the main habitat range of the Walia ibex (Fig 1). The species inhabits areas close to the edge of the escarpment, which protects them from predators and human disturbance [14]. Sample collection was restricted to areas frequently used by the species and shared with domestic goat, and we collected samples from



different groups foraging along the mountain escarpments approximately 2 km apart from each other. We followed groups of animals and waited until they moved to avoid disturbing them. Foraging sites were checked for faeces soon after animals moved to other sites and samples were kept in vials with silica gel until arrival at the laboratory. Samples were collected in the dry season between March and May 2011 and locations of samples and their habitat were recorded (Fig 1). To minimize the probability for multiple samples from the same individual, we collected only one faecal sample from each encountered ibex group. Goat faeces were collected from browsing individuals found during the field survey and/or from nearby settlements where goats are confirmed to browse close to habitats of the Walia ibex.

Ethics Statement

Our research was non-invasive and did not involve any capture or disturbance of animals. We only collected samples of plants and faeces for metabarcoding analyses. Access to the protected area was under permission from the Ethiopian Wildlife Conservation Authority (EWCA), a government institution that is responsible for the management and conservation of protected areas and wildlife and utilization of wildlife trophies and products in Ethiopia.

Genetic analyses of faecal samples

DNA extraction from 48 faecal samples of assumed Walia ibex and domestic goat origin was performed at the Natural History Museum, University of Oslo, in a dedicated laboratory for analyses of DNA from samples with low DNA content. Approximately 20 mg of the inner part of the dried faecal pellets were used in each extraction, carried out according to the protocol described in [25]. Extraction blanks were included in each extraction round to monitor possible contamination.

To verify herbivore species identity we amplified and sequenced a 700 bp fragment of the *cytochrome b* (*Cyt-b*) gene as described in Pedrosa *et al.* [38]. In cases where the amplification of this fragment did not work, we amplified a shorter fragment of 426 bp [39]. PCR reactions were performed in 25 μ l volumes containing 1.25 U Platinum[®] Taq High Fidelity DNA Polymerase (Invitrogen), 1x PCR buffer, 2 mM MgSO4, 1 mM dNTPs, 0.4 mM of each primer, 0.8 mg/ml Bovine Serum Albumin (BSA) and 2.5 μ l DNA extract. The PCR products were sequenced on an ABI 3730 sequencer, and downstream diet analyses were conducted for the samples identified as the target species from BLAST searches in GenBank (n = 23 for Walia ibex; n = 16 for domestic goat).

Identification of diet plants was performed using sequences of the P6 loop region of the trnL (UAA) intron, amplified with the universal primers trnL-g and trnL-h [40]. The primers were designed as fusion primers carrying the Roche 454 Lib-L adapters and Roche MID tags on the g primer to allow pooling of multiple samples for sequencing. DNA amplification of plants from the faecal extractions was carried out in a final volume of 25 μ L, using 2.5 μ L of DNA extract as template. The amplification mixture contained 1 U of AmpliTaq[®] Gold DNA Polymerase (Applied Biosystems, Foster City, CA), 10 mM Tris-HCl, 50 mM KCl, 2.5 mM of MgCl₂, 0.8 mg of bovine serum albumin, 0.25 mM of each dNTP and 0.2 μ M of each primer. The mixture was denatured at 95°C for 10 min, followed by 35 cycles of 30 s at 95°C, 30 s at 50°C and 30 s at 72°C and a final 10 min elongation step at 72°C. For each extraction, three positive PCR products (verified on an agarose gel) were combined to minimize bias introduced in the PCR. These pooled PCR products were purified using Agencourt AMPure XP (Beckman Coulter) with a PCR product to bead ratio of 1:1, and subsequently quantified using a Qubit[®] 2.0 Fluorometer (Invitrogen). The purified PCR products were pooled, taking into account the established DNA concentrations to obtain roughly equimolar amounts of DNA for



each sample, and sequenced on half a plate of a Roche 454 GS FLX Titanium sequencing platform (Beckman Coulter Genomics).

Filtering of the sequences and taxonomic inference of molecular operational taxonomic units (MOTUs, see [41]) were performed using the OBITools package [42]. Filtering was performed as in [43], with an additional cleaning step using the program *obiclean* (part of the OBITools package, see [44]). Initial taxonomic annotation was carried out with the program *ecoTag* using both a local taxonomic reference library covering the afro-alpine flora including the flora of the habitat range of the Walia ibex (the Afro-alpine reference library version 2.0; <u>S1</u> Table; deposited in the Dryad Digital Repository http://doi.org/doi:10.5061/dryad.45kf5) and a reference library based on the EMBL standard sequences release 113. The latter was created by *in silico* PCR with the program ecoPCR [45] on the EMBL standard sequences (release 113) with the *trnL-g* and *trnL-h* primers (five mismatches allowed between primer and target sequence). The filtered sequences of the diet items with their taxonomic identity as inferred by the program *ecoTag* are deposited in the Dryad Digital Repository: http://doi.org/doi:10.5061/dryad.45kf5. For all analyses we used the computing facilities provided by the Norwegian Metacenter for Computational Science (Notur).

For the development of the afro-alpine taxonomic reference library version 2.0 (S1 Table), the afro-alpine reference library version 1.0 [33] was complemented by additional taxa collected within the habitat range of the target species in the Simen Mountains (particularly from lower elevations). Vouchers of all vascular plant species were collected at the sites where groups of Walia ibex were encountered. In addition, a few small errors resulting from typos and one misidentification in the previous version of the reference library were corrected (see S1 Table). All new vouchers were identified and deposited at the National Herbarium, Addis Ababa University (AAU). Sequencing of this additional reference material was performed as described in [33]. The new library version contains sequences of the P6 loop obtained from a total of 664 specimens, representing 58 families, 172 genera and 332 species (some specimens were identified to genus only; see S1 Table for a complete taxon list). Using this library, 100% of the taxa can be identified to family, 66.7% to genus and 29.8% to species.

For the diet analysis, sequences were retained if they were present with at least 10 reads in each sample and if their minimum best identity was > 0.98 to a taxon in one of the two reference libraries, with priority given to the curated afro-alpine library (S1 Table). Automated taxonomic annotations were refined based on knowledge of the particular subset of taxa that are known to occur in the Simen Mountains, using the Flora of Ethiopia and Eritrea and the Flora of the Simen Mountains [46-51]. Sequences that were identified to the same taxon were combined into a single molecular operational taxonomic unit (MOTU), and total sequence numbers per taxon in each faecal sample were determined. Also, the forage category was established for each MOTU, differentiating between shrubs/trees, forbs and graminoids.

Data analysis

Rarefaction analyses for DNA sequence data of the diet items were performed with the package PAST [52] in order to assess the completeness of the dietary information for each of the two target species (based on all samples of Walia ibex and domestic goats, respectively), and to evaluate the sufficiency of the sequencing depth for each individual sample. Interspecific diet variation was examined by ordination of the MOTUs per sample for each of the target species using detrended correspondence analysis (DCA [53]) in Canoco ver. 4.5 [54]. We performed the DCA using a conservative approach based purely on occurrence (presence/absence) of the MOTUs as well as a less conservative approach based on the number of sequences per MOTU. MOTUs found in only one individual were removed as these do not contribute to the



comparison, but can influence outcome (rare species effect [55, 56]). We used the "down-weighting of rare species" option in Canoco. To test for the stability of the DCA ordination, we ran several analyses on the matrix, removing emerging outliers in both samples and MOTUs. To test if there are significant differences between the DCA scores of goat and Walia ibex, we scaled the scores along the first axis by their standard deviation and performed a one-way Analysis of Variance (ANOVA) with respect to species.

We further analyzed diet overlap using the simplified Morisita (or Morisita-Horn) index [57]. The calculations were performed 1) for the complete data set, 2) for the 10 most preferred diet items for each of the target species (15 MOTUs altogether), and 3) for the four most preferred MOTUs shared between Walia ibex and domestic goat. Because the vegetation change with respect to altitude is considerable and no goat samples were taken from heights above 4000 m, we performed additional calculations considering only the Walia ibex samples collected from heights comparable to those of the goat samples (16 samples).

Results

We identified Walia ibex DNA in 23 faecal samples and domestic goat DNA in 16 samples. Sheep and klipspringer DNA was identified in six and one sample, respectively. One sample was contaminated with human DNA, and the last sample failed to amplify. Sequencing resulted in 321 745 sequence reads after filtering, of which 43.6% (140 437) came from Walia ibex samples and 56.4% (181 308) from goat samples. In total, 54 unique plant MOTUs were identified and assigned to species (22), genus (25), or higher taxonomic levels (31) (S2 Table). The faecal samples of Walia ibex and domestic goat yielded 45 and 44 plant MOTUs, respectively. The diet of Walia ibex consisted of forbs (35.9%), trees and shrubs (63.7%), and graminoids (grasses or grass-like plants; 0.4%). These proportions were similar in the goat; 42.5%, 57.0% and 0.5%, respectively.

Within each faecal sample the number of MOTUs ranged from 4 to 28. Rarefaction curves for each individual sample reached saturation in all cases (S1 Fig), strongly indicating that the sequencing depth was sufficient to retrieve the full information from the PCR products obtained from the individual DNA extracts. The rarefaction curves for the MOTUs retrieved from each of the two target species showed that the number of MOTUs did not reach saturation for the Walia ibex (Fig 2a), which may imply that the richness of the diet of Walia ibex could increase if more samples were added to the analysis. In contrast, although the sample size was smaller for the domestic goat, the rarefaction curve appeared close to saturation (Fig 2b).

The ten most preferred diet items for each of the target species, calculated from the number of samples where the item was identified and the total number of sequences retrieved for each item, represented a total of 15 MOTUs (Table 1, Fig 3). Almost 130 000 sequences from the Walia ibex samples were assigned to these 15 MOTUs, constituting 91.7% of all reads retrieved from the 23 samples. The corresponding figure for the domestic goat was close to 175 000 sequences, constituting 96.8% of all reads retrieved from the 16 samples. Five MOTUs were present in 60% or more of the Walia ibex samples: *Hypericum revolutum*, *Alchemilla* sp., *Erica arborea*, *Helichrysum* sp., and *Rumex* sp. (Table 1, Fig 3). These MOTUs represented 76.9% of all reads from the Walia ibex samples. Four of them—all but *Helichrysum* sp.—were also present at high frequencies in the domestic goat samples, constituting 75.1% of all reads from goat faeces (Table 1, Fig 3).

Thirty-five MOTUs were shared between the two species, leaving 19 that were private to either species (S2 Table). The shared MOTUs were found in 74.2% of the Walia ibex samples and 98.2% of the goat samples. Two MOTUs private to the Walia ibex were represented by a



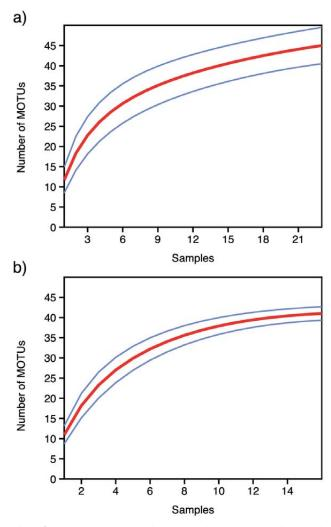


Fig 2. Sample-based rarefaction curves for the two species studied. a) Walia ibex diet (N = 23) and b) domestic goat diet (N = 16), for MOTU's represented by >10 sequence reads. Blue curves represent the upper and lower limits of the 95% confidence intervals.

relatively high proportion of the sequence reads (*Helichrysum* sp. and *Inula arbuscula*; 16.2% and 6.7%, respectively; <u>S2 Table</u>). In contrast, all MOTUs private to the domestic goat were present in low proportions (0.01–1.4%), of which Lamiales was most abundant (<u>Fig 3</u>, <u>S2 Table</u>). One MOTU (*Rosa abyssinica*) was relatively abundant in the goat samples (12.5% of sequence reads), while it was rare in the Walia ibex samples (0.4%).

Both DCAs resulted in a stable plot along axis 1 in all analyses (also when removing outliers), while the pattern along axis 2 was sensitive to rare MOTUs and also to rare species compositions in some Walia ibex samples (not shown). We interpret the stable DCA1 as the main gradient in diet composition, and base our interpretation of diet overlap on this axis. While there is a significant difference in DCA1 scores between goat and Walia ibex (F = 32,5; p < 0.001), the visualization by standard deviation units shows that almost all sample scores were less than two standard deviation units apart from the closest individual of the other species. This corresponds to a diet overlap of 50% (Fig 4), but most individuals show a much higher degree of overlap in their diet.



Table 1. Preferred diet items of the Walia ibex and domestic goat as interpreted from the proportional occurrence of each MOTU and its presence in individual faecal samples. Proportion is given as the percentage of sequence reads retrieved from each target species. These 15 MOTUs include the 10 most common MOTUs retrieved from each of the study species.

моти	# sequence reads in Walia ibex samples	# sequence reads in domestic goat samples	Proportion (%) Walia ibex	Proportion (%) domestic goat	Presence in Walia ibex samples (n = 23)	Presence in domestic goat samples (n = 16)
Alchemilla sp.	36438	19645	25.9	10.8	18	8
Hypericum revolutum	24967	7066	17.7	3.9	20	14
Erica arborea	21237	58679	15.1	32.3	19	15
Helichrysum sp.	22796	-	16.2	-	14	0
Rumex sp.	2516	50860	1.8	28.1	14	16
Inula arbuscula	9356	-	6.7	-	7	0
Aeonium leucoblepharum	4948	248	3.5	0.0	7	2
Lobelia rhynchopetalum	1734	172	1.2	0.0	12	3
Carduus sp.	1882	333	1.3	0.2	12	4
Thymus schimperi	1811	2857	1.3	1.6	5	9
Rosa abyssinica	504	22742	0.4	12.5	7	12
Myrsine sp.	382	3430	0.3	1.7	2	12
Asteraceae	214	3936	0.2	2.0	5	16
Olea sp.	42	5455	0.0	2.8	2	12
Lamiales	-	2509	-	1.3	0	7

Plant species scores along the first two axes of the DCA using sequence count data (Fig 5) revealed that an important part of the variation was dependent on rare private diet items, despite down-weighting of rare species in the ordination procedure. This was for example the case for representatives of the genera *Saxifraga*, *Haplocarpha*, *Ranunculus*, and *Hebenstretia* that were all private to the Walia ibex, but present at very low frequencies (Fig 5, S2 Table).

The diet overlap using the simplified Morisita index was calculated as 0.486 when considering the complete dataset (Fig 6). Restricting the analysis to the 10 most preferred diet items for each of the target species led to a negligible increase to 0.490. By further reduction of the dataset to only the four most preferred shared diet items *Alchemilla* sp., *Hypericum revolutum*, *Erica arborea* and *Rumex* sp., the Morisita index increased to 0.574. When excluding the Walia ibex samples collected above 4000 m, where no goat samples were present, the Morisita index ranged between 0.496 and 0.576 (Fig 6).

Discussion

In this study, we analyzed the diet of the endangered Walia ibex endemic to the Simen Mountains in Ethiopia and its degree of overlap with that of domestic goat by using DNA metabarcoding of faecal samples, targeting vascular plants. The analyses revealed that the Walia ibex feeds largely on forbs and shrubs/trees, of which some, such as *Lobelia rhynchopetalum*, are endemic to Ethiopia. Graminoids were also included in the diet, but at much lower proportions. We found that although the diet of the Walia ibex is composed of a relatively large number of plant taxa, the majority of sequences retrieved stem from just a few taxa, suggesting clear dietary preferences. Therefore, although the rarefaction analysis suggests that the total number of utilized plant taxa may be even higher and could be detected by an increased sample size, we anticipate that all major diet items were identified, and that possible additional taxa are of less importance.



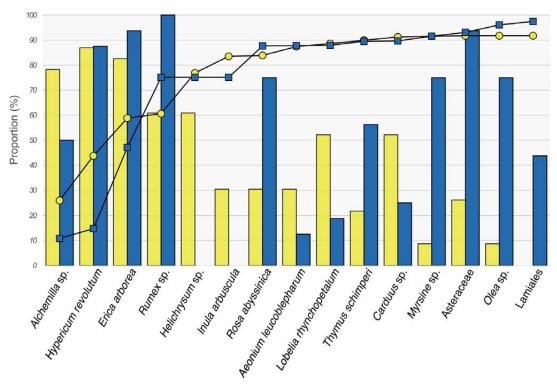


Fig 3. The ten most preferred diet items for the Walia ibex and domestic goat representing 15 MOTUs altogether. Yellow bars and circles for Walia ibex and blue bars and squares for domestic goat. Bars represent the proportion of faecal samples for each of the target species, in which the specified diet items were detected. Symbols connected by lines represent the cumulative percentage of diet items given as the proportion of all sequence reads from each of the target species.

The metabarcoding approach identified a high number of MOTUs compared to earlier studies based on direct observations. For example, only 28 species were counted in a diet study using observational methods over a period of two years [17], compared to the 45 MOTUs identified in the diet of the Walia ibex in our samples collected during a single dry season. An observational study, in which a large part of the observations were carried out during the wet season [14] reported a higher number of Walia ibex diet items (62), but during the wet season plant species diversity is expected to be larger. In effect, the metabarcoding approach proved to be efficient in obtaining dietary information with minimal disturbance for our rare study species, notwithstanding the fact that the approach is prone to multiple biases introduced through DNA degradation and experimental procedures [58]. Such biases include potential differences in DNA preservation and in sequence lengths of the amplicon, as species with a shorter amplicon length might be preferentially amplified from degraded DNA, and shorter amplicons are in general preferentially sequenced. Biases can also be introduced in the other processing steps, e.g. through sequence variation in the primer binding sites [59]. Therefore, it is yet uncertain how closely the sequence data reflects the ingested diet in a quantitative manner. Studies comparing metabarcoding data to either known ingested diet [60] or to other diet proxies [29, 61] have found good correlations, but to account for the uncertainty, we performed the analyses using the data both quantitatively and limited to presence-absence only.

The metabarcoding data show that a limited number of taxa appear important to the Walia ibex. This finding is in accordance with an earlier observational study [14]. The most preferred



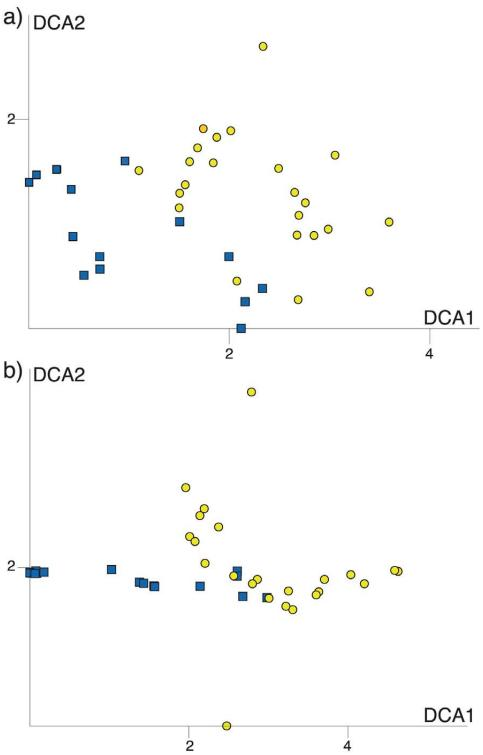


Fig 4. Detrended correspondence analysis (DCA) scores of diet content in samples found in Walia ibex (yellow circles) and domestic goat (blue squares). a) based on occurrence (presence/absence) and b) based on abundance of the 54 MOTUs. The DCA diagram is scaled in standard deviations units, which means that samples that are four units apart on average have a complete turnover in species (MOTU) composition. The same plant species are therefore unlikely to be found in samples that are more than four DCA units apart in the diagram.



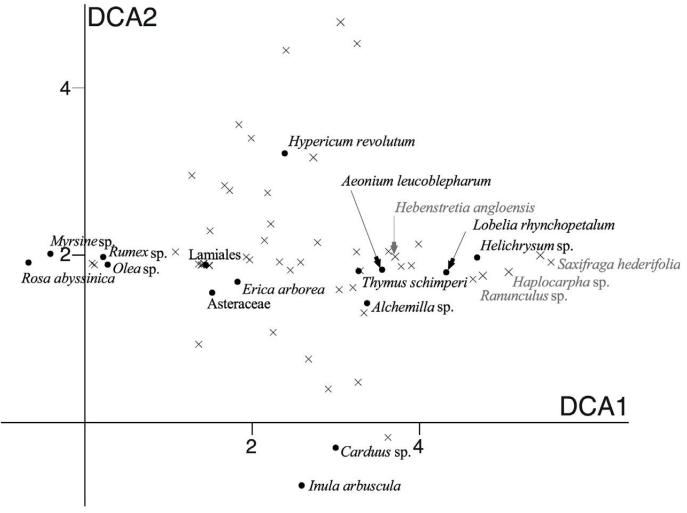


Fig 5. Detrended correspondence analysis (DCA) scores of the 54 plant MOTUs detected by DNA metabarcoding. The DCA diagram is scaled with standard deviations, which means that MOTU composition on average changes completely over four units along the DCA axis. MOTUs that are more than four DCA units apart in the diagram are therefore unlikely to be present in the same sample. Black dots represent the most preferred diet items (cf Table 1); grey crosses represent the position of the other MOTUs.

taxa identified in that study contained six of the ten most preferred diet items for the Walia ibex as determined from the metabarcoding approach (Table 1), including all five diet items with high occurrence (>60%) among the Walia ibex samples (Erica arborea, Helichrysum sp., Alchemilla sp., Hypericum revolutum, Rumex sp.) and also Lobelia rhynchopetalum. The three first taxa in that list, together with Lobelia rhynchopetalum, appeared as important diet items in the earlier study, whereas Hypericum revolutum, and Rumex sp. were identified on only a few occasions. In effect, both the observational study and our metabarcoding study point to clear dietary preferences of the Walia ibex, and there is good concordance regarding the most important diet items.

Our results indicate a moderate diet overlap between the Walia ibex and domestic goat in the Simen Mountains National Park, which was highest when only the most abundant MOTUs were considered (<u>Table 1</u>, <u>Fig 3</u>). However, the overlap revealed in the DCA (<u>Fig 4</u>) appeared lower than expected, and the ANOVA on the axis scores indicated significant differences in

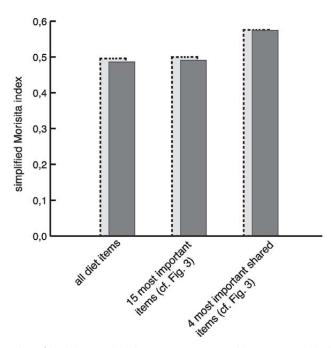


Fig 6. Simplified Morisita index calculated on different sets of diet items. Dark grey bars depict values calculated using all Walia ibex samples. Light grey bars with dashed frames depict values calculated using only Walia ibex samples collected at altitudes below 4000 m.

dietary composition between the two species. This may have been caused by rare diet items, which contributed detectably to the separation of goat and Walia ibex samples in the DCA (Fig 5, S2 Table).

Species compete when they overlap in their use of limited spatial and trophic resources [62], resulting in a negative outcome for the competitively inferior species [63]. When species coexist through evolutionary time, mechanisms for resource partitioning can evolve to minimize competition and, thus, to enable coexistence [64]. However, when one of the potentially competing species is exotic to an area, there is no shared evolutionary history, and greater niche overlap can be expected [65, 66]. As such, livestock can outcompete wildlife if they co-occur in the same habitats and have similar diets [4, 67]. Empirical studies have also suggested exploitation competition as the central mechanism of interaction in wildlife-livestock systems [68, 69]. In our study, diet overlap ranged from 0.49 to 0.58, as estimated from a simplified Morisita index calculated for different sets of diet items (Fig 6). These estimates are at the high end of the range previously classified as indicating moderate overlap (0.30 to 0.59 [70]), but still below the threshold usually considered significant among sympatric species (>0.60 [68, 69]).

Implications for conservation

Human population pressure and competition for natural resources have been increasing in and around the Simen Mountains National Park, especially over the last two decades, compromising both the livelihoods of local smallholders and the diverse fauna and flora of the Ethiopian afro-alpine ecosystem [11]. Given an increasing human population and consequently more domestic livestock in the National Park, competition between native herbivores and domestic livestock is expected to increase and native herbivores such as the Walia ibex may be forced to forage on less preferred diet items.



In our study, we were not able to include data on the abundance and density of the study species or the availability of the different plant species within the study area. Hence, it is difficult to evaluate any consequences of the moderate diet overlap on competitive interactions between the Walia ibex and domestic goat. Nevertheless, given the documented overlap in dietary preferences and the potentially devastating effect of domestic goat on plant diversity [3, 5, 6, 12], the Walia ibex may be highly vulnerable to further increases in goat numbers in the Simen Mountains National Park. This could be enhanced by an additional shift in animal husbandry from cattle to goats, which has been predicted in Africa [71]. Indeed, future conservation and management plans should consider the potential negative effects of domestic goats in the single protected area, where the endangered Walia ibex survives today.

Supporting Information

S1 Fig. Individual-based rarefaction curves of diet item sequences retrieved from a) Walia ibex samples and b) domestic goat.

(TIF)

S1 Table. Taxa included in the afro-alpine taxonomic *trnL* P6 loop reference library version **2.0.** Specimen O-DP-30529 ET-0333-1 14.1 in reference library 1.0 [33] was removed as it had been misidentified. Nomenclature follows Flora of Ethiopia and Eritrea and Flora of Tropical East Africa and the APG III [72]. (DOCX)

S2 Table. Diet molecular operational taxonomic units (MOTUs) detected in the samples. Listed MOTUs were detected more than 10 times in at least one of the two herbivore species. Occurrence refers to the number of sequence reads from the faecal samples of each species. Frequency refers to the number of samples where the MOTUs were detected. (DOCX)

Acknowledgments

The laboratory analyses were funded by the Research Council of Norway (grant no. 191627/ V40 to C.B.), the Center for Ecology and Evolutionary Synthesis (CEES) at the University of Oslo, the Mohamed Bin Zyad Species Conservation Foundation Fund (Project ID. 11052467), and the Norwegian Programme for Development, Research and Higher Education (NUFU; project 2007/10058 to S.N. and C.B.). Field work and sample collection was funded by the Conservation des Espèces et des Populations Animals (CEPA). B.G. is grateful for the assistance from Pierre Taberlet and Mebrahtu Ateweberhan.

Author Contributions

Conceived and designed the experiments: BG ØF AB SB MP SN CB NCS LSE. Performed the experiments: BG LSE AS-N. Analyzed the data: BG ØF SB DC VB MP GG AS-N LSE. Contributed reagents/materials/analysis tools: BG ØF SN CB NCS. Wrote the paper: BG ØF LSE. Contributed to writing the manuscript: AB SB DC VB MP GG AS-N SN CB NCS.

References

- Gordon IJ. What is the future for wild, large herbivores in human-modified agricultural landscapes? Wildlife Biology. 2009; 15(1):1–9.
- 2. Bagchi S, Mishra C, Bhatnagar YV. Conflicts between traditional pastoralism and conservation of Himalayan ibex (Capra sibirica) in the Trans-Himalayan mountains. Anim Conserv. 2004; 7:121–8.



- Acevedo P, Cassinello J, Gortazar C. The Iberian ibex is under an expansion trend but displaced to suboptimal habitats by the presence of extensive goat livestock in central Spain. Biodiversity and Conservation. 2007; 16(12):3361–76.
- Mason THE, Stephens PA, Apollonio M, Willis SG. Predicting potential responses to future climate in an alpine ungulate: interspecific interactions exceed climate effects. Global Change Biol. 2014; 20 (12):3872–82.
- Coblentz BE. Some range relationships of feral goats on Santa Catalina Island, California. Journal of Range Management. 1977; 30(6):415–9.
- Chynoweth MW, Litton CM, Lepczyk CA, Hess SC, Cordell S. Biology and impacts of Pacific Island invasive species. 9. Capra hircus, the feral goat (Mammalia: Bovidae). Pac Sci. 2013; 67(2):141–56.
- 7. Hagedorn F, Mulder J, Jandl R. Mountain soils under a changing climate and land-use. Biogeochemistry. 2010; 97(1):1–5.
- 8. Hurni H, Abate S, Bantider A, Debele B, Ludi E, Portner B, et al. Land degradation and sustainable land management in the highlands of Ethiopia. In: Hurni H, Wiesmann U, editors. Global change and sustainable development: a synthesis of regional experiences from research partnerships. Bern: University of Bern; 2010. p. 187–207.
- Nyssen J, Frankl A, Haile M, Hurni H, Descheemaeker K, Crummey D, et al. Environmental conditions and human drivers for changes to north Ethiopian mountain landscapes over 145 years. Sci Total Environ. 2014; 485:164–79. doi: 10.1016/j.scitotenv.2014.03.052 PMID: 24717722
- Gottelli D, Sillero-Zubiri C, Marino J, Funk SM, Wang J. Genetic structure and patterns of gene flow among populations of the endangered Ethiopian wolf. Anim Conserv. 2013; 16(2):234–47.
- Hurni H, Ludi E. Reconciling conservation with sustainable development. A participatory study inside and around the Simen Mountains National Park, Ethiopia. Bern: Centre for Development and Environment, University of Bern; 2000.
- 12. Burnand J. Vegetation structure of the afroalpine grassland on the Gich-Imet Gogo range. In: Nievergelt B, Good T, Guttinger R, editors. A survey on the flora and fauna of the Simen Mountains National Park Ethiopia. Zürich: University of Zürich; 1998. p. 24–39.
- Grünenfelder J. Livestock in the Simen Mountains, Ethiopia: Its role for the livelihoods and land use of local smallholders. [M Sc]. Bern: University of Bern; 2005.
- 14. Nievergelt B. Ibexes in an African environment: ecology and social system of the Walia ibex in the Simen Mountains, Ethiopia. Berlin: Springer Verlag; 1981.
- Gebremedhin B, Ficetola GF, Naderi S, Rezaei HR, Maudet C, Rioux D, et al. Combining genetic and ecological data to assess the conservation status of the endangered Ethiopian Walia ibex. Anim Conserv. 2009; 12(2):89–100.
- **16.** Gebremedhin B, Grubb P. *Capra walie*. The IUCN Red List of Threatened Species. Version 2014.3. http://www.iucnredlist.org. Downloaded on 13 May 2015. 2008.
- 17. Ejigu D. Population Status and Ecology of Walia ibex (Capra walie): A study to address its Conservation in Simien Mountains National Park, Ethiopia. [PhD thesis]. Ethiopia: Addis Ababa University; 2012.
- Amhara National Regional State Parks Development and Protection Authority. Grazing pressure reduction strategy document for Simen Mountains National Park. Bahir Dar, Ethiopia2007. 146 p.
- Alemayehu K, Dessie T, Gizaw S, Haile A, Mekasha Y. Population dynamics of Walia ibex (Capra walie) at Simien Mountains National Park, Ethiopia. Afr J Ecol. 2011; 49(3):292–300.
- Alemayehu K, Gizaw S, Mekasha Y, Haile A, Dessie T. The probable genetic introgression between Walia ibex (Capra walie) and domestic goats (Capra hircus) at Simien mountains national park (SMNP) in Ethiopia. Afr J Agr Res. 2011; 6(4):856–65.
- 21. Bogale B, Chanie M, Melaku A, Fentahun T, Berhanu A. Occurrence, intensity and parasite composition of gastrointestinal helminth parasites in Walia ibex (*Capra walie*) at Semien Mountains National Park, Natural World Heritage Site, Northern Ethiopia. Acta Parasitologica Globalis. 2014; 5(1):19–25.
- 22. Dunbar RIM. Competition and niche separation in a high altitude herbivore community in Ethiopia. East African Wildlife Journal. 1978; 16(3):183–99.
- Valentini A, Pompanon F, Taberlet P. DNA barcoding for ecologists. Trends Ecol Evol. 2009; 24 (2):110–7. doi: 10.1016/j.tree.2008.09.011 PMID: 19100655
- 24. Taberlet P, Coissac E, Pompanon F, Brochmann C, Willerslev E. Towards next-generation biodiversity assessment using DNA metabarcoding. Mol Ecol. 2012; 21(8):2045–50. doi: 10.1111/j.1365-294X. 2012.05470.x PMID: 22486824
- 25. Baamrane MAA, Shehzad W, Ouhammou A, Abbad A, Naimi M, Coissac E, et al. Assessment of the food habits of the Moroccan dorcas gazelle in M'Sabih Talaa, West Central Morocco, using the trnL approach. Plos One. 2012; 7(4):e35643 doi: 10.1371/journal.pone.0035643 PMID: 22558187



- Pegard A, Miquel C, Valentini A, Coissac E, Bouvier F, Francois D, et al. Universal DNA-based methods for assessing the diet of grazing livestock and wildlife from feces. Journal of Agricultural and Food Chemistry. 2009; 57(13):5700–6. doi: 10.1021/jf803680c PMID: 19.566081
- Soininen EM, Gauthier G, Bilodeau F, Berteaux D, Gielly L, Taberlet P, et al. Highly overlapping winter diet in two sympatric lemming species revealed by DNA metabarcoding. Plos One. 2015; 10(1): e0115335. doi: 10.1371/journal.pone.0115335 PMID: 25635852
- Bradley BJ, Stiller M, Doran-Sheehy DM, Harris T, Chapman CA, Vigilant L, et al. Plant DNA sequences from feces: Potential means for assessing diets of wild primates. American Journal of Primatology. 2007; 69(6):699–705. PMID: 17216626
- Soininen EM, Valentini A, Coissac E, Miquel C, Gielly L, Brochmann C, et al. Analysing diet of small herbivores: the efficiency of DNA barcoding coupled with high-throughput pyrosequencing for deciphering the composition of complex plant mixtures. Frontiers in Zoology. 2009; 6:16. doi: <u>10.1186/1742-</u> 9994-6-16 PMID: 19695081
- **30.** Raye G, Miquel C, Coissac E, Redjadj C, Loison A, Taberlet P. New insights on diet variability revealed by DNA barcoding and high-throughput pyrosequencing: chamois diet in autumn as a case study. Ecological Research. 2011; 26(2):265–76.
- 31. Hibert F, Taberlet P, Chave J, Scotti-Saintagne C, Sabatier D, Richard-Hansen C. Unveiling the diet of elusive rainforest herbivores in next generation sequencing era? The tapir as a case study. Plos One. 2013; 8(4): e60799. doi: 10.1371/journal.pone.0060799 PMID: 23560107
- Kowalczyk R, Taberlet P, Coissac E, Valentini A, Miquel C, Kaminski T, et al. Influence of management practices on large herbivore diet—Case of European bison in Białowieża Primeval Forest (Poland). Forest Ecology and Management. 2011; 261(4):821–8.
- Boessenkool S, McGlynn G, Epp LS, Taylor D, Pimentel M, Gizaw A, et al. Use of ancient sedimentary DNA as a novel conservation tool for high-altitude tropical biodiversity. Conserv Biol. 2014; 28(2):446– 55. doi: 10.1111/cobi.12195 PMID: 24372820
- **34.** Puff C, Nemomissa S. Plants of the Simen: a flora of the Simen Mountains and surroundings, northern Ethiopia. Meise: National Botanic Garden of Belgium; 2005. 258 p.
- Liu BM, Collick AS, Zeleke G, Adgo E, Easton ZM, Steenhuis TS. Rainfall-discharge relationships for a monsoonal climate in the Ethiopian highlands. Hydrol Process. 2008; 22(7):1059–67.
- Hurni H. Management Plan. Simen Mountains National Park and Surrounding Rural Area. Addis Ababa, Ethiopia: UNESCO World Heritage Committee and Wild Life Conservation Organization; 1986. 122 p.
- Simien Mountains National Park and the Ethiopian Wildlife Conservation Authority. Challenges To Conservation And Protected Area Management. Available: http://www.simienmountains.org/conservation/challenges. Accessed on 26 May 2015. 2013. Accessed 2015 May 26.
- Pedrosa S, Uzun M, Arranz JJ, Gutierrez-Gill B, Primitivo FS, Bayon Y. Evidence of three maternal lineages in near eastern sheep supporting multiple domestication events. Proceedings of the Royal Society B-Biological Sciences. 2005; 272(1577):2211–7.
- 39. Irwin DM, Kocher TD, Wilson AC. Evolution of the cytochrome-B gene of mammals. Journal of Molecular Evolution. 1991; 32(2):128–44. PMID: 1901092
- Taberlet P, Coissac E, Pompanon F, Gielly L, Miquel C, Valentini A, et al. Power and limitations of the chloroplast tmL (UAA) intron for plant DNA barcoding. Nucleic Acids Research. 2007; 35(3):e14. PMID: 17169982
- Floyd R, Abebe E, Papert A, Blaxter M. Molecular barcodes for soil nematode identification. Mol Ecol. 2002; 11(4):839–50. PMID: <u>11972769</u>
- **42.** Boyer F, Mercier C, Bonin A, Le Bras Y, Taberlet P, Coissac E. OBITOOLS: a UNIX-inspired software package for DNA metabarcoding. Mol Ecol Resour. 2016; 16(1):176–82. doi: 10.1111/1755-0998.12428 PMID: 25959493
- 43. Boessenkool S, Epp LS, Haile J, Bellemain E, Edwards M, Coissac E, et al. Blocking human contaminant DNA during PCR allows amplification of rare mammal species from sedimentary ancient DNA. Mol Ecol. 2012; 21(8):1806–15. doi: 10.1111/j.1365-294X.2011.05306.x PMID: 21988749
- 44. Bellemain E, Davey ML, Kauserud H, Epp LS, Boessenkool S, Coissac E, et al. Fungal palaeodiversity revealed using high-throughput metabarcoding of ancient DNA from arctic permafrost. Environ Microbiol. 2013; 15(4):1176–89. doi: 10.1111/1462-2920.12020 PMID: 23171292
- 45. Ficetola GF, Coissac E, Zundel S, Riaz T, Shehzad W, Bessiere J, et al. An in silico approach for the evaluation of DNA barcodes. BMC Genomics. 2010; 11:434. doi: 10.1186/1471-2164-11-434 PMID: 20637073



- Edwards S, Tadesse M, Demissew S, Hedberg I. Flora of Ethiopia and Eritrea, Volume 2, Part 1: Magnoliaceae to Flacourliaceae. Addis Ababa, Ethiopia and Uppsala, Sweden: The National Herbarium, Addis Ababa University: 2000.
- Phillips S, Hedberg I, Edwards S. Flora of Ethiopia and Eritrea, Volume 7: Poaceae (Gramineae).
 Addis Ababa, Ethiopia and Uppsala, Sweden: The National Herbarium, Addis Ababa University; 1995.
 420 p.
- 48. Hedberg I, Edwards S, Nemomissa S. Flora of Ethiopia and Eritrea, Volume 4, Part 1: Apiaceae to Dipsacaceae. Addis Ababa, Ethiopia and Uppsala, Sweden: The National Herbarium, Addis Ababa University: 2003.
- Hedberg I, Edwards S, Kelbessa E, Demissew S. Flora of Ethiopia and Eritrea, Volume 5: Gentinaceae to Cyclocheilaceae. Addis Ababa, Ethiopia and Uppsala, Sweden: The National Herbarium, Addis Ababa University; 2006.
- 50. Hedberg I, Edwards S, Demissew S. Flora of Ethiopia and Eritrea, Volume 6: Hydrocharitaceae to Arecaceae. Addis Ababa, Ethiopia and Uppsala, Sweden: The National Herbarium, Addis Ababa University; 1997.
- Hedberg I, Edwards S. Flora of Ethiopia, Volume 3: Pittosporaceae to Araliacae. Addis Ababa, Ethiopia and Uppsala, Sweden: The National Herbarium, Addis Ababa University and Uppsala University; 1989.
- Hammer Ø, Harper DAT, Ryan PD. PAST: Paleontological statistics software package for education and data analysis. Palaeontologia Electronica. 2001; 4:9.
- Hill MO, Gauch HG. Detrended correspondence analysis: An improved ordination technique. Vegetatio 1980; 42:47–58.
- ter Braak CJF, Smilauer P. CANOCO Reference Manual and User's Guide to Canoco for Windows: Software for Canonical Community Ordination (version 4). Wageningen, The Netherlands: Centre for Biometry; 1998. 352 p.
- **55.** ter Braak C. The analysis of vegetation-environment relationships by canonical correspondence-analysis. Vegetatio. 1987; 69(1–3):69–77.
- **56.** Jongman R, ter Braak C, van Tongeren O, editors. Data analysis in community and landscape ecology. Cambridge: Cambridge University Press; 1995.
- 57. Horn HS. Measurement of "Overlap" in comparative ecological studies. American Naturalist. 1966; 100 (914):419–24.
- 58. Pompanon F, Deagle BE, Symondson WOC, Brown DS, Jarman SN, Taberlet P. Who is eating what: diet assessment using next generation sequencing. Mol Ecol. 2012; 21(8):1931–50. doi: 10.1111/j. 1365-294X.2011.05403.x PMID: 22171763
- Bellemain E, Carlsen T, Brochmann C, Coissac E, Taberlet P, Kauserud H. ITS as an environmental DNA barcode for fungi: an in silico approach reveals potential PCR biases. Bmc Microbiol. 2010; 10.
- 60. Willerslev E, Davison J, Moora M, Zobel M, Coissac E, Edwards ME, et al. Fifty thousand years of Arctic vegetation and megafaunal diet. Nature. 2014; 506(7486):47–51. doi: 10.1038/nature12921 PMID: 24499916
- Kartzinel TR, Chen PA, Coverdale TC, Erickson DL, Kress WJ, Kuzmina ML, et al. DNA metabarcoding illuminates dietary niche partitioning by African large herbivores. P Natl Acad Sci USA. 2015; 112 (26):8019–24
- **62.** Putman R. Competition and resource partitioning in temperate ungulate assemblies: Chapman & Hall; 1996, 131 p.
- 63. Mysterud A. Diet overlap among ruminants in Fennoscandia. Oecologia. 2000; 124(1):130-7.
- **64.** Voeten MM, Prins HHT. Resource partitioning between sympatric wild and domestic herbivores in the Tarangire region of Tanzania. Oecologia. 1999; 120(2):287–94.
- 65. Deboer WF, Prins HHT. Large herbivores that strive mightily but eat and drink as friends. Oecologia. 1990; 82(2):264–74.
- Shrestha R, Wegge P, Koirala RA. Summer diets of wild and domestic ungulates in Nepal Himalaya. Journal of Zoology. 2005; 266:111–9.
- Schoener TW. Competition and the form of habitat shift. Theoretical Population Biology. 1974; 6
 (3):265–307. PMID: 4460260
- Li Z, Jiang Z, Li C. Dietary overlap of Przewalski's gazelle, Tibetan gazelle, and Tibetan sheep on the Qinghai-Tibet Plateau. Journal of Wildlife Management. 2008; 72(4):944–8.
- **69.** Shrestha R, Wegge P. Wild sheep and livestock in Nepal Trans-Himalaya: coexistence or competition? Environmental Conservation. 2008; 35(2):125–36.



- Langton RW. Diet Overlap between Atlantic Cod, Gadus morhua, Silver Hake, Merluccius bilinearis, and 15 Other Northwest Atlantic Finfish. Fishery Bulletin. 1982; 80(4):745–59.
- Seo SN, Mendelsohn R. Climate Change Impacts On Animal Husbandry In Africa: A Ricardian Analysis. New Haven, USA: School of Forestry and Environmental Studies, Yale University; 2007.
- **72.** Angiosperm Phylogeny Group. An update of the Angiosperm Phylogeny Group classification for the orders and families of flowering plants: APG III. Botanical Journal of the Linnean Society. 2009; 161 (2):105–21.