# -



KUNGL. VETENSKAPS

AKADEMIEN

OYAL SWEDISH ACADEMY OF SCIENCES

#### TERRESTRIAL BIODIVERSITY IN A RAPIDLY CHANGING ARCTIC

# Muskox status, recent variation, and uncertain future

Christine Cuyler, Janice Rowell, Jan Adamczewski, Morgan Anderson, John Blake, Tord Bretten, Vincent Brodeur, Mitch Campbell, Sylvia L. Checkley, H. Dean Cluff, Steeve D. Côté, Tracy Davison, Mathieu Dumond, Barrie Ford, Alexander Gruzdev, Anne Gunn, Patrick Jones, Susan Kutz, Lisa-Marie Leclerc, Conor Mallory, Fabien Mavrot, Jesper Bruun Mosbacher, Innokentiy Mikhailovich Okhlopkov, Patricia Reynolds, Niels Martin Schmidt, Taras Sipko, Mike Suitor, Matilde Tomaselli, Bjørnar Ytrehus

Received: 27 March 2019/Revised: 8 May 2019/Accepted: 15 May 2019

**Abstract** Muskoxen (Ovibos moschatus) are an integral component of Arctic biodiversity. Given low genetic diversity, their ability to respond to future and rapid Arctic change is unknown, although paleontological history demonstrates adaptability within limits. discuss status and limitations of current monitoring, and summarize circumpolar status and recent variations, delineating all 55 endemic or translocated populations. Acknowledging uncertainties, global abundance is ca 170 000 muskoxen. Not all populations are thriving. Six populations are in decline, and as recently as the turn of the century, one of these was the largest population in the world, equaling ca 41% of today's total abundance. Climate, diseases, and anthropogenic changes are likely the principal drivers of muskox population change and result in multiple stressors that vary temporally and spatially. Impacts to muskoxen are precipitated by habitat loss/degradation, altered vegetation and associations, pollution, and harvest. Which elements are relevant for a specific population will vary, as will their cumulative interactions. Our summaries highlight the importance of harmonizing existing data, intensifying long-term monitoring efforts including demographics and health assessments, standardizing and implementing protocols, and increasing stakeholder monitoring engagement/contributions.

**Keywords** Abundance · Circumpolar · Drivers · *Ovibos* · Population status · Trends

Published online: 11 June 2019

**Electronic supplementary material** The online version of this article (https://doi.org/10.1007/s13280-019-01205-x) contains supplementary material, which is available to authorized users.

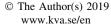
# INTRODUCTION

For the past 50 years, the Arctic has been warming twice as fast as the rest of the world creating a climate that today is warmer, wetter, and increasingly more variable (AMAP 2017). Apprehension about the impact of changing climate on Arctic ecosystems is growing in the face of many unknowns. This paper focuses on the muskox (*Ovibos moschatus*), a large-bodied herbivore that plays a central role in many Arctic ecosystems. It is physiologically and behaviorally adapted to living year-round in the Arctic. Today, muskox populations (endemic and translocated/reintroduced) inhabit a range that extends from sub- to high Arctic (56°–83°N) environments (Fig. 1).

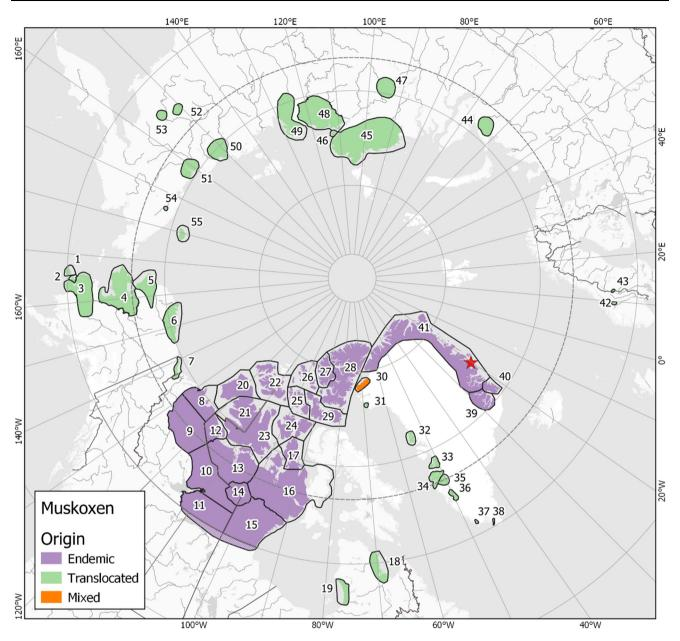
Muskoxen have an intrinsic connection with the culture, traditions, and heritage of Arctic indigenous peoples, a connection that continues to evolve (Tomaselli et al. 2018a). They are an important food resource in an area of increasing food insecurity and they provide diverse economic opportunities where few exist (Kutz et al. 2017).

Two subspecies, *O.m. wardi* and *O.m. moschatus*, are commonly recognized and referred to as 'White-Faced' and 'Barren-Ground,' respectively (van Coeverden de Groot 2001), and recent studies have identified genetic separation between the two (Hansen et al. 2018). We therefore refer to the two subspecies throughout this study.

In 2014, the Muskox Expert Network (MOXNET) emerged from the mammalian component of the terrestrial Circumpolar Biodiversity Monitoring Program (CBMP). Participants from seven circumpolar countries, representing government and non-governmental agencies, indigenous peoples, businesses, and academics, came together to establish a network of experts for the sharing and exchange of information on muskoxen. This paper is a MOXNET collaborative compilation of the current information on







**Fig. 1** Global overview of current distribution and origin of muskox populations: endemic, translocated, and mixed. Translocated includes introduced and re-introduced, i.e., to range once occupied either in recent or distant past. Mixed is translocation to an area with endemic muskoxen. Numbering corresponds with Table 1, and indicates an administrative region, a management unit, or a population. The provided boundaries are guidelines, often reflecting administrative or political regions. They are not a precise distribution/extent for a specific population, e.g., since muskoxen can and do travel across sea-ice, even the islands are not strict boundaries. The muskox distribution in central Canada around 60°N is uncertain owing to anecdotal observations and low animal density. Populations 3, 7, 19, 34, and 36 originated as range expansions by translocated populations. Zackenberg Station is the red star in NE Greenland (see Electronic Supplementary Materials S1, Muskoxen: Past and present). Dashed line is the Arctic Circle

muskoxen. Following the protocols outlined in the Arctic Terrestrial Biodiversity Monitoring Plan (CBMP Terrestrial Steering Group 2015), we present estimates and information on muskox population abundance and distribution, and discuss demographics, spatial distribution, health, and genetic diversity. Within this context, we

identify primary drivers of change and stressors potentially influencing muskox population dynamics along with important knowledge gaps. Finally, we summarize key findings and suggest recommendations in an effort to foster sustainable muskox populations throughout the circumpolar north during a changing and uncertain future.



**Table 1** Global overview of muskox populations, location, subspecies designation, CAFF Arctic zone (CAFF 2013), last survey year, population size, and recent variation (suggested trend) within the last 10 years (Electronic Supplementary Materials, Excel Table S3 contains details)

Country/Muskox population	Figure 1 no.	Subspecies	CAFF Arctic zone	Last survey year	Population size <sup>a</sup>	Recent variation
USA—Alaska						
Nunivak Island	1	wardi	Low	2015	740	Stable
Nelson Island	2	wardi	Low	2018	444	Stable
Yukon Kuskokwim Delta	3	wardi	Low	2017	252	Increasing <sup>b</sup>
Seward Peninsula	4	wardi	Low	2017	2353	Stable
Cape Thompson	5	wardi	Low	2017	227	Decreasing
North East	6	wardi	Low	2018	285	Increasing
Total Alaska					ca 4301	
Canada Mainland						
Yukon						
Yukon North slope	7	wardi	Low	2018	344	Increasing
Northwest Territories						
Inuvik	8	moschatus	Low/sub	2009	2855	Stable
Sahtu	9	moschatus	Sub	1997	1457	Increasing
North Great Slave	10	moschatus	Sub	2018	8098	Increasing
South Great Slave	11	moschatus	Sub	2011	164	Increasing <sup>c</sup>
Nunavut						
MX-09	12	moschatus	Low	2018	539	Stable
MX-11 <sup>d</sup>	13	moschatus	Low	2013	13 592	Unknown
Thelon, MX-12	14	moschatus	Low/sub	1994	1095	Decreasing
MX-13	15	moschatus	Low/sub	2010	4736	Increasing
MX-10 <sup>e</sup>	16	moschatus	High/low	2013	3685	Increasing
Boothia Peninsula MX-08	17	wardi	High	2018	3649	Increasing
Quebec (Nunavik)						
Ungava Bay	18	wardi	Low	2019	3000	Increasing
Eastern Hudson Bay	19	wardi	Low/sub	2016	1000	Increasing
Canada Arctic Archipelago <sup>f</sup>						
Northwest Territories						
Banks Is.	20	wardi	High	2014	14 021	Decreasing
NW. Victoria Is.	21	wardi	High	2015	14 547	Stable
Melville Is. Complex <sup>g</sup>	22	wardi	High	2012	3716	Increasing
Nunavut						
E. Victoria Is. MX-07	23	wardi	High	2014	10 026	Decreasing
Pr. Wales/Somerset Is. <sup>g</sup> MX-06	24	wardi	High	2016	3052	Unknown
Bathurst Is. Complex <sup>g</sup> MX-05	25	wardi	High	2013	1888	Increasing
Ringnes & Cornwall Is. MX-03	26	wardi	High	2007	21	Unknown
Axel Heiberg Is. MX-02	27	wardi	High	2007	4237	Unknown
Ellesmere Is. MX-01	28	wardi	High	2015	11 315	Increasing
Devon Is. MX-04	29	wardi	High	2016	1963	Increasing
Total Canada					ca 109 000	
Greenland						
Inglefield Land	30	wardi	High	2000	273	Unknown
Cape Atholl	31	wardi	High	2017	212	Stable
Sigguk (Svartenhuk)	32	wardi	Low	2002	193	Unknown
Naternaq	33	wardi	Low	2004	112	Unknown
Sisimiut	34	wardi	Low	2018	2622	Unknown
Kangerlussuaq	35	wardi	Low	2018	20 334	Unknown



Table 1 continued

Country/Muskox population	Figure 1 no.	Subspecies	CAFF Arctic zone	Last survey year	Population size <sup>a</sup>	Recent variation
Nuuk	36	wardi	Low	2016	14	Unknown
Ivittuut	37	wardi	Low	2017	812	Decreasing <sup>h</sup>
Nanortalik	38	wardi	Sub	2018	32	Increasing
Inner Kangertittivaq Fjord	39	wardi	High	2004	562	Unknown
Jameson Land	40	wardi	High	2000	1761	Unknown
North East Greenland	41	wardi	High	1992	12 500	Unknown
Total Greenland					ca 39 427	
Scandinavia						
Norway: Dovre	42	wardi	Not Arctic	2018	244	Stable
Sweden: Rogen Nature Reserve	43	wardi	Not Arctic	2017	10	Unknown
Total Scandinavia					ca 254	
Russia						
Yamal Peninsula <sup>i</sup>	44	wardi	Low	2017	300	Increasing
Taimyr Peninsula	45	wardi	Low	2017	12 100	Increasing
Begicheva Island <sup>j</sup>	46	wardi	Low	2017	230	Stable
Putorana Plateau	47	wardi	Sub	2004	20	Unknown
Anabarskay	48	wardi	Low/sub	2017	1040	Increasing
Bulunskay <sup>k</sup>	49	wardi	Low/sub	2017	700	Increasing
Indigirskay	50	wardi	Low/sub	2017	350	Increasing
Kolymskay	51	wardi	Low/sub	2017	30	Increasing
Magadan Oblast	52	wardi	Sub	2015	16	Unknown
Magadan Omulevka River	53	wardi	Sub	2015	6	Unknown
Chukotka <sup>l</sup>	54	wardi	Low	2017	4	Decreasing
Wrangel Island	55	wardi	Low	2018	1000	Increasing
Total Russia					ca 15 796	
GLOBAL TOTAL MUSKOXEN					ca 168 778	

<sup>&</sup>lt;sup>a</sup>Size indicates a recent estimate or a minimum/total count (see Electronic Supplementary Materials, Excel Table S3)

#### **METHODS**

We updated the global distribution and origins of muskox populations reported in Kutz et al. (2017) and added current population/region boundaries. The boundaries provided often reflect administrative or political regions rather

than specific muskox populations and their actual distribution within a region. Therefore, these boundaries do not necessarily reflect population structures, and are likely to change as protocols for standardizing biologically meaningful population boundaries are established and implemented.



<sup>&</sup>lt;sup>b</sup>Local knowledge and observations indicate increasing abundance and distribution

<sup>&</sup>lt;sup>c</sup>Recent variation is for 2018; based on increasing number of opportunistic sightings, possibly stabilizing by 2018

<sup>&</sup>lt;sup>d</sup>Currently includes Kugluktuk, Queen Maud, Contwoyto Lake, and two old regions: MX-14 and MX-19. Kuglugtuk sub-area, last surveyed in 2013, may be increasing

<sup>&</sup>lt;sup>e</sup>Currently includes King William Is, Adelaide Peninsula, and two old regions: MX-17 and MX-20

<sup>&</sup>lt;sup>f</sup>Only major island names provided

<sup>&</sup>lt;sup>g</sup>Melville Is. complex, includes Melville, Prince Patrick, and Eglinton Islands. Bathurst Is. complex includes Bathurst, Cornwallis, Little Cornwallis, Helena, Sherard-Osborn, Cameron, Vanier, Massey, and Alexander Islands. Prince of Wales/Somerset Island also includes Russell, Prescott, and Pandora Islands

<sup>&</sup>lt;sup>h</sup>Harvest management induced decline

<sup>&</sup>lt;sup>i</sup>2016, An additional 60 muskoxen were translocated from the Aviary (captive breeding facility)

<sup>&</sup>lt;sup>j</sup>2017-Survey method permitted more accurate count than previously, thus not assumed an increase in herd size

<sup>&</sup>lt;sup>k</sup>2017, An additional 22 muskoxen translocated to the Lena River Delta

<sup>&</sup>lt;sup>1</sup>Although muskoxen have been released several times (most recently in 2010), bears/humans cause high mortality

We compiled current abundance estimates for the 55 geographic regions with muskox populations (Table 1). These estimates include all age classes. The majority (80%) of our population sizes are based on surveys within the past decade. Further, over half of these were monitored recently, i.e., in the period 2016–2019 (54.5%; n = 30) and 25.5% (n = 14) within 2009–2015. Where geographic regions surveyed subareas piecemeal, a sum total estimate was provided for the region. Electronic Supplementary Materials contain details on recent and past abundance estimates for each population (Excel Table S3).

Statistical trend analyses for abundance of a specific population were rarely possible, because surveys were often too infrequent, had unavailable estimates of variance, or had different methods or effort between surveys. Thus, we provide the most recent abundance estimate (Table 1), and used abundance changes over the last 10 years (Electronic Supplementary Materials, Excel Table S3) to reveal recent variation, suggesting possible trends (Fig. 2). Estimates, counts, and recent variation were corroborated by local experts (regional biologists, research scientists) wherever possible (Electronic Supplementary Materials,

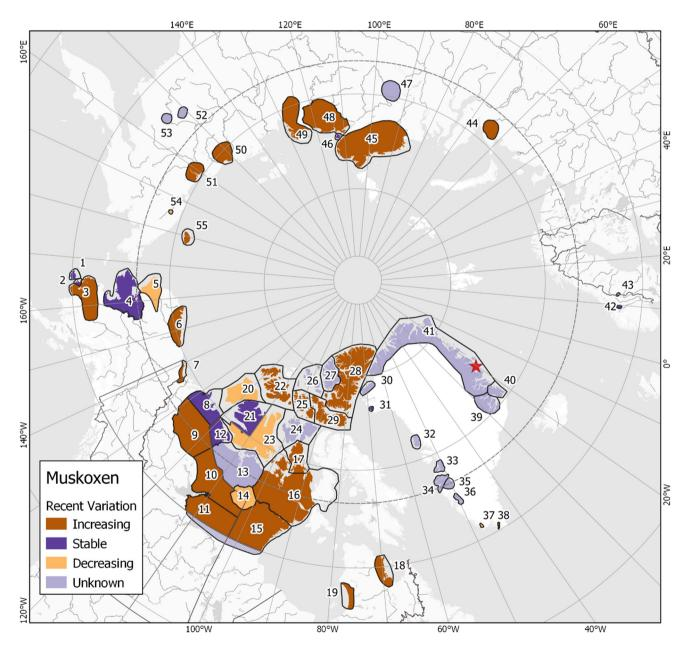


Fig. 2 Global overview of recent variation in muskox abundance. Numbering corresponds with Table 1 and indicates an administrative region or population. The provided boundaries are guidelines and not precise distributions of a given population. Zackenberg Station is the red star in NE Greenland (see Electronic Supplementary Materials S1, Muskoxen: Past and present). Dashed line is the Arctic Circle



Muskoxen: Past and present, and Excel Table S3). Recent variation/trend was labeled unknown if the estimate/count was older than 10 years, a recent once-only effort, or involved  $\leq 20$  individuals and additional expert knowledge was unavailable.

#### RESULTS AND DISCUSSION

Of all the Focal Ecosystem Component (FEC) attributes prioritized for terrestrial mammals in the Arctic Terrestrial Biodiversity Monitoring Plan (Christensen et al. 2013), estimates of muskox abundance comprise the most extensive data available both geographically and temporally. Despite the limitations and inconsistencies in the data, our best approximation of current global abundance is 170 000 muskoxen, of which 71% are endemic (Table 1). While some populations are in decline (e.g., Banks and Victoria islands), others have expanded their range or experienced increases typical of translocated populations (see Electronic Supplementary Materials, Muskoxen: Past and present S1, and Excel Table S3). Occasionally, a stable or decreasing population trend is the result of wildlife management interventions designed around specific goals (e.g., Nunivak Island and Ivittuut respectively, see Electronic Supplementary Materials S1, Muskoxen: Past and present). Translocations over the past century have resulted in a circumpolar distribution of muskoxen, and all re-introduced/translocated animals have been O.m. wardi (see Electronic Supplementary Materials, Excel Table \$3). The combined number of reintroduced, translocated, and endemic O.m. wardi (e.g., 132 557) now vastly outnumber O.m. moschatus (e.g., 36 221), which remain confined primarily to mainland Canada. Nevertheless, endemic muskoxen (both O.m. wardi and O.m. moschatus) still outnumber re-introduced/translocated muskoxen, e.g., 119 479 to 49 026, respectively (the mixed population of Inglefield Land not included). Given already low genetic variability among endemic sources (Groves 1997; Holm et al. 1999) and the relatively few individuals captured for translocations (often from the same geographic source), future studies may reveal exacerbated low variability in several translocated populations. More information on successful and failed translocations is available in Electronic Supplementary Materials (S1 Muskoxen: Past and present).

Our circumpolar estimate of 170 000 is greater than previous estimates of 134 000–137 000 (IUCN 2008), ca 135 000 (Gunn et al. 2013), and 111 000–135 000 (Kutz et al. 2017), and represents our best approximation given all data ambiguities. The compiled abundance surveys commonly gave estimates that contained all age classes. Thus, we were unable to provide a circumpolar estimate of only reproductive adults, although this is the criterion implemented by IUCN.

We could suggest recent trends for 38 out of our 55 muskox populations/regions based on variation over the past decade (Fig. 2). Of these, 23 appear to be increasing. These represent 36.2% ( $n = 61\ 104$ ) of present global abundance. Similarly, nine populations appear stable and six decreasing, representing 13.1% (n = 22.164) and 15.5% (n = 26.185), respectively, of present global abundance. It is worth noting that two of the declining populations were once the largest endemic populations in the world, i.e., Banks and East Victoria islands in Canada. At the turn of the century, these two combined totaled ca 87 000 muskoxen, but today they are ca 24 000 (see Electronic Supplementary Materials, Excel Table S3). Mortality events caused by infectious agents have been identified in both regions (see Electronic Supplementary Materials S1, Muskoxen: Past and present). The fact that recent trends are unknown for a further 17 populations (35.1%; n = 59 322) makes it difficult to interpret the true impact of these declines relative to the total global population. Regardless, it is clear that population status can change quickly.

#### Abundance

We recognize that natural fluctuations in population size are normal, often unpredictable, and not always synonymous with long-term trends, and thus abundance data and suggested trends are not without their limitations. Regardless, they provide some context where previously little existed. Muskox ranges are remote and cover vast areas, often crossing jurisdictional boundaries. Few are near human settlements or airports, making aerial surveys expensive and logistically difficult. Sample counts using line or strip transects are commonly used to estimate muskox abundance. However, area coverage varies and so does precision. For example, the coefficient of variation (CV) for 17 estimates on Banks Island (Canada) averaged 11% but was 30% for two surveys on the mainland (Queen Maud Gulf coast, Canada). Additionally, detection (sightability) of muskoxen present on a survey line varies. Detection is affected by distance from survey line, group size, terrain features determining viewing distance, weather conditions, and type of background (e.g., variations in the ratio of snow cover to bare ground/boulders/vegetation poking through snow surface), as well as animal movements or lack thereof. Observer ability, fatigue, and airsickness also influence the detection of animals present on a survey line. Poor sightability can underestimate population abundance.

Assessment of trends in muskox abundance over time and across regions is complicated further by variable survey methods and inconsistent survey efforts (extent of area covered) within the same region. The recent change to Nunavut's muskox management units/regions exacerbates



existing obstacles to making trend assessments. Among study areas, different survey methods are often employed. For example, Nelson Island, AK, is a relatively small survey area. Here, by using small aircraft and employing photography with close line spacing, surveys produce results that approximate a total count (Jones 2015). On Banks Island, strip-transect fixed-wing surveys with consistent methods and coverage have been used since the 1980s (Davison et al. 2017). However, due to changes in terrain across the Canadian High Arctic, surveys of muskoxen in Nunavut have employed both helicopterbased distance-sampling methods (Jenkins et al. 2011) and fixed-wing strip-transect methods (Anderson and Kingsley 2017). A complex terrain and financial constraints challenge Greenland surveys. Unsystematic ground counts have been typical, although there have been some fixedwing or helicopter strip counts, and recently, the Sisimiut and Kangerlussuaq populations were assessed using helicopter-based distance sampling. Regardless, with the exception of Zackenberg and Ivittuut, Greenland surveys are infrequent or provide a one-time snapshot for now. While a more consistent approach on a large scale is desirable for surveys of muskoxen, local and regional conditions and topography, together with limitations of funds and staff, mean that the mosaic of survey methods is likely to continue. Recognizing these difficulties, the goal remains a standardization of field methods, the absence of which makes rigorous statistical trend analyses impossible. We must establish and implement protocols for defining what constitutes a muskox population, thus forming the basis for consistent, uniformly defined survey areas. We also require standardized monitoring protocols, among these, how to incorporate the traditional and local knowledge that can supplement infrequent surveys. Once standards for the above gain broader acceptance and implementation, comparing trends across regions can be done with statistical confidence and certainty.

## **Demographics**

Annual recruitment affects future population trend (Schmidt et al. 2015), regardless of present abundance. The ultimate influence of drivers and stressors on muskox populations is how these affect vital rates for calf births, calf survival, and adult survival. These three rates are integral to population trends. Knowledge about muskox demographics is however hard to obtain, as demographic monitoring is not widespread and published data are scarce. The necessary ground-based surveys, ideally incorporating the use of telemetry (collared animals), are logistically difficult and usually expensive. Studies to date involve only small populations, or areas of high density. Additionally, group composition varies depending on season (Schmidt

et al. 2015), which confounds comparison of sex and age structure surveys. The natural mortality rate for adults, although unknown, may be approximated for a specific population if average life expectancy is available.

Monitoring demographics is among the protocols outlined in the Arctic Terrestrial Biodiversity Monitoring Plan (Christensen et al. 2013). We recognize that reliable demographic information is vital for developing relevant management strategies and policy. Consistent, standardized approaches for gathering seasonal demographics are essential for accurately interpreting abundance trends and will enhance our ability to compare population dynamics across regions.

#### Spatial distribution and genetic diversity

Although generally not considered migratory, seasonal distributions of muskoxen can span broad geographic regions (Fig. 1). To take advantage of forage quality and accessibility, groups may move between winter and summer ranges (Tener 1960; Gunn and Fournier 2000), while in other areas habitat heterogeneity allows muskoxen a more sedentary lifestyle (Schmidt et al. 2016). Further, striking shifts in range use have also been observed, with muskoxen in northeastern Alaska having expanded their range into adjacent regions and vacating originally occupied areas (Reynolds 2011). Mixed groups will occasionally leave to colonize an entirely different region (Cuyler pers. comm.), even moving across glacial barriers (Schmidt et al. 2016). The wide dispersion of this species and these relatively unpredictable movements impede survey efforts, especially when coupled with infrequent surveys (Adamczewski in Kutz et al. 2017).

Muskoxen are among a handful of Arctic species that survived major shifts in climate (Raghavan et al. 2014). The archeological record, supported by genetic data (MacPhee et al. 2005), provides evidence that muskoxen have been through several population bottlenecks and extirpation events that are best explained by non-anthropogenic causes, e.g., environmental change (Campos et al. 2010). This has left present day muskoxen challenged by low genetic variability (Hansen et al. 2018) and extremely low diversity in the major histocompatibility complex, potentially impacting their ability to respond to infectious disease (Gordeeva et al. 2009; Cooley et al. 2011; Thulin et al. 2011). A better understanding of muskox genetics would be instrumental in steering future management and conservation efforts.

### Health

Although the need for monitoring disease in muskoxen was recognized almost 80 years ago (Jennov 1941), attention to



muskox diseases is relatively new with only sporadic accounts of infectious diseases and parasites in the early literature (Tener 1965; Mathiesen et al. 1985). Recent documentation has occurred in connection with declining populations where emerging pathogens and shifting disease dynamics have been observed. For example, acute and extensive infectious disease associated summer mortalities in Alaska and Canada coincided with population declines of up to 85% (Kutz et al. 2015; Forde et al. 2016), and outbreaks of Pasteurella spp., Mycoplasma spp., and parapox virus in muskoxen in the Dovrefjell, Norway, have been identified in declining populations (Ytrehus et al. 2008, 2015; Handeland et al. 2014). Changing pathogen distribution and disease dynamics have also been observed with climate-driven range expansion of the lung nematode *Umingmakstrongylus pal*likuukensis in the Northwest Territories and Nunavut (Kutz et al. 2013a, b; Kafle et al. 2017), the emergence of parapox virus, and increasing observations of Brucella-like lesions on Victoria Island, Canada (Tomaselli et al. 2016). We are just starting to recognize the extent and importance of disease in muskox population dynamics. To provide information on the prevalence, significance, and role disease plays in muskox population dynamics, we acknowledge the need to adopt standardized health assessment protocols, systematically document local knowledge on muskox health, and the use of more advanced modeling methodologies. Subsequent development of assessments for general population health would complement surveys for abundance. The Electronic Supplementary Materials (Tables S1, S2) provide an up-todate overview of pathogens and diseases described in muskoxen.

### DRIVERS AND KNOWLEDGE GAPS

The vulnerability and resilience of muskoxen and associated knowledge gaps were discussed extensively at the 2016 muskox health ecology symposium (Kutz et al. 2017). Here, we define a driver as a major change that generates stressors. We regard stressors as typically regional events or conditions that create impacts locally for specific populations. These impacts bring about changes in populations, including demographics, movement and dispersal patterns, health. The CBMP Freshwater group identified climate and human activity as the most influential factors changing the hydrology, pollutions, and biochemistry of regions (Lento et al. 2018), all of which will affect herbivores, including muskoxen.

### **CLIMATE CHANGE**

The consequences of climate change on life in the Arctic are diverse, multifaceted, and largely unknown. We

summarize here stressors and effects with the greatest potential to alter muskox population dynamics.

#### Stressors: Stochastic events and weather extremes

For over half a century, changes in calf productivity and survival have been linked to annual variability in regional weather patterns (Tener 1965; Miller and Russell 1975). Increasing temperatures, especially in fall and winter, increase the likelihood of extreme weather events including deeper than average snow depths (Gunn et al. 1989; Reynolds 1998), ice-crust formation (Forchhammer and Boertmann 1993), and rain-on-snow events (Gunn et al. 1989; Putkonen et al. 2009). All can reduce feed availability and increase the energetic cost of foraging, which may lead to increased mortality and decreased calf recruitment (Parker et al. 1975; Gunn and Adamczewski 2003; Miller and Barry 2009). Analyses of long-term datasets reveal a more complex and less predictable association between winter precipitation, ice-crust formation, and muskox population dynamics (Forchhammer and Boertmann 1993; Schmidt et al. 2015). This reinforces the importance of considering the impact of both temporal and spatial scale on interpretations of individual studies and datasets (Post et al. 2009; Bölter and Müller 2016). Examples include the regional-scale decline in muskox abundance, of more than 90%, after three consecutive winters of record snowfall in the Bathurst Island Complex (Miller 1998), and on a smaller spatial and temporal scale, the Alaskan tidal surge which entombed 55 muskoxen in ice (Adams in Kutz et al. 2017; Berger et al. 2018). The impact of increasing frequency, distribution, severity, and extent of stochastic events on population dynamics remains a serious knowledge gap for this species.

Muskoxen are well adapted to life in cold, dry habitats and there is a tendency to think of cold environments as essential to their survival. However, there is wide thermal variability within their endemic habitat (mean summer maximums of 21°-27 °C to mean winter minimums of - 34 °C: Tener 1965). On the Canadian Arctic mainland, muskoxen are currently extending their range southward (Adamczewski in Kutz et al. 2017), and translocated animals (both captive and wild) have survived in a variety of habitats both warmer and wetter than their traditional range (Lent 1999). There are currently seven muskox populations living in CAFF's designated Sub Arctic Zone, and a further two that live in non-arctic zones (Fig. 1, Table 1). Local conditions, like availability of shade, shallow water for wading, and snow patches, may mitigate the effects of warm ambient temperatures (Cuyler pers. comm.). Regardless, increases in heat and humidity can precipitate serious adverse effects, especially when these co-occur with other stressors (e.g., pathogens, nutrient deficiencies,



disturbance, and predation) or during sensitive periods (i.e., calving, rut) (Ytrehus et al. 2008, 2015). Shifts in temperature and precipitation regimes are predicted for the Arctic, and carry the possibility of influencing muskox reproduction and survival.

# Impacts: Changing vegetation, species associations, and disease

Changing vegetation diversity, abundance, composition, and phenology in the Arctic are all well documented (Sturm et al. 2001; Walker et al. 2006; Bjørkman et al. 2020). Landscape-scale changes in vegetation (e.g., shrubification), affect ecosystems at multiple trophic levels (Myers-Smith et al. 2011; Mod and Luoto 2016) and have generated concerns about trophic mismatch (Kirby and Post 2013). Before we can address the effects of climate change on forage quantity and quality, we need to understand the impact of normal grazing on these matrices under differing animal densities and at multiple scales. Muskox grazing can alter carbon dioxide and methane fluxes (Falk et al. 2015), redistribute nutrients (Murray 1991; Mosbacher et al. 2016), alter plant community composition (Mosbacher et al. 2018), sometimes mitigate shrubification (Post and Pedersen 2008), and enhance graminoid production (Mosbech et al. 2018). In addition to vegetation biomass, an understanding of the complete nutrient value of the vegetation and its correlation with population health is currently lacking. Trace mineral deficiencies in wild ruminants predispose them to a range of subclinical ailments including poor reproductive performance, immunosuppression, and anemia (Blake et al. 1991; Afema et al. 2017), all of which makes them more vulnerable to pathogens, predation, and weather. Monitoring programs need to incorporate a clear, unified criterion for defining and evaluating grazing disturbances on vegetation at multiple temporal and spatial scales. Establishing baseline reference ranges for the complete nutrient value (including an approximate range of possible year-to-year variations) of muskox forages throughout the north is an essential compliment to these data.

Changes in temperature and precipitation are likely to influence the trophic context faced by muskoxen, not just from changes in vegetation, but potentially from mosquitoes and other biting insects. Although the role of insect harassment on caribou ecology is relatively well documented (Raponi et al. 2018), their role in muskox ecology is not. Simultaneously, the northward expansion or changing densities of species, ranging from potential predators to herbivore competitors or species capable of altering ecosystems (e.g., beaver *Castor canadensis*: Tape et al. 2018) is unprecedented in our time and presents unknown, unevaluated risks and/or benefits. Historically, wolves (*Canis lupus*) were considered the main predator in muskox ecosystems (Marquard-Petersen

1998; Gunn and Adamczewski 2003; Mech 2011). Now, documentation of grizzly bear (*Ursus arctos*) predation, originally considered a sporadic occurrence, is increasing in some regions (Gunn and Adamczewski 2003; Arthur and Del Vecchio 2017). Grizzly bears are a more important predator than wolves in northeastern Alaska (Reynolds et al. 2002). Information on muskox predator–prey relationships, especially in multi-prey situations, is necessary to understand and predict population trends.

Changing patterns of infectious and non-infectious disease have been documented across several muskox populations in the last decade. Climate warming is behind some changes, while causes in other instances are less well understood. Through morbidity, reproductive failure, and mortality, pathogens, whether introduced or endemic, are likely to play a role in changing the distribution and dynamics of muskox populations. Furthermore, none of the specified stressors is acting in isolation. Ultimately, environmental and nutritional factors may be enabling infectious agents to cause overt disease, or alternatively subclinical disease, which may predispose individuals to a host of stressors, and through complex interactions determine the cumulative impact on muskox population dynamics.

#### ANTHROPOGENIC CHANGE

A consequence of warming temperatures in the Arctic is the overall increase in human activity, especially in previously inaccessible habitats. Predicting how muskoxen will respond to the greater human presence is difficult.

The impact of increasing industrial pursuits (oil and gas, open pit mines), as well as their associated pollutants (Gamberg and Scheuhammer 1994) or pollutants accumulating from more southern locations (Salisbury et al. 1992), need to be documented and monitored, especially considering the role of muskox in subsistence food economies.

Today's greater access to a previously remote Arctic has also contributed to the increasing appeal of the Arctic as a tourist destination. While expanding tourism provides new economic opportunities to northern residents, it is also associated with serious challenges, including but not limited to, environmental degradation and increasing problems with waste disposal and pollution from greater ship and air traffic (CAFF 2013).

At the local community level, climate change in the Arctic has sometimes made areas less predictably accessible depending on the season (Kutz pers. comm.), while elsewhere opportunities to access remote terrain have expanded with modern modes of transportation, and contributed to a proliferation of summerhouses and year-round use (Cuyler pers. comm.).



Food insecurity in northern communities is a growing concern and a significant public health problem (Ruscio et al. 2015). With decreasing access to subsistence and traditional foods, northern communities are seeking sustainable alternatives. Some are considering or have begun implementing agricultural practices, including livestock production (Caviezel et al. 2017). Livestock creates a new source of competition for muskox food resources, and avenues for the introduction of novel pathogens.

Hunting contributed to the muskox decline of the early 1900s (Lent 1999). Muskox harvesting, whether strictly for subsistence or for broader commercial enterprises, must be carefully monitored and sustainable yields enforced. Today, most, but not all, muskox harvests are regulated. Enforcement, however, is often a difficult task, owing to large uninhabited areas, insufficient resources and people (e.g., six hunting officers for all of Greenland; Cuyler pers. comm.). Levels of hunter compliance are not well known. Recently, global markets for muskox giviut wool, also known as 'Arctic Gold,' have grown rapidly (Jørgensen 2019). The low availability of giviut relative to current demand has driven prices up sharply for raw winter skins and ultimately giviut wool (Jørgensen 2019). For hunters, this has created opportunities for large instant profits. Although illegal in Greenland, killing muskoxen for just their winter skins, and out-of-season harvesting using prohibited methods occurs (Cuyler pers. comm.) Assuming global demand for giviut wool will continue rising, even vigilant monitoring and enforcement may not be enough to ensure continued sustainable use of present muskoxen populations. The new market situation may require regulation of the trade in muskox skins. Simultaneously, reliable harvest data are scarce, making it difficult to document the numbers of muskoxen taken or the economic contribution to northern communities. Further, depending on the type of harvest, it may affect muskox group composition and ultimately population dynamics (Rockwood 2015), yet an assessment of effects on muskox abundance and demographics is difficult without reliable harvest data. We also generally lack effective user-friendly models to determine sustainable harvesting levels and thresholds (Cuyler pers. comm.). The concept of adaptive management (Madsen et al. 2017) might be a suitable platform to help ensure appropriate regulations development, while taking into account all stakeholders. A market economy can drive population changes, either by exerting a negative downward pressure (Berger et al. 2013), or by encouraging northern communities to consider the economic potential, and thus bolster conservation efforts. Developing strategies to facilitate cooperative management between agencies and local communities will foster the latter outcome, e.g., the PISUNA (2014) initiative as implemented in Greenland.



#### **KEY FINDINGS AND NEXT STEPS**

This is the first summary containing current information for all muskoxen populations. Recognizing the limitations inherent in these data, we estimate global abundance of muskoxen at ca 170 000. Climate, diseases, and anthropogenic changes, singly or any interaction thereof, constitute the major foreseeable challenges for muskoxen. Which elements become critical for a specific population will vary and depend on a host of local interacting variables, which may be difficult to predict or mitigate, e.g., stochastic weather events.

There is an acute need to increase the frequency of surveys and standardize the variety of existing monitoring protocols, including consistent definitions and methodology for how survey areas and range limits are determined, especially how populations are defined. We need more data and standardized protocols on demographics and harvest specific to each population. Wherever possible, new monitoring initiatives must include health assessment metrics, local weather events, and increased traditional knowledge contributions.

The most effective path forward is to leverage existing resources. Multidisciplinary approaches will enable the most rapid gains in the shortest period. Using MOXNET membership, collaborative initiatives can be developed regionally and internationally to address the next steps.

Establishing standardized protocols can begin by building on recognized practices such as those developed by the CARMA network for caribou (CircumArctic *Rangifer* Monitoring & Assessment) (Gunn and Russell 2008; Gunn and Nixon 2008; Kutz et al. 2013a). Further development would incorporate new, innovative approaches for monitoring health and disease, include integration of traditional ecological knowledge and community-based monitoring, and expand scope and range with emerging technologies (Kutz et al. 2017). To be effective these protocols must incorporate from inception to implementation, local input through strategies such as co-management programs, hunter participation, and local knowledge (Tomaselli et al. 2018a, b).

While MOXNET is an organization with a primary focus on muskoxen, multidisciplinary input is necessary to incorporate an ecosystem approach, e.g., abiotic monitoring, specifically the intensity and extent of adverse weather events; monitoring changes in vegetation and the impact of grazing at multiple temporal and spatial scales; monitoring the impact of changing species' boundaries on predator/ prey relationships. Only through an interdisciplinary lens can we identify and exploit existing opportunities. For example, the low genetic diversity and widespread translocations/re-introductions of muskoxen around the Arctic create the opportunity of almost unprecedented

investigations into the plasticity of muskox traits (morphological, phenological, behavioral, etc.) relative to a variety of environmental conditions, all while holding evolutionary history as a constant.

Finally, we need to facilitate data sharing with a collaborative focus on the establishment of a circumpolar database, its infrastructure, and management. This will enable the harmonization of existing data sources, feed into the creation of predictive models, and prioritize future research directions.

Acknowledgements We thank Marlene Doyle (Environment and Climate Change Canada) for initiating the MOXNET network, and with Mallory Carpenter laying the beginnings of the muskox database. We thank Jukka Wagnholt from Greenland Institute of Natural Resources, Nuuk, Greenland, for assistance with figures. DANCEA (Danish Cooperation for Environment in the Arctic) and co-funding from authors' Institutions supported the establishment of MOXNET network. All authors are members of the CBMP international muskox knowledge network, MOXNET.

**Open Access** This article is distributed under the terms of the Creative Commons Attribution 4.0 International License (http://creativecommons.org/licenses/by/4.0/), which permits unrestricted use, distribution, and reproduction in any medium, provided you give appropriate credit to the original author(s) and the source, provide a link to the Creative Commons license, and indicate if changes were made.

## REFERENCES

- Afema, J.A., K.B. Beckmen, S.M. Arthur, K.B. Huntington, and J.A. Mazet. 2017. Disease complexity in a declining Alaskan Muskox (*Ovibos moschatus*) population. *Journal of Wildlife Diseases* 53: 311–329
- AMAP. 2017. Snow, water, ice and permafrost in the Arctic (SWIPA) 2017. Arctic Monitoring and Assessment Programme (AMAP), Oslo, Norway. www.amap.no/swipa2017.
- Anderson, M., and M.C.S. Kingsley. 2017. Distribution and abundance of muskoxen (*Ovibos moschatus*) and Peary caribou (*Rangifer tarandus pearyi*) on Graham, Buckingham, and southern Ellesmere islands, March 2015. *Rangifer* 37: 97–114.
- Arthur, S.M., and P.A. Del Vecchio. 2017. Effects of grizzly bear predation on muskoxen in northeastern Alaska. *Ursus* 28: 81–91.
- Berger, J., B. Buuveibaatar, and C. Mishra. 2013. Globalization of the cashmere market and the decline of large mammals in Central Asia. *Conservation Biology* 27: 679–689.
- Berger, J., C. Hartway, A. Gruzdev, and M. Johnson. 2018. Climate degradation and extreme icing events constrain like in coldadapted mammals. *Scientific Reports, Nature* 8: 1156. https://doi. org/10.1038/s41598-018-19416-9.
- Bjørkman, A.D., M.G. Criado, I.H. Myers-Smith, V. Ravolainen, I.S. Jónsdóttir, K.B. Westergaard, J. Lawler, M. Aronsson, B. Bennett, H. Gardfjell, S. Heiðmarsson, L. Stewart, and S. Normand. 2020. Status and trends in Arctic vegetation: evidence from experimental warming and long-term monitoring. *Ambio*. https://doi.org/10.1007/s13280-019-01161-6.

- Blake, J.E., B.D. McLean, and A. Gunn. 1991. Yersiniosis in freeranging muskoxen on Banks Island, Northwest Territories, Canada. *Journal of Wildlife Diseases* 27: 527–533.
- Bölter, M., and F. Müller. 2016. Resilience in polar ecosystems: From drivers to impacts and changes. *Polar Science* 10: 52–59.
- CAFF. 2013. Arctic Biodiversity Assessment. Report for Policy Makers. Conservation of Arctic Flora and Fauna, Akureyri, Iceland.
- Campos, P.F., E. Willerslev, A. Sher, L. Orlando, E. Axelsson, A. Tikhonov, K. Aaris-Sørensen, A.D. Greenwood, et al. 2010. Ancient DNA analyses exclude humans as the driving force behind late Pleistocene musk ox (Ovibos moschatus) population dynamics. Proceedings of the National Academy of Sciences of the United States of America 107: 5675–5680.
- Caviezel, C., M. Hunziker, and N. Kuhn. 2017. Bequest of the Norseman—The potential for agricultural intensification and expansion in Southern Greenland under climate change. *Land*. https://doi.org/10.3390/land6040087.
- CBMP Terrestrial Steering Group. 2015. Arctic Terrestrial Biodiversity Monitoring Plan 2014: Annual report on the implementation of the Circumpolar Biodiversity Monitoring Program's Arctic Terrestrial Biodiversity Monitoring Plan (CBMP-Terrestrial Plan). CAFF Monitoring Report Nr. 16. CAFF International Secretariat, Akureyri, Iceland. ISBN 978-9935-431-43-1.
- Christensen, T., J. Payne, M. Doyle, G. Ibarguchi, J. Taylor, N.M. Schmidt, M. Gill, M. Svoboda, et al. 2013. The Arctic Terrestrial Biodiversity Monitoring Plan. CAFF Monitoring Series Report Nr. 7. CAFF International Secretariat. Akureyri, Iceland. ISBN 978-9935-431-26-4.
- Cooley, D., M. Branigan, B. Elkin, S. Kutz, D. Paetkau, and P. Reynolds. 2011. To mix or not to mix: management implication sof expanding muskox populations. Poster presentation at 13th AUC Yellowknife 2011, NWT, Canada.
- Davison, T., J. Williams, and J. Adamczewski. 2017. Aerial Survey of Peary Caribou (Rangifer tarandus pearyi) and Muskoxen (Ovibos moschatus) on Banks Island, July 2014. Environment and Natural Resources, Government of the Northwest Territories, Inuvik, NT. Manuscript Report No. 270.
- Falk, J.M., N.M. Schmidt, T.R. Christensen, and L. Strøm. 2015. Large herbivore grazing affects the vegetation structure and greenhouse gas balance in a high arctic mire. *Environmental Research Letters* 10: 045001.
- Forchhammer, M., and D. Boertmann. 1993. The muskoxen *Ovibos moschatus* in north and northeast Greenland: Population trends and the influence of abiotic parameters on population dynamics. *Ecography* 16: 299–308.
- Forde, T.L., K. Orsel, R.N. Zadoks, R. Biek, L.G. Adams, S.L. Checkley, T. Davison, J. De Buck, et al. 2016. Bacterial genomics reveal the complex epidemiology of an emerging pathogen in Arctic and Boreal Ungulates. Frontiers in Microbiology. https://doi.org/10.3389/fmicb.2016.01759.
- Gamberg, M., and A.M. Scheuhammer. 1994. Cadmium in caribou and muskoxen from the Canadian Yukon and Northwest territories. *Science of the Total Environment* 143: 221–234.
- Gordeeva, N.V., T.P. Sipko, and A.P. Gruzdev. 2009. Microsatellite DNA variability in the populations of muskoxen *Ovibos moschatus* transplanted into the Russian north. *Russian Journal* of Genetics Genetika 45: 817–825. https://doi.org/10.1134/ s1022795409070096.
- Groves, P. 1997. Intraspecific variation in mitochondrial DNA of muskoxen, based on control-region sequences. *Canadian Jour*nal of Zoology 75: 568–575.
- Gunn, A., and J. Adamczewski. 2003. Muskox (Ovibos moschatus). In Wild mammals of North America Biology, Management and Conservation, ed. G.A. Feldhamer, B.C. Thompson, and J.A.



- Chapman, 1076–1094. Baltimore: Johns Hopkins University Press.
- Gunn, A., J. Eamer, P. Reynolds, T.P. Sipko, and A.R. Gruzdev. 2013. Muskoxen. In: Arctic Report Card 2013. https://www.arctic.noaa.gov/reportcard.
- Gunn, A. and B. Fournier. 2000. Calf survival and seasonal migrations of a mainland muskox population (File Report No 124). Northwest Territories Department of Resources, Wildlife and Economic Development, Yellowknife, Canada.
- Gunn, A., F.L. Miller, and B. McLean. 1989. Evidence for and possible causes of increased mortality of bull muskoxen during severe winters. *Canadian Journal of Zoology* 67: 1106–1111.
- Gunn, A., and W. Nixon (editors). 2008. Rangifer Health and Body Condition Manual. Report to CircumArctic Rangifer Monitoring and Assessment (CARMA) Network. Retrieved 15 February, 2019, from www.caff.is/images/\_Organized/CARMA/Resources/ Field\_Protocols/RangiferHealthBodyConditionManualforwebe 42d.pdf.
- Gunn, A., and D. Russell (editors). 2008. Monitoring Rangifer herds (Population dynamics): Manual. Report to CircumArctic Rangifer Monitoring and Assessment (CARMA) Network. Retrieved 15 February, 2019, from www.caff.is/images/\_Organized/CARMA/ Resources/Field\_Protocols/demographymanual42d.pdf.
- Handeland, K., T. Tengs, B. Kokotovic, T. Vikøren, R.D. Ayling, B. Bergsjø, and T. Bretten. 2014. Mycoplasma ovipneumoniae a primary cause of severe pneumonia epizootics in the Norwegian Muskox (Ovibos moschatus) population. PLoS ONE 9: e106116.
- Hansen, C.C.R., C. Hvilsom, N.M. Schmidt, P. Aastrup, P.J. Van Coeverden de Groot, H.R. Siegismund, and R. Heller. 2018. The muskox lost a substantial part of its genetic diversity on its long road to Greenland. *Current Biology* 28: 1–7.
- Holm, L.E., M.C. Forchhammer, and J.J. Boomsma. 1999. Low genetic variation in muskoxen (*Ovibos moschatus*) from western Greenland using microsatellites. *Molecular Ecology* 8: 675–679.
- Jenkins, D., M. Campbell, G. Hope, J. Goorts, and P. McLoughlin. 2011. Recent trends in abundance of Peary Caribou (Rangifer tarandus pearyi) and muskoxen (Ovibos moschatus) in the Canadian Arctic Archipelago, Nunavut. Department of Environment, Government of Nunavut, Wildlife Report No. 1. Pond Inlet, Nunavut. 184 pp.
- Jennov, J.G. 1941. Redegørelse vedrørende moskuoksebestanden i Nordøstgrønland. Royal Danish Library, Polar Library, Copenhagen, Denmark. 16 pp. (in Danish).
- Jones, P. 2015. Unit 18 muskox. In Muskox management report of survey and inventory activities 1 July 2012–30 June 2014. ed. P. Harper and L.A. McCarthy, Chapter 1, 1–7. Juneau, AK: Alaska Department of Fish and Game, Species Management Report ADF&G/DWC/SMR-2015-2.
- Jørgensen, T.J. 2019. Det arktiske guld. Sermitsiaq AG, 19 January 2019, Nuuk, Greenland. (in Danish) https://sermitsiaq.ag/node/ 210985.
- Kafle, P., J. Sullivan, G.G. Verocai, and S.J. Kutz. 2017. Experimental Life-Cycle of Varestrongylus eleguneniensis (Nematoda: Protostrongylidae) in a Captive Reindeer (Rangifer tarandus tarandus) and a Muskox (Ovibos moschatus moschatus). Journal of Parasitology 103: 584–587.
- Kirby, J., and E. Post. 2013. Capital and income breeding traits differentiate trophic match-mismatch dynamics in large herbivores. *Physiological Transactions of the Royal society B* 368: 20120484. https://doi.org/10.1098/rstb.2012.0484.
- Kutz, S., T. Bollinger, M. Branigan, S. Checkley, T. Davison, M. Dumond, and K. Orsel. 2015. Erysipelothrix rhusiopathiae associated with recent widespread muskox mortalities in the Canadian Arctic. The Canadian Veterinary Journal 56: 560–563.
- Kutz, S.J., S. Checkley, G.G. Verocai, M. Dumond, E.P. Hoberg, R. Peacock, J.P. Wu, K. Orsel, et al. 2013a. Invasion, establishment,

- and range expansion of two parasitic nematodes in the Canadian Arctic. *Global Change Biology* 19: 3254–3262.
- Kutz, S., J. Ducrocq, C. Cuyler, B. Elkin, A. Gunn, L. Kolpashikov, D. Russell, and R.G. White. 2013b. Standardized monitoring of *Rangifer* health during International Polar Year. *Rangifer* 33: 91–114.
- Kutz, S., J. Rowell, J. Adamczewski, A. Gunn, C. Cuyler, O.A. Aleuy, M. Austin, J. Berger, et al. 2017. Muskox Health Ecology Symposium 2016: Gathering to share knowledge on Umingmak in a time of rapid change. Arctic 70: 225–236.
- Lent, P.C. 1999. *Muskoxen and their hunters: A History*, 324. Norman: University of Oklahoma Press.
- Lento, J., J. Culp, W. Goedkoop, K. Christoffersen, E. Fefilova, G. Guðbergsson, P. Liljaniemi, S. Sandøy, et al. 2018. Arctic Freshwater Biodiversity Monitoring Plan: Annual Report 2017 and Work Plan 2018. CAFF Monitoring Report No. 26. CAFF International Secretariat, Akureyri, Iceland, ISBN: 978-9935-431-67-7.
- MacPhee, R.D., A.N. Tikhonov, D. Mol, and A.D. Greenwood. 2005. Late Quaternary loss of genetic diversity in muskox (*Ovibos*). *BMC Evolutionary Biology* 5: 49.
- Madsen, J., J.H. Williams, F.A. Johnson, I.M. Tombre, S. Dereliev, and E. Kuijken. 2017. Implementation of the first adaptive management plan for a European migratory waterbird population: The case of the Svalbard pink-footed goose *Anser brachyrhynchus*. Ambio 46: 275–289.
- Marquard-Petersen, U. 1998. Food habits of artic wolves in Greenland. *Journal of Mammalogy* 79: 236–244.
- Mathiesen, S.D., T. Jørgensen, T. Traavik, and A.S. Blix. 1985. On contagious ecthyma and its treatment in muskoxen. *Acta Veterinaria Scandinavica* 26: 120–126.
- Mech, L.D. 2011. Gray wolf (*Canis lupus*) movements and behaviour around a kill site and implication for GPS collars studies. *Canadian Field-Naturalist* 125: 353–356.
- Miller, F.L. 1998. Status of Peary caribou and muskox populations within the Bathurst Island complex, south-central Queen Elizabeth Islands, Northwest Territories, July 1996. Canadian Wildlife Service Technical Report Series No. 317.
- Miller, F.L., and S.J. Barry. 2009. Long-term control of Peary caribou numbers by unpredictable, exceptionally severe snow or ice conditions in a non-equilibrium grazing system. *Arctic* 62: 175–189.
- Miller, F.L., and R.H. Russell. 1975. Aerial surveys of Peary caribou and muskoxen on Bathurst Island, Northwest Territories, 1973 and 1974. *Progress Notes, Canadian Wildlife Service* 44: 1–8.
- Mod, H.K., and M. Luoto. 2016. Arctic shrubification mediates the impacts of warming climate on changes to tundra vegetation. *Environmental Research Letters* 11: 124028.
- Mosbacher, J.B., D.K. Kristensen, A. Michelsen, M. Stelvig, and N.M. Schmidt. 2016. Quantifying muskox biomass and nitrogen removal and deposition in a High tundra ecosystem. Arctic, Antarctic, and Alpine Research 48: 229–240.
- Mosbacher, J.B., A. Michelsen, M. Stelvig, H. Hjermstad-Sollerud, and N.M. Schmidt. 2018. Muskoxen modify plant abundance, phenology, and nitrogen dynamics in a High Arctic fen. *Ecosystems*. https://doi.org/10.1007/s10021-018-0323-4.
- Mosbech, A., K.L. Johansen, T.A. Davidson, M. Appelt, B. Grønnow, C. Cuyler, P. Lyngs, and J. Flora. 2018. On the crucial importance of a small bird: The ecosystem services of the little auk (*Alle alle*) population in Northwest Greenland in a long-term perspective. *Ambio* 47: 226–243. https://doi.org/10.1007/s13280-018-1035-x.
- Murray, J.L. 1991. Biomass allocation and nutrient pool in major muskoxen-grazed communities in Sverdrup Pass (75°N), Ellesmere Island, N.W.T. MS Thesis. Toronto, Canada: University of Toronto.



- Myers-Smith, I.H., B.C. Forbes, M. Wilmking, M. Hallinger, T. Lantz, D. Blok, K.D. Tape, M. Macias-Fauria, et al. 2011. Shrub expansion in tundra ecosystems: Dynamics, impacts and research priorities. *Environmental Research Letters* 6: 045509. https://doi.org/10.1088/1748-9326/6/4/045509.
- Parker, G.R., D. C. Thomas, E. Broughton, and D. R. Gray. 1975. Crashes of muskox and Peary caribou populations in 1973–74 on the Parry Islands, Arctic Canada. Progress Notes, Canadian Wildlife Service 56:1–10.
- PISUNA. 2014. Lokal dokumentation og forvaltning af de levende ressourcer: Vejledning til brugere. Piniakkanik Sumiiffinni Nalunaarsuineq. Greenland Self-Rule. January. (in Danish/Greenlandic).
- Post, E., M.C. Forchhammer, M.S. Bret-Harte, T.V. Callaghan, T.R. Christensen, B. Elberling, A.D. Fox, O. Gilg, et al. 2009. Ecological dynamics across the Arctic associated with recent climate change. *Science* 325: 1355–1358.
- Post, E., and C. Pedersen. 2008. Opposing plant community responses to warming with and without herbivores. *Proceedings of the National Academy of Sciences* 105: 12353–12358.
- Putkonen, J., T.C. Grenfell, K. Rennert, C. Bitz, P. Jacobson, and D. Russell. 2009. Rain on Snow: Little Understood Killer in the North. Eos, Transactions American Geophysical Union 90: 221–222.
- Raghavan, M., M. DeGiorgio, A. Albrechtsen, I. Moltke, P. Skoglund, T.S. Korneliussen, B. Gronnow, M. Appelt, et al. 2014. The genetic prehistory of the New World Arctic. *Science* 345: 1255832.
- Raponi, M., D.V. Beresford, J.A. Schaefer, I.D. Thompson, P.A. Wiebe, A.R. Rodgers, and J.M. Fryxell. 2018. Biting flies and activity of caribou in the boreal forest. *Journal of Wildlife Management* 82: 833–839.
- Reynolds, P.E. 1998. Dynamics and range expansion of a reestablished muskox population. *Journal of Wildlife Management* 62: 734–744
- Reynolds, P.E. 2011. 2011 pre-calving census of muskoxen in Arctic National Wildlife Refuge 26C and adjacent regions. U.S Fish and Wildlife Refuge, Arctic National Wildlife Refuge report. Fairbanks, Alaska.
- Reynolds, P.E., H.V. Reynolds, and R.T. Shideler. 2002. Predation and multiple kills of muskoxen by grizzly bears. *Ursus* 13: 789.
- Rockwood, L.L. 2015. *Introduction to population ecology*, 2nd ed. New Jersey: Wiley-Blackwell.
- Ruscio, B.A., M. Brubaker, J. Glasser, W. Hueston, and T.W. Hennessy. 2015. One Health—a strategy for resilience in a changing arctic. *International Journal of Circumpolar Health* 74: 27913.
- Salisbury, C.D.C., A.C.E. Fesser, J.D. Macneil, J.R. Patterson, J.Z. Adamczewski, P.F. Flood, and A. Gunn. 1992. Trace metal and pesticide levels in muskoxen from Victoria Island, Northwest Territories, Canada. *International Journal of Environmental Analytical Chemistry* 48: 209–215.
- Schmidt, N.M., S.H. Pedersen, J.B. Mosbacher, and L.H. Hansen. 2015. Long-term patterns of muskox (*Ovibos moschatus*) demographics in High Greenland. *Polar Biology* 38: 1667–1675.
- Schmidt, N.M., F.M. van Beest, J.B. Mosbacher, M. Stelvig, L.H. Hansen, and C. Grøndahl. 2016. Ungulate movement in an extreme seasonal environment: Year-round movement patterns of high-arctic muskoxen. Wildlife Biology 22: 253–267.
- Sturm, M., C. Racine, and K. Tape. 2001. Climate change: Increasing shrub abundance in the Arctic. *Nature* 411: 546–547.
- Tape, K.D., B.M. Jones, C.D. Arp, I. Nitze, and G. Grosse. 2018. Tundra be dammed: Beaver colonization of the Arctic. *Global Change Biology* 24: 4478–4488.
- Tener, J.S. 1960. A study of the muskox (*Ovibos moschatus*) in relation to its environment. PhD Thesis. Vancouver, Canada: Department of Zoology, University of British Columbia.
- Tener, J.S. 1965. Muskoxen: A biological and taxonomic review. Canadian Wildlife Service Monograph Serial Number 2.

- Department of Northern of Affairs and Natural Resources, Ottawa, Canada.
- Thulin, C.G., L. Englund, G. Ericsson, and G. Spong. 2011. The impact of founder events and introductions on genetic variation in the muskox *Ovibos moschatus* in Sweden. *Acta Theriologica* 56: 305–314.
- Tomaselli, M., C. Dalton, P.J. Duignan, S. Kutz, F. van der Meer, P. Kafle, O. Surujballi, C. Turcotte, et al. 2016. Contagious Ecthyma, Rangiferine Brucellosis, and Lungworm infection in a Muskox (Ovibos moschatus) from the Canadian Arctic, 2014. Journal of Wildlife Diseases 52: 719–724.
- Tomaselli, M., C. Gerlach, S. Kutz, S. Checkley, and the community of Iqualuktutiaq. 2018a. Iqaluktutiaq Voices: Local Perspectives about the Importance of Muskoxen, Contemporary and Traditional Use and Practices. *Arctic* 71: 1–14.
- Tomaselli, M., S. Kutz, C. Gerlach, and S. Checkley. 2018b. Local knowledge to enhance wildlife population health surveillance: Conserving muskoxen and caribou in the Canadian Arctic. *Biological Conservation* 217: 337–348.
- van Coeverden de Groot, P.J. 2001. Conservation Genetic Implications of Microsatellite Variation in the Muskox Ovibos moschatus: the Effect of Refugial Isolation and the Arctic Ocean on Genetic Structure. PhD Thesis. Kingston, Ontario, Canada: Queen's University.
- Walker, M.D., C.H. Wahren, R.D. Hollister, G.H. Henry, L.E. Ahlquist, J.M. Alatalo, and H.E. Epstein. 2006. Plant community responses to experimental warming across the tundra biome. Proceedings of the National Academy of Sciences 103: 1342–1346.
- Ytrehus, B., T. Bretten, B. Bergsjø, and K. Isaksen. 2008. Fatal pneumonia epizootic in musk ox (*Ovibos moschatus*) in a period of extraordinary weather conditions. *EcoHealth* 5: 213–223.
- Ytrehus, B., R.K. Davidson, and K. Isaksen. 2015. Single causative factor for severe pneumonia epizootics in muskoxen? *EcoHealth* 12: 395–397.

**Publisher's Note** Springer Nature remains neutral with regard to jurisdictional claims in published maps and institutional affiliations.

# **AUTHOR BIOGRAPHIES**

Christine Cuyler (⋈) is a senior scientist at Pinngortitaleriffik—Greenland Institute of Natural Resources, Nuuk, Greenland. Since 1996, she has been responsible for caribou and muskoxen studies in Greenland, and providing management advice for their sustainable harvest to the Greenland Government. Her research focus has been on abundance, demographics, reproduction, body condition, health, distribution, and habitat use.

Address: Greenland Institute of Natural Resources, PO Box 570, 3900 Nuuk, Greenland.

e-mail: chris.cuyler@natur.glhttp://www.natur.gl

Janice Rowell (⋈) is a Research Faculty in the School of Natural Resources and Extension, and an Affiliate Faculty in the Department of Veterinary Medicine, University of Alaska Fairbanks. Her research interests include behavior and physiology of muskoxen and caribou/reindeer, and the role these species play in circumpolar health and sustainability.

Address: School of Natural Resources and Extension, University of Alaska Fairbanks, Fairbanks, AK 99775, USA.

e-mail: jan.rowell@alaska.edu

**Jan Adamczewski** is a Wildlife Biologist in Yellowknife, Northwest Territories responsible for ungulate research and monitoring.

Address: Wildlife Division, Environment and Natural Resources,



Government of Northwest Territories, PO Box 1320, Yellowknife, NT X1A 21.9, Canada.

e-mail: Jan\_Adamczewski@gov.nt.ca

**Morgan Anderson** is a Wildlife Biologist, Omineca region, British Columbia. Formerly, she was the Government of Nunavut's regional biologist for the High Arctic, studying Peary caribou, muskoxen, and Arctic wolves. Her current work focuses on moose, wolves, caribou, Stone's sheep, and mountain goats. She remains involved with projects investigating High Arctic ungulate-wolf dynamics.

Address: BC Ministry of Forests, Lands, Natural Resources Operations and Rural Development, 2000 South Ospika Blvd, Prince George, BC V2N 4W5, Canada.

e-mail: morgan.anderson@gov.bc.ca

**John Blake** is the Attending Veterinarian and Director of the University of Alaska Fairbanks Animal Resources Center. ARC supports research on captive and free-ranging wildlife. He oversees the UAF research herd of muskoxen and several other Northern species. His research interests include health and welfare of animals with particular focus on nutritional disease and reproductive performance of muskoxen and *Rangifer*.

Address: Animal Resources Center, University of Alaska Fairbanks, PO Box 756980, Fairbanks, AK 99775, USA.

e-mail: jeblake@alaska.edu

**Tord Bretten** is a Senior Advisor at the Norwegian Environment Agency involved in the management of the wildlife populations in Norway.

Address: Norwegian Environment Agency, PO Box 5672 Torgarden, 7485 Trondheim, Norway.

e-mail: tord.bretten@miljodir.no

**Vincent Brodeur** is a Wildlife Biologist with the Government of Quebec. His research and monitoring activities focus on caribou and muskoxen in northern Quebec.

Address: Department of Wildlife Management of Northern Québec, Ministry of Forests, Wildlife and Parks of Québec, 951 Hamel Boulevard, Chibougamau, OC G8P 2Z3, Canada.

e-mail: Vincent.Brodeur@mffp.gouv.qc.ca

Mitch Campbell is a Wildlife Biologist, Kivalliq region, Government of Nunavut.

Address: Department of Environment, Government of Nunavut, PO Box 120, Arviat, NT X0C 0E0, Canada.

e-mail: mcampbell@gov.nu.ca

**Sylvia L. Checkley** is an Epidemiologist with the Department of Ecosystem and Public Health. She works on projects at the interface between humans, animals, and their environment.

Address: Department of Ecosystem and Public Health, Faculty of Veterinary Medicine, University of Calgary, 3280 Hospital Drive NW, Calgary, AB T2N 4Z6, Canada.

e-mail: slchekl@ucalgary.ca

**H. Dean Cluff** is a Wildlife Biologist, North Slave Region, Environment and Natural Resources, Government of the Northwest Territories, Yellowknife, NT Canada. His research and monitoring activities vary and include large carnivores, caribou, moose, and muskoxen in Canada's north.

Address: Environment and Natural Resources, Government of the Northwest Territories, PO Box 2668, 3803 Bretzlaff Drive, Yellowknife, NT X1A 2P9, Canada.

e-mail: Dean\_Cluff@gov.nt.ca

**Steeve D. Côté** is a Full Professor at the University of Laval, Quebec, Canada. His research activities include population ecology, conservation biology and behavioral ecology. His projects investigate what the effects are on reproductive success, habitat selection, and population dynamics, given individual differences at the behavioral and genetic levels, in interaction with environmental factors. Focus is on producing knowledge useful for the conservation and management of large mammals.

Address: Département de biologie & Centre for Northern Studies, Université Laval, 1045 avenue de la Médecine, Québec G1V 0A6, Canada

e-mail: Steeve.Cote@bio.ulaval.ca

**Tracy Davison** is the Regional Biologist for the Government of the Northwest Territories, Department of Environment and Natural Resources in the Inuvik region, which stretches from the arctic islands to the Boreal forest and includes two indigenous land claim regions (Inuvialuit Settlement Region and the Gwich'in Settlement Area). Her monitoring and research on muskoxen and caribou (Barren-ground and Peary) provides information to the co-management boards for management decisions. She also monitors moose and Dall's sheep. *Address:* Department of Environment and Natural Resources, Wildlife Management, Inuvik Region, PO Box 2749, Inuvik, NT X0E 0TO, Canada.

e-mail: Tracy\_Davison@gov.nt.ca

**Mathieu Dumond** is a Wildlife/Nature Photographer and an Entrepreneur. Previously, he was a Wildlife Biologist for the Government of Nunavut, Canada, and worked on assessments of caribou and muskox populations.

Address: Umingmak Productions Inc., Kugluktuk, NU X0B 0A2, Canada

e-mail: umingmakproductions@gmail.com

**Barrie Ford** is a large mammal Wildlife Biologist and the Deputy Director of the Nunavik Research Centre, operated by the Resource Development Department of Makivik Corporation in Kuujjuaq, Nunavik, Quebec, Canada. His research interests are incorporation of traditional ecological knowledge and community engagement.

Address: Nunavik Research Centre, Makivik Corporation, PO Box 179, Kuujjuaq, QC J0M 1C0, Canada.

e-mail: b\_ford@makivik.org

Alexander Gruzdev is a Senior Scientist and the Director of the Wrangel Island State Nature Reserve. He specializes in muskoxen, moose, and caribou/reindeer biology. His research focus is on the muskox and caribou populations of Wrangel Island, specifically their population biology and genetics. He is also active in the Russian muskox translocations and captive breeding programs, and in the creation of elk populations on Kamchatka.

Address: Wrangel Island State Reserve, Pevek, Russia 689400. e-mail: gruzdevar@mail.ru

**Anne Gunn** is a Wildlife Biologist formally with the Government of the Northwest Territories, Canada. Her research was caribou and muskox ecology and management and more recently, their conservation in a rapidly changing world.

Address: 368 Roland Road, Salt Spring Island V8K 1V1, BC, Canada. e-mail: gunnan@telus.net

Patrick Jones is a Wildlife Biologist with the Alaska Department of Fish & Game, and has been active in the assessment and presentation of muskoxen populations in Alaska.

Address: Division of Wildlife Conservation, Alaska Department of Fish and Game, PO Box 1467, Bethel, AK 99559, USA.

e-mail: patrick.jones@alaska.gov



Susan Kutz is a Professor at the University of Calgary, Faculty of Veterinary Medicine, Calgary, Alberta. She also holds positions as an Adjunct Professor, Department of Biological Sciences, Faculty of Science, University of Calgary, as a Research Associate, Arctic Institute of North America, University of Calgary, and as a Research Associate, Canadian Circumpolar Institute, University of Calgary. Her areas of expertise include wildlife parasitology, disease ecology, ecosystem health, arctic ecology, climate change, and community-based disease surveillance.

Address: Department of Ecosystem and Public Health, Faculty of Veterinary Medicine, University of Calgary, 3280 Hospital Drive NW, Calgary, AB T2N 4Z6, Canada.

e-mail: skutz@ucalgary.ca

**Lisa-Marie Leclerc** is a Wildlife Biologist for the Government of Nunavut, Canada. She is responsible for assessments of caribou and muskox populations.

Address: Department of Environment, Government of Nunavut, PO Box 377, Kugluktuk, NU X0B 0A2, Canada.

e-mail: lleclerc@gov.nu.ca

**Conor Mallory** is a Wildlife Biologist in Iglulik, High Arctic region, Government of Nunavut. He is responsible for ungulate populations. *Address:* Department of Environment, Government of Nunavut, PO Box 209, Iglulik, NU X0A 0L0, Canada.

e-mail: cmallory@gov.nu.ca

**Fabien Mavrot** is a Postdoctoral Fellow at the Department of Ecosystem and Public Health, University of Calgary, Alberta, Canada. His project focuses on muskox health in the Canadian Arctic, using a combination of participatory approaches, hunter-based sampling and epidemiology. He is investigating possible epidemiological processes of new or expanding pathogens that may drive changes in muskox abundance.

Address: Department of Ecosystem and Public Health, Faculty of Veterinary Medicine, University of Calgary, 3280 Hospital Drive NW, Calgary, AB T2N 4Z6, Canada.

e-mail: fabien.mavrot@ucalgary.ca

Jesper Bruun Mosbacher is a Postdoctoral Fellow at the Department of Ecosystem and Public Health, Faculty of Veterinary Medicine, University of Calgary, Alberta, Canada. His research has focused on muskox ecology and population demographics in the high Arctic, and he has participated in the extensive ecosystem monitoring at Zackenberg (ZERO), NE Greenland. He is currently investigating the health and drivers of population trends of muskoxen in the Canadian Arctic.

Address: Department of Ecosystem and Public Health, Faculty of Veterinary Medicine, University of Calgary, 3280 Hospital Drive NW, Calgary, AB T2N 4Z6, Canada.

e-mail: jesper.mosbacher@ucalgary.ca

**Innokentiy Mikhailovich Okhlopkov** is the Director of the Institute of Biological Problems of Cryolithozone. His research includes the genetic structure and differentiation of regional populations of ungulates.

Address: Institute of Biological Problems of Cryolithozone of the Siberian Branch of Russian Academy of Science (IBPC SB RAS), 41 Lenina Ave., Yakutsk, Russia 677980.

e-mail: imo-ibpc@yandex.ru

**Patricia Reynolds** is a Wildlife Biologist formally with the Government of Alaska, Department of Fish & Game. Her research includes muskox ecology, assessment, and management.

Address: PO Box 80843, Fairbanks, AK 99775, USA.

e-mail: patricia@reynoldsalaska.com

**Niels Martin Schmidt** is a Senior Scientist and a Scientific Leader of Zackenberg Research Station, and a Manager of the BioBasis Program in Zackenberg and Nuuk. His research mainly focuses on biotic interactions in a rapidly changing Arctic.

*Address:* Arctic Research Centre, Department of Bioscience, Aarhus University, Frederiksborgvej 399, 4000 Roskilde, Denmark.

e-mail: nms@bios.au.dk

**Taras Sipko** is a Senior Scientist and a Scientific Leader of the muskox and European bison recovery program in Russia. His research focuses on biotic interactions under rapid change in North Eurasian ungulate populations, including demographics, phylogeny, and genetic processes following bottlenecks. Species investigated are muskoxen, European and wood bison, moose, reindeer/caribou, red deer, and mountain ungulates. He is currently developing the conservation strategy and management for Northern Eurasian reindeer. Other projects include translocations and breeding programs, as well as conservation of rare species.

Address: Severtsov Institute of Ecology and Evolution, Russian Academy of Sciences, PO Box 11, Moscow, Russia 119071. e-mail: sipkotp@mail.ru

**Mike Suitor** is a Wildlife Biologist with the Government of Yukon Territory Canada. Primary responsibilities are migratory caribou and muskoxen.

Address: Inuvialuit and Migratory Caribou, Fish and Wildlife, Environment Yukon, PO Box 600, Dawson City, YT Y0B 1G0, Canada

e-mail: Mike.Suitor@gov.yk.ca

Matilde Tomaselli is an expert in wildlife diseases and community-based participatory health surveillance of free-ranging muskoxen. She is currently a Scientist at Polar Knowledge Canada based at the Canadian High Arctic Research Station (CHARS) in Cambridge Bay, Nunavut. Her primary focus is improving health surveillance of marine and terrestrial wildlife populations by combining local, indigenous, and scientific knowledge.

Address: Polar Knowledge Canada, Canadian High Arctic Research Station, 1 Uvajuq Road, PO Box 2150, Cambridge Bay, NU X0B 0C0, Canada.

 $e\hbox{-mail: }matilde.toma selli@ucalgary.ca$ 

**Bjørnar Ytrehus** is a Senior Scientist, a Veterinarian, and an Animal Welfare Officer at the Norwegian Institute for Nature Research (NINA). He is a Wildlife Pathologist focusing on the interplay between environment and disease in animals, which includes studies of the Dovrefiell muskox population in Norway.

Address: Norwegian Institute for Nature Research (NINA), PO Box 5685 Torgarden, 7485 Trondheim, Norway.

e-mail: bjornar.ytrehus@nina.no

